THE EUROPEAN PHYSICAL JOURNAL C

© Società Italiana di Fisica Springer-Verlag 2000

Search for supersymmetry with R-parity violating $LL\bar{E}$ couplings at $\sqrt{s}=183~\mathrm{GeV}$

The DELPHI Collaboration

P.Abreu²¹, W.Adam⁵⁰, T.Adye³⁶, P.Adzic¹¹, I.Ajinenko⁴², Z.Albrecht¹⁷, T.Alderweireld², G.D.Alekseev¹⁶, R.Alemany⁴⁹, T.Allmendinger¹⁷, P.P.Allport²², S.Almehed²⁴, U.Amaldi⁹, N.Amapane⁴⁵, S.Amato⁴⁷, E.G.Anassontzis³, P.Andersson⁴⁴, A.Andreazza⁹, S.Andringa²¹, P.Antilogus²⁵, W-D.Apel¹⁷, Y.Arnoud⁹, B.Åsman⁴⁴, J-E.Augustini²⁵, A.Augustinus⁹, P.Baillon⁹, P.Bambade¹⁹, F.Barao²¹, G.Barbiellini⁴⁶, R.Barbier²⁵, D.Y.Bardin¹⁶, G.Barker¹⁷, A.Baroncelli³⁸, M.Battaglia¹⁵, M.Baubillier²³, K-H.Becks⁵², M.Begalli⁶, A.Behrmann⁵², P.Beilliere⁸, Yu.Belokopytov^{9,53}, N.C.Benekos³¹, A.C.Benvenuti⁵, C.Berat¹⁴, M.Berggren²⁵, D.Bertini²⁵, D.Bertrand², M.Besancon³⁹, M.Bigi⁴⁵, M.S.Bilenky¹⁶, M-A.Bizouard¹⁹, D.Bloch¹⁰, H.M.Blom³⁰, M.Bonesini²⁷, W.Bonivento²⁷, M.Boonekamp³⁹, P.S.L.Booth²², A.W.Borgland⁴, G.Borisov¹⁹, C.Bosio⁴¹, O.Botner⁴⁸, E.Boudinov³⁰, B.Bouquet¹⁹, C.Bourdarios¹⁹, T.J.V.Bowcock²², I.Boyko¹⁶, I.Bozovic¹¹, M.Bozzol¹³, P.Branchini³⁸, T.Brenke⁵², R.A.Brenner⁴⁸, P.Bruckman¹⁸, L.M.Brunet⁸, L.Bugge³², T.Buran³², T.Buran³², T.Buran³², R.Buschbeck⁵⁰, P.Buschmann⁵², S.Cabrera⁴⁹ N.Boonekamp¹, P.S.L.Booth¹, A.W.Borgamd, G.Borisov², C.Bosnov³, C.Bourdarios¹⁰, T.J.V.Bowcock²², I.Boykol⁶, I.Bozovic¹¹, M.Bozzol¹³, P.Branchini³⁸, T.Brenke⁵², R.A.Brenner⁴⁸, P.Bruckman¹⁸, J.-M.Brunet⁸, L.Bugge³², T.Buran³², T.Burgsmueller⁵², B.Buschbeck⁵⁰, P.Buschmann⁵², S.Cabrera⁴⁹, M.Caccia²⁷, M.Calvi²⁷, T.Camporesi⁹, V.Canale³⁷, F.Carena⁹, L.Carroll²², C.Casol¹³, M.V.Castillo Gimenez⁴⁹, A.Cattai⁹, F.R.Cavallo⁵, V.Chabaud⁹, Ph.Charpentier⁹, L.Chaussard²⁵, P.Checchia³⁵, G.A.Chelkov¹⁶, R.Chierici⁴⁵, P.Chliapnikov⁴², P.Chochula⁷, V.Chorowicz²⁵, J.Chudoba²⁹, K.Cieslik¹⁸, P.Collins⁹, R.Contri¹³, E.Cortina⁴⁹, G.Cosme¹⁹, F.Cossutti⁹, J-H.Cowell²², H.B.Crawley¹, D.Crennell³⁶, S.Crepel¹⁴, G.Crosetti¹³, J.Cuevas Maestro³³, S.Czellar¹⁵, M.Davenport⁹, W.Da Silva²³, A.Deghorain², G.Della Ricca⁴⁶, P.Delpierre²⁶, N.Demaria⁹, A.De Angelis⁹, W.De Boer¹⁷, C.De Clercq², B.De Lotto⁴⁶, A.De Min³⁵, L.De Paula⁴⁷, H.Dijkstra⁹, L.Di Ciaccio^{37,9}, J.Dolbeau⁸, K.Doroba⁵¹, M.Dracos¹⁰, J.Drees⁵², M.Dris³¹, A.Duperrin²⁵, J-D.Durand⁹, G.Eigen⁴, T.Ekelof⁴⁸, G.Ekspong⁴⁴, M.Ellert⁴⁸, M.Elsing⁹, J-P.Engel¹⁰, B.Erzen⁴³, M.Espirito Santo²¹, E.Falk²⁴, G.Fanourakis¹¹, D.Fassouliotis¹¹, J.Fayot²³, M.Feindt¹⁷, P.Ferrari²⁷, A.Ferrer⁴⁹, E.Ferrer-Ribas¹⁹, F.Ferro¹³, S.Fichet²³, A.Firestone¹, U.Flagmeyer⁵², H.Foeth⁹, E.Fokitis³¹, F.Fontanelli¹³, B.Franek³⁶, A.G.Frodesen⁴, R.Fruhwirth⁵⁰, F.Fulda-Quenzer¹⁹, J.Fuster⁴⁹, A.Galloni²², D.Gamba⁴⁵, S.Gamblin¹⁹, M.Gandelman⁴⁷, C.Garcia⁴⁹, C.Gaspar⁹, M.Gaspar⁴⁷, U.Gasparini³⁵, Ph.Gavillet⁹, E.N.Gazis³¹, D.Gele¹⁰, L.Gerdyukov⁴², N.Ghodbane²⁵, I.Gil⁴⁹, F.Glege⁵², R.Gokieli^{9,51}, B.Golob⁴³, G.Gomez-Ceballos⁴⁰, P.Goncalves²¹, I.Gonzalez Caballero⁴⁰, G.Gopal³⁶, L.Gorn^{1,54}, M.Gorski⁵¹, M.Gunther⁴⁸, J.Gusa⁵⁶, A.Hallgren⁴⁸, K.Hamacher⁵², J.Hansen³², F.J.Harris³⁴, V R.Jacobsson²⁷, P.Jalocha², R.Janik³, Ch.Jariskog²⁴, G.Jariskog²⁵, P.Jarry³⁰, B.Jean-Marie³², E.K.Johansson²⁴, P.Jonsson²⁵, C.Joram⁹, P.Juillot¹⁰, F.Kapusta²³, K.Karafasoulis¹¹, S.Katsanevas²⁵, E.C.Katsoufis³¹, R.Keranen¹⁷, B.P.Kersevan⁴³, B.A.Khomenko¹⁶, N.N.Khovanski¹⁶, A.Kiiskinen¹⁵, B.King²², A.Kinvig²², N.J.Kjaer³⁰, O.Klapp⁵², H.Klein⁹, P.Kluit³⁰, P.Kokkinias¹¹, M.Koratzinos⁹, V.Kostioukhine⁴², C.Kourkoumelis³, O.Kouznetsov³⁹, M.Krammer⁵⁰, E.Kriznic⁴³, P.Krstic¹¹, Z.Krumstein¹⁶, P.Kubinec⁷, J.Kurowska⁵¹, K.Kurvinen¹⁵, J.W.Lamsa¹, D.W.Lane¹, P.Langefeld⁵², V.Lapin⁴², J-P.Laugier³⁹, R.Lauhakangas¹⁵, G.Leder⁵⁰, F.Ledroit¹⁴, V.Lefebure², L.Leinonen⁴⁴, A.Leisos¹¹, R.Leitner²⁹, G.Lenzen⁵², V.Lepeltier¹⁹, T.Lesiak¹⁸, M.Lethuillier³⁹, J.Libby³⁴, D.Liko⁹, A.Lipniacka⁴⁴, I.Lippi³⁵, B.Loerstad²⁴, J.G.Loken³⁴, J.H.Lopes⁴⁷, J.M.Lopez⁴⁰, R.Lopez-Fernandez¹⁴, D.Loukas¹¹, P.Lutz³⁹, L.Lyons³⁴, J.R.Mahon⁶, A.Maio²¹, A.Malek⁵², T.G.M.Malmgren⁴⁴, S.Maltezos³¹, V.Malychev¹⁶, F.Mandl⁵⁰, J.Marco⁴⁰, R.Marco⁴⁰, B.Marechal⁴⁷, M.Margoni³⁵, J-C.Marin⁹, C.Mariotti⁹, A.Markou¹¹, C.Martinez-Rivero¹⁹, F.Martinez-Vidal⁴⁹, S.Marti i Garcia⁹, J.Masik¹², N.Mastroyiannopoulos¹¹, F.Matorras⁴⁰, C.Matteuzzi²⁷, G.Matthiae³⁷, F.Mazzucato³⁵, M.Mazzucato³⁵, M.Mc Cubbin²², R.Mc Kay¹, R.Mc Nulty²², G.Mc Pherson²², C.Meroni²⁷, W.T.Meyer¹, A.Miagkov⁴², E.Migliore⁴⁵, L.Mirabito²⁵, W.A.Mitaroff⁵⁰, U.Mjoernmark²⁴, T.Moa⁴⁴, M.Moch¹⁷, R.Moeller²⁸, K.Moenig⁹, M.R.Monge¹³, X.Moreau²³, P.Morettini¹³, G.Morton³⁴, U.Mueller⁵², K.Muenich⁵², M.Mulders³⁰, C.Mulet-Marquis¹⁴, R.Muresan²⁴, W.J.Murray³⁶, B.Muryn^{14,18}, G.Myatt³⁴, T.Myelebust³², F.Naraghi¹⁴, M.Nassiakou¹¹, F.L.Navarria⁵, S.Navas⁴⁹, K.Nawrocki⁵¹, P.Negri²⁷, S.Nemeck¹², N.Neufeld⁹, N.Neumeister⁵⁰, R.Nicolaidou³⁹, B.S.Nielsen²⁸, M.Nikolenko^{10,16}, V.Nomok P.Jonsson²⁵, C.Joram⁹, P.Juillot¹⁰, F.Kapusta²³, K.Karafasoulis¹¹, S.Katsanevas²⁵, E.C.Katsoufis³¹, R.Keranen¹⁷

A.Perrotta⁵, C.Petridou⁴⁶, A.Petrolini¹³, H.T.Phillips³⁶, F.Pierre³⁹, M.Pimenta²¹, E.Piotto²⁷, T.Podobnik⁴³, M.E.Pol⁶, G.Polok¹⁸, P.Poropat⁴⁶, V.Pozdniakov¹⁶, P.Privitera³⁷, N.Pukhaeva¹⁶, A.Pullia²⁷, D.Radojicic³⁴, S.Ragazzi²⁷, H.Rahmani³¹, P.N.Ratoff²⁰, A.L.Read³², P.Rebecchi⁹, N.G.Redaelli²⁷, M.Regler⁵⁰, D.Reid³⁰, R.Reinhardt⁵², P.B.Renton³⁴, L.K.Resvanis³, F.Richard¹⁹, J.Ridky¹², G.Rinaudo⁴⁵, O.Rohne³², A.Romero⁴⁵, P.Ronchese³⁵, E.I.Rosenberg¹, P.Rosinsky⁷, P.Roudeau¹⁹, T.Rovelli⁵, Ch.Royon³⁹, V.Ruhlmann-Kleider³⁹, A.Ruiz⁴⁰, H.Saarikko¹⁵, Y.Sacquin³⁹, A.Sadovsky¹⁶, G.Sajot¹⁴, J.Salt⁴⁹, D.Sampsonidis¹¹, M.Sannino¹³, H.Schneider¹⁷, Ph.Schwemling²³, B.Schwering⁵², U.Schwickerath¹⁷, M.A.E.Schyns⁵², F.Scuri⁴⁶, P.Seager²⁰, Y.Sedykh¹⁶, A.M.Segar³⁴, R.Sekulin³⁶, R.C.Shellard⁶, A.Sheridan²², M.Siebel⁵², L.Simard³⁹, F.Simonetto³⁵, A.N.Sisakian¹⁶, G.Smadja²⁵, N.Smirnov⁴², O.Smirnova²⁴, G.R.Smith³⁶, O.Solovianov⁴², A.Sopczak¹⁷, R.Sosnowski⁵¹, T.Spassov²¹, E.Spiriti³⁸, P.Sponholz⁵², S.Squarcia¹³, C.Stanescu³⁸, S.Stanic⁴³, K.Stevenson³⁴, A.Stocchi¹⁹, J.Strauss⁵⁰, R.Strub¹⁰, B.Stugu⁴, M.Szczekowski⁵¹, M.Szeptycka⁵¹, T.Tabarelli²⁷, F.Tegenfeldt⁴⁸, F.Terranova²⁷, J.Thomas³⁴, J.Timmermans³⁰, N.Tinti⁵, L.G.Tkatchev¹⁶, S.Todorova¹⁰, A.Tomaradze², B.Tome²¹, A.Tonazzo⁹, L.Tortora³⁸, G.Transtromer²⁴, D.Treille⁹, G.Tristram⁸, M.Trochimczuk⁵¹, C.Troncon²⁷, A.Tsirou⁹, M-L.Turluer³⁹, I.A.Tyapkin¹⁶, S.Tzamarias¹¹, O.Ullaland⁹, V.Uvarov⁴², G.Valenti⁵, E.Vallazza⁴⁶, G.W.Van Apeldoorn³⁰, P.Van Dam³⁰, J.Van Eldik³⁰, A.Van Lysebetter², N.Van Remortel², I.Van Vulpen³⁰, N.Vassilopoulos³⁴, G.Vegni²⁷, L.Ventura³⁵, W.Venus^{36,9}, F.Verbeure², M.Verlato³⁵, L.S.Vertogradov¹⁶, V.Verzi³⁷, D.Vilanova³⁹, L.Vitale⁴⁶, E.Vlasov⁴², A.S.Vodopyanov¹⁶, C.Vollmer¹⁷, G.Voulgaris³, V.Vrba¹², H.Wahlen⁵², C.Wa

- Department of Physics and Astronomy, Iowa State University, Ames IA 50011-3160, USA
- ² Physics Department, University Instelling Antwerpen, Universiteitsplein 1, 2610 Wilrijk, Belgium and IIHE, ULB-VUB, Pleinlaan 2, 1050 Brussels, Belgium and Faculté des Sciences, University de l'Etat Mons, Av. Maistriau 19, 7000 Mons, Belgium
- ³ Physics Laboratory, University of Athens, Solonos Str. 104, 10680 Athens, Greece
- ⁴ Department of Physics, University of Bergen, Allégaten 55, 5007 Bergen, Norway
- Dipartimento di Fisica, Università di Bologna and INFN, Via Irnerio 46, 40126 Bologna, Italy
- ⁶ Centro Brasileiro de Pesquisas Físicas, rua Xavier Sigaud 150, 22290 Rio de Janeiro, Brazil and Depto. de Física, Pont. University Católica, C.P. 38071 22453 Rio de Janeiro, Brazil and Inst. de Física, University Estaduel de Rio de Janeiro, rue São Evanciase Version 524. Rio
- and Inst. de Física, University Estadual do Rio de Janeiro, rua São Francisco Xavier 524, Rio de Janeiro, Brazil
- Comenius University, Faculty of Mathematics and Physics, Mlynska Dolina, 84215 Bratislava, Slovakia
- 8 Collège de France, Lab. de Physique Corpusculaire, IN2P3-CNRS, 75231 Paris Cedex 05, France
- ⁹ CERN, 1211 Geneva 23, Switzerland
- ¹⁰ Institut de Recherches Subatomiques, IN2P3 CNRS/ULP BP20, 67037 Strasbourg Cedex, France
- ¹¹ Institute of Nuclear Physics, N.C.S.R. Demokritos, P.O. Box 60228, 15310 Athens, Greece
- ¹² FZU, Inst. of Phys. of the C.A.S. High Energy Physics Division, Na Slovance 2, 180 40, Praha 8, Czech Republic
- $^{13}\,$ Dipartimento di Fisica, Università di Genova and INFN, Via Dodecaneso 33, 16146 Genova, Italy
- ¹⁴ Institut des Sciences Nucléaires, IN2P3-CNRS, Université de Grenoble 1, 38026 Grenoble Cedex, France
- Helsinki Institute of Physics, HIP, P.O. Box 9, 00014 Helsinki, Finland
- ¹⁶ Joint Institute for Nuclear Research, Dubna, Head Post Office, P.O. Box 79, 101 000 Moscow, Russian Federation
- ¹⁷ Institut für Experimentelle Kernphysik, Universität Karlsruhe, Postfach 6980, 76128 Karlsruhe, Germany
- ¹⁸ Institute of Nuclear Physics and University of Mining and Metalurgy, Ul. Kawiory 26a, 30055 Krakow, Poland
- ¹⁹ Université de Paris-Sud, Lab. de l'Accélérateur Linéaire, IN2P3-CNRS, Bât. 200, 91405 Orsay Cedex, France
- $^{20}\,$ School of Physics and Chemistry, University of Lancaster, Lancaster LA1 4YB, UK
- ²¹ LIP, IST, FCUL Av. Elias Garcia, 14-1°, 1000 Lisboa Codex, Portugal
- ²² Department of Physics, University of Liverpool, P.O. Box 147, Liverpool L69 3BX, UK
- ²³ LPNHE, IN2P3-CNRS, University Paris VI et VII, Tour 33 (RdC), 4 place Jussieu, 75252 Paris Cedex 05, France
- ²⁴ Department of Physics, University of Lund, Sölvegatan 14, 223 63 Lund, Sweden
- ²⁵ Université Claude Bernard de Lyon, IPNL, IN2P3-CNRS, 69622 Villeurbanne Cedex, France
- ²⁶ University d'Aix Marseille II CPP, IN2P3-CNRS, 13288 Marseille Cedex 09, France
- ²⁷ Dipartimento di Fisica, Università di Milano and INFN, Via Celoria 16, 20133 Milan, Italy
- ²⁸ Niels Bohr Institute, Blegdamsvej 17, 2100 Copenhagen Ø, Denmark
- ²⁹ NC, Nuclear Centre of MFF, Charles University, Areal MFF, V Holesovickach 2, 180 00, Praha 8, Czech Republic
- ³⁰ NIKHEF, Postbus 41882, 1009 DB Amsterdam, The Netherlands
- ³¹ National Technical University, Physics Department, Zografou Campus, 15773 Athens, Greece
- ³² Physics Department, University of Oslo, Blindern, 1000 Oslo 3, Norway
- ³³ Dpto. Fisica, University Oviedo, Avda. Calvo Sotelo s/n, 33007 Oviedo, Spain
- ³⁴ Department of Physics, University of Oxford, Keble Road, Oxford OX1 3RH, UK
- ³⁵ Dipartimento di Fisica, Università di Padova and INFN, Via Marzolo 8, 35131 Padua, Italy
- ³⁶ Rutherford Appleton Laboratory, Chilton, Didcot OX11 OQX, UK
- $^{37}\,$ Dipartimento di Fisica, Università di Roma II and INFN, Tor Vergata, 00173 Rome, Italy
- ³⁸ Dipartimento di Fisica, Università di Roma III and INFN, Via della Vasca Navale 84, 00146 Rome, Italy

- $^{39}\,$ DAPNIA/Service de Physique des Particules, CEA-Saclay, 91191 Gif-sur-Yvette Cedex, France
- ⁴⁰ Instituto de Fisica de Cantabria (CSIC-UC), Avda. los Castros s/n, 39006 Santander, Spain
- ⁴¹ Dipartimento di Fisica, Università degli Studi di Roma La Sapienza, Piazzale Aldo Moro 2, 00185 Rome, Italy
- ⁴² Inst. for High Energy Physics, Serpukov P.O. Box 35, Protvino, (Moscow Region), Russian Federation
- ⁴³ J. Stefan Institute, Jamova 39, 1000 Ljubljana, Slovenia and Laboratory for Astroparticle Physics, Nova Gorica Polytechnic, Kostanjeviska 16a, 5000 Nova Gorica, Slovenia, and Department of Physics, University of Ljubljana, 1000 Ljubljana, Slovenia
- ⁴⁴ Fysikum, Stockholm University, Box 6730, 113 85 Stockholm, Sweden
- ⁴⁵ Dipartimento di Fisica Sperimentale, Università di Torino and INFN, Via P. Giuria 1, 10125 Turin, Italy
- ⁴⁶ Dipartimento di Fisica, Università di Trieste and INFN, Via A. Valerio 2, 34127 Trieste, Italy and Istituto di Fisica, Università di Udine, 33100 Udine, Italy
- ⁴⁷ University Federal do Rio de Janeiro, C.P. 68528 Cidade University, Ilha do Fundão 21945-970 Rio de Janeiro, Brazil
- ⁴⁸ Department of Radiation Sciences, University of Uppsala, P.O. Box 535, 751 21 Uppsala, Sweden
- ⁴⁹ IFIC, Valencia-CSIC, and D.F.A.M.N., U. de Valencia, Avda. Dr. Moliner 50, 46100 Burjassot (Valencia), Spain
- Institut für Hochenergiephysik, Österr. Akad. d. Wissensch., Nikolsdorfergasse 18, 1050 Vienna, Austria
- Inst. Nuclear Studies and University of Warsaw, Ul. Hoza 69, 00681 Warsaw, Poland
- ⁵² Fachbereich Physik, University of Wuppertal, Postfach 100 127, 42097 Wuppertal, Germany
- ⁵³ On leave of absence from IHEP Serpukhov
- ⁵⁴ Now at University of Florida

Received: 6 April 1999 / Published online: 25 February 2000 – © Springer-Verlag 2000

Abstract. Searches for pair production of supersymmetric particles in e^+e^- collisions at centre-of-mass energy of 183 GeV have been performed on DELPHI data under the assumption that R-parity is not conserved. Only one R-parity violating coupling of λ type, which couples the sleptons to the leptons ($LL\bar{E}$ term), is considered to be dominant at a time. Since in models with R-parity violation any supersymmetric particle can be the lightest one, searches for charginos, neutralinos, sleptons and squarks have been performed both for direct R-parity violating decays and for indirect cascade decays. Morever, it is assumed that the strength of the R-parity violating couplings is such that the lifetimes can be neglected. The present study of supersymmetric particle pair production is used to exclude domains of the Minimal Supersymmetric Standard Model parameter space previously explored under the assumption of R-parity conservation.

1 Introduction

This paper presents the searches for pair produced neutralinos, charginos and sfermions performed in the data sample collected by the DELPHI detector at centre-of-mass energy of 183 GeV, in the hypothesis of R-parity violation with only one dominant λ_{ijk} coupling, which couples the sleptons to the leptons.

1.1 The R-parity violating lagrangian

The construction of a supersymmetric extension of the Standard Model leads to a lagrangian containing terms allowed by the $SU(3)\times SU(2)\times U(1)$ gauge symmetry which violate either baryon number (B) or lepton number (L) [1]. If present, these terms would induce a proton decay rate larger by many orders of magnitude than the experimental limits. In the Minimal Supersymmetric extension of the Standard Model (MSSM) [2,3], one adds a new discrete symmetry which eliminates the possibility to have such B and L violating terms in the superpotential. This new symmetry, called "R-parity", can be translated in a multiplicatively conserved quantum number R_p defined as $R_p = (-1)^{3B+L+2S}$ for a particle with spin S [4]. Standard particles have even R-parity, and the corresponding superpartners have odd R-parity. The MSSM is designed

to conserve R-parity: it is phenomenologically justified by proton decay constraints, and by the hope that a neutral Lightest Supersymmetric Particle (LSP) will provide a good dark matter candidate. However, from a theoretical point of view, R-parity conservation is not needed in supersymmetric extensions of the Standard Model.

Retaining the same minimal particle content as in the MSSM, a more general superpotential containing the three following terms [5]:

$$\lambda_{ijk}L_iL_j\bar{E}_k + \lambda'_{ijk}L_iQ_j\bar{D}_k + \lambda''_{ijk}\bar{U}_i\bar{D}_j\bar{D}_k$$

is obtained by removing its invariance with respect to the R-parity symmetry. In the above formula, i, j and k are the generation indices, L (Q) denote the lepton (quark) doublet superfields, \bar{E} (\bar{U} , \bar{D}) denote the lepton (up and down quark) singlet superfields, λ_{ijk} , λ'_{ijk} and λ''_{ijk} are Yukawa couplings. The two first terms violate L conservation, and the third one B conservation. Since $\lambda_{ijk} = -\lambda_{jik}$, $\lambda''_{ijk} = -\lambda''_{ikj}$, there are $9 \lambda_{ijk}$, $27 \lambda'_{ijk}$ and $9 \lambda''_{ikj}$ leading to 45 additional couplings. Nevertheless, as already mentioned above, all R-parity violating (R_p) terms cannot be simultaneously present without contradicting present experimental limit on proton lifetime [6,7].

One major phenomenological consequence of the *R*-parity violation is that the LSP is allowed to decay to standard fermions. This fact modifies the signatures of su-

persymmetric particle production compared to those expected in the case of R-parity conservation. Moreover, single sparticle production is possible [8], under more restrictive conditions than pair production, in particular on the R-parity violating coupling strength involved not only in the sparticle decay but also in the resonant cross-section.

1.2 Pair production of supersymmetric particles

In the MSSM, the masses and mixing angles of the neutralinos and the charginos are determined by the values of the four parameters M_1 , M_2 , the U(1) and SU(2) gaugino mass parameters at the electroweak scale, μ , the mixing mass term of the Higgs doublets at the electroweak scale and $\tan\beta$, the ratio of the vacuum expectation values of the two Higgs doublets. The assumption that the gaugino masses are unified at the GUT scale implies $M_1 = \frac{5}{2} \tan^2\theta_W M_2 \simeq \frac{1}{2} M_2$ at the electroweak scale.

The neutralinos and the charginos are produced by pairs in the s-channel via γ or Z exchange, or via t-channel exchange of a selectron (sneutrino) for the neutralinos (charginos) (Fig. 1). The t-channel exchange is suppressed when the slepton masses are high enough. It is also assumed that m_0 , the scalar common mass at the GUT scale, determines the slepton masses. When the selectron mass is sufficiently small (less than 100 GeV/c^2), the neutralino production can be enhanced, because of the t-channel \tilde{e} exchange contribution. On the contrary, if the $\tilde{\nu}_{\rm e}$ mass is in the same range, the chargino cross-section can decrease due to destructive interference between the s- and t-channel amplitudes. If the dominant component of neutralinos and charginos is the higgsino ($|\mu| \ll M_2$), the production cross-sections are large and insensitive to slepton masses. The appropriate MSSM parameters to consider in the general scan are then M_2 , μ , $\tan\beta$ and m_0 . Depending on the values of the different parameters, the cross-sections at $\sqrt{s} = 183$ GeV vary typically from 0.1 to 10 pb.

The sfermion mass-eigenstates, $\tilde{\mathbf{f}}_1$ and $\tilde{\mathbf{f}}_2$ (f: q or l, $\tilde{\mathbf{f}}_1$ lighter than $\tilde{\mathbf{f}}_2$), are obtained from the two supersymmetric scalar partners $\tilde{\mathbf{f}}_L$ and $\tilde{\mathbf{f}}_R$ of the corresponding left and right-handed fermion [9,10]:

$$\begin{array}{lll} \tilde{\mathbf{f}}_1 & = & \tilde{\mathbf{f}}_L \; \mathrm{cos} \phi_{\tilde{\mathbf{f}}} \, + \, \tilde{\mathbf{f}}_R \; \mathrm{sin} \phi_{\tilde{\mathbf{f}}} \\ \tilde{\mathbf{f}}_2 & = & -\tilde{\mathbf{f}}_L \; \mathrm{sin} \phi_{\tilde{\mathbf{f}}} \, + \, \tilde{\mathbf{f}}_R \; \mathrm{cos} \phi_{\tilde{\mathbf{f}}} \end{array}$$

where $\phi_{\tilde{\mathbf{f}}}$ is the mixing angle with $0 \leq \phi_{\tilde{\mathbf{f}}} \leq \pi$. According to the equations which give the sfermion masses (see for example in [3]), the left-handed sfermions are likely to be heavier than their right-handed counterparts. The $\tilde{\mathbf{f}}_L$ - $\tilde{\mathbf{f}}_R$ mixing is related to the off-diagonal terms of the scalar squared-mass matrix. It is proportional to the fermion mass, and is small compared to the diagonal terms, with the possible exception of the third family sfermion [11]. The lighter stop \tilde{t}_1 is then probably the lightest squark. This is due not only to the mixing effect but also to the effect of the large top Yukawa coupling; both tend to decrease the mass of \tilde{t}_1 [12]. The lightest charged slepton is

probably the $\tilde{\tau}_1$. For small values of $\tan\beta$, $\tilde{\tau}_1$ is predominantly a $\tilde{\tau}_R$, and it is not so much lighter than \tilde{e}_R and $\tilde{\mu}_R$.

Sfermions can be produced via s-channel Z or γ exchange (the latter only in the case of charged sfermions) as shown in Fig. 1; the production cross-section depends on the sfermion mass. The $\tilde{\nu}_{\rm e}$ ($\tilde{\rm e}$) can also be produced via the exchange of a chargino (neutralino) in the t-channel, and then the cross-section depends also on the $\tilde{\chi}^{\pm}$ ($\tilde{\chi}^{0}$) mass and field composition and thereby on the four MSSM parameters mentioned above. In the case of the third generation, the dependence of the sfermion-sfermion-Z coupling on the mixing angle $\phi_{\tilde{\rm f}}$ has direct consequences on the cross-section. In particular, the $Z\tilde{t}_{1}\bar{t}_{1}$ coupling vanishes for the mixing angle $\phi_{\tilde{\rm f}}=0.98$ rad [13].

1.3 Decays of supersymmetric particles

• Direct decay

In a direct decay the sparticle decays, either directly or via a sparticle virtual exchange, to standard particles through an \mathcal{R}_p vertex. A direct decay is the only possibility when the sparticle is the LSP. If for example the $\tilde{\nu}$ is the LSP, it can decay directly into a pair of charged leptons through the λ_{ijk} \mathcal{R}_p operators. If on the other hand the lightest neutralino $\tilde{\chi}_1^0$ is the LSP, then it can decay into a lepton and a virtual slepton with the subsequent decay of the virtual slepton to leptons via the R-parity violating λ couplings (see Fig. 2a,b).

• Indirect decay

In an indirect decay the sparticle first decays through an R_p -conserving vertex to a standard particle and an onshell sparticle which then decays through an R_p vertex. A typical example is the R_p decay $\tilde{\chi}_1^+ \to \tilde{\chi}_1^0 + \mathbf{W}^{*+}$ and the subsequent decay of $\tilde{\chi}_1^0$ through the R_p couplings (see Fig. 2–d). The indirect decay mode usually dominates when there is enough phase space available in the decay between "mother" and "daughter" sparticles. When the difference of masses between these two sparticles is larger than 5–10 GeV the indirect mode tends to dominate. Regions of the parameter space where one has a "dynamic" suppression of the R_p conserving modes also exist. In this case, even if the sparticle is not the LSP, it decays through an R_p mode. For example, if the field component of the two lightest neutralinos is mainly the photino, then the indirect decay $\tilde{\chi}_2^0 \to \tilde{\chi}_1^0$ Z* is suppressed.

• Neutralino and chargino decay

In the case of a dominant λ_{ijk} coupling, the sleptons couple to the leptons. The decay of the lightest neutralino leads to one neutrino and two charged leptons. The heavier neutralinos and the charginos, depending on their mass difference with $\widetilde{\chi}_1^0$, can either decay directly into three leptons, or decay to $\widetilde{\chi}_1^0$, via for example virtual Z or W, as illustrated on Fig. 2 and in Table 1. Note that, even if the λ couplings lead to purely leptonic decay modes of the lightest neutralino, the indirect decay of chargino or heavier neutralinos may contain hadrons in the final state depending on the decay modes of W* and Z*. In order to

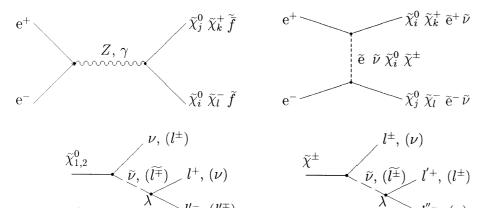


Fig. 1. Neutralino, chargino and sfermion pair production diagrams (i, j = 1, ..4; k, l = 1, 2). In the s-channel neutralinos and neutral sfermions are produced only via the Z

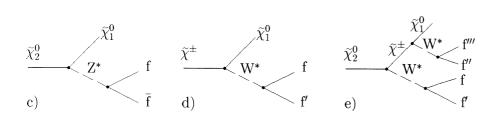


Fig. 2a–e. Neutralino and chargino decay diagrams. a: $\tilde{\chi}^0$ direct decay; b: $\tilde{\chi}^{\pm}$ direct decay; in these diagrams the λ indicates the \mathcal{R}_p vertex. c, e: $\tilde{\chi}_2^0$ indirect decay; d: $\tilde{\chi}^{\pm}$ indirect decay; the subsequent neutralino \mathcal{R}_p decay is shown in a

Table 2. Final states in $\widetilde{\chi}_i^0$, $\widetilde{\chi}^{\pm}$ pair production when a λ coupling is dominant ($E \equiv \text{missing energy}$)

Final states	Direct	Indirect
	decay of	decay of
2l+ E	$\widetilde{\chi}_1^+ \widetilde{\chi}_1^-$	
$4l+\cancel{E}$	$\widetilde{\chi}_1^0 \widetilde{\chi}_1^0, \widetilde{\chi}_1^+ \widetilde{\chi}_1^-$	$\widetilde{\chi}_2^0\widetilde{\chi}_1^0$
6l	$\widetilde{\chi}_1^+\widetilde{\chi}_1^-$	
$6l+\cancel{E}$		$\widetilde{\chi}_1^+ \widetilde{\chi}_1^-, \widetilde{\chi}_2^0 \widetilde{\chi}_1^0$
$4l + 2 \text{ jets} + \cancel{E}$		$\widetilde{\chi}_2^0\widetilde{\chi}_1^0$
$4l + 4 \text{ jets} + \cancel{E}$		$\widetilde{\chi}_1^+ \widetilde{\chi}_1^-$
$5l + 2 \text{ jets} + \cancel{E}$		$\widetilde{\chi}_1^+ \widetilde{\chi}_1^-$

 ${\bf Table~3.~Charged~slepton~and~sneutrino~pair~production~final~states}$

Dec	ay type	Pair production signature
Direct	$\widetilde{\nu} \to l^+ l^-$	4l
Indirect	$\widetilde{\nu} \to \nu \ \widetilde{\chi}_1^0$	$4l+ ot\!\!\!/E$
	$\begin{array}{l} \widetilde{\nu} \rightarrow \nu \ \widetilde{\chi}_2^0 \\ \widetilde{\nu} \rightarrow l^{\pm} \ \widetilde{\chi}^{\pm} \end{array}$	same as $\tilde{\chi}$ analyses multilepton or lepton+jets
Direct	$\widetilde{l}^\pm \to l^\pm \nu$	$2l(\text{acoplanar}) + \cancel{E}$
Indirect	$\widetilde{l}^{\pm} \to l^{\pm} \ \widetilde{\chi}_{1}^{0}$ $\widetilde{l}^{\pm} \to \nu \ \widetilde{\chi}^{\pm}$	same as $\tilde{\chi}$ analyses with ≤ 2 extra leptons or E
-		

cover both the direct and indirect decays of $\widetilde{\chi}_i^0$ and $\widetilde{\chi}^{\pm}$, the analysis has to be sensitive to the final states listed in Table 2.

• Sfermion decay

a)

A sneutrino with a mass lower than or very close to that of the $\tilde{\chi}_1^0$ or $\tilde{\chi}^\pm$ mass, may decay directly to two charged leptons through an $\lambda_{ijk}L_iL_j\bar{E}_k$ operator (Fig. 3a). The possible decays are: $\tilde{\nu}_i \to l_j^+ l_k^-$ and $\tilde{\nu}_j \to l_i^+ l_k^-$. If the sneutrino is not the LSP, the indirect decays $\tilde{\nu} \to \tilde{\chi}_1^0 \nu$, $\tilde{\nu} \to \tilde{\chi}_2^0 \nu$, $\tilde{\nu} \to \tilde{\chi}_1^0 \nu$, $\tilde{\nu} \to \tilde{\chi}_2^0 \nu$, are allowed (Fig. 3c), depending on the MSSM parameters; the $\tilde{\chi}_2^0$ and $\tilde{\chi}^\pm$ could also decay directly or indirectly, as previously explained. Furthermore the so-called "mixed decay" is possible when one $\tilde{\nu}$ in a pair decays directly and the other indirectly.

Sleptons may also decay directly to Standard Model particles via a λ_{ijk} coupling. The possible decays then are: $\tilde{l}_{Lj} \to l_k \nu_i$, $\tilde{l}_{Li} \to l_k \nu_j$, $\tilde{l}_{Rk} \to l_j \nu_i$, $l_i \nu_j$ (Fig. 3b). The topologies arising from sleptons decaying indirectly via the lightest neutralino $\tilde{l} \to \tilde{\chi}_1^0 l$, consist of three charged

leptons and missing energy (Fig. 3d). The latter decay is dominant in most of the MSSM parameter space. A mixed decay (one charged slepton decaying directly, the other one indirectly) is also possible. The final states resulting from sneutrino and slepton pair production are listed in Table 3

Finally, the squarks cannot decay directly to Standard Model particles through an $LL\bar{E}$ operator; only the indirect decays via the lightest neutralino are possible (e.g $\tilde{t} \to c\tilde{\chi}^0_1$, $\tilde{b} \to b\tilde{\chi}^0_1$).

1.4 λ_{ijk} couplings

Upper limits on the λ_{ijk} couplings can be derived from Standard Model processes [8,14–16], mainly charged-current universality, lepton universality, ν_{μ} —e scattering, forward-backward asymmetry in e⁺e⁻ collisions, and bounds on ν_e -Majorana mass. Most present indirect limits on the λ couplings derived from SM processes are in the

Direct decay $\widetilde{\chi}_{1}^{0} \rightarrow \nu l^{+} l^{-}$ $\widetilde{\chi}_{2}^{0} \rightarrow \nu l^{+} l^{-}$ $\widetilde{\chi}_{1}^{+} \rightarrow \nu \nu l^{+}, l^{+} l^{-} l^{+}$ Indirect decay $\widetilde{\chi}_{2}^{0} \rightarrow Z^{*} \widetilde{\chi}_{1}^{0}, Z^{*} \rightarrow f \bar{f}$ $\widetilde{\chi}_{1}^{+} \rightarrow W^{*+} \widetilde{\chi}_{1}^{0}, W^{*+} \rightarrow f \bar{f}'$ $\widetilde{\chi}_{2}^{0} \rightarrow \widetilde{\chi}_{1}^{0} l^{+} l^{-}, \widetilde{\chi}_{1}^{0} \gamma$ $\widetilde{\chi}_{1}^{+} \rightarrow \widetilde{\chi}_{1}^{0} \nu_{l} l^{+}$

Table 1. Possible decays of neutralinos and charginos when a λ coupling is dominant

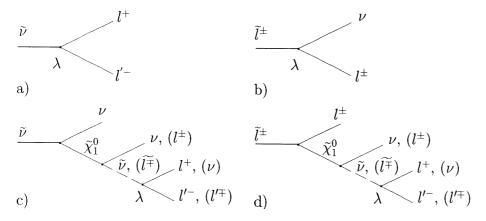


Fig. 3a–d. Sneutrino and charged slepton decay diagrams. $\mathbf{a} : \tilde{\nu}$ direct decay; $\mathbf{b} : \tilde{l}$ direct decay; in these diagrams the λ indicates the \mathcal{R}_p vertex. $\mathbf{c} : \tilde{\nu}$ indirect decay via a $\tilde{\chi}^0$; $\mathbf{d} : \tilde{l}$ indirect decay via a $\tilde{\chi}^0$

range of 10^{-3} to 10^{-1} ; the most stringent upper limit is given for λ_{133} .

In case of pair production of supersymmetric particles, R_p is conserved at the production vertex and the cross-section does not depend on the \mathcal{R}_p couplings. On the contrary, the \mathcal{R}_p decay width depends on the λ strength, which then determines the mean decay length of the LSP. If the LSP is a neutralino or a chargino, the partial width is of a typical form for a fermion three-body decay [8] (see diagrams a and b in Fig. 2) and the mean decay length is given by [17,18]:

$$L(\text{cm}) = 0.3 \ (\beta \gamma) \left(\frac{\text{m}_{\tilde{l}}}{100 \ \text{GeV}/c^2} \right)^4$$

$$\times \left(\frac{1 \ \text{GeV}/c^2}{m_{\tilde{\chi}}} \right)^5 \frac{1}{\lambda^2}$$
(1)

where $\lambda=\lambda_{ijk}$ and $\beta\gamma=P_{\widetilde{\chi}}/m_{\widetilde{\chi}}$. If the LSP is a sfermion, its R_p decay is a two-body decay (see diagrams a and b in Fig. 3), and the mean decay length is given by:

$$L(\text{cm}) = 10^{-12} (\beta \gamma) \left(\frac{1 \text{ GeV/}c^2}{m_{\widetilde{f}}} \right) \frac{1}{\lambda^2}$$
 (2)

The analyses presented in this paper are valid if the R-parity violating decays are close to the production vertex, which means that the LSP flight path is shorter than a few centimeters. Considering the upper limits on the λ_{ijk} derived from the Standard Model constraints and according to equation 1, the analyses are not sensitive in case of a light $\tilde{\chi}$ ($M_{\chi_{LSP}} \leq 10~{\rm GeV}/c^2$), due first to the term $m_{\tilde{\chi}}^{-5}$ and second to the term ($\beta\gamma$) which becomes important. Moreover, when studying $\tilde{\chi}$ decays, for typical masses considered in this study, the analyses have a lower limit in sensitivity on the λ coupling of the order of 10^{-4} to 10^{-5} . In the opposite case, when the R-parity violating strength

is very small, the LSP escapes the tracking devices before decaying and the results of the searches performed under the assumption of R_p conservation are recovered [19]. To investigate intermediate coupling values, specific searches for displaced vertices should be performed.

For all the analyses presented in this paper, it was assumed that only one λ_{ijk} is dominant at a time. Two kinds of searches have been performed:

- The first search assumes that λ_{122} is dominant (i.e the charged leptons coming from R_p decay are muons and electrons). In this case the neutralino decays into $e\nu_{\mu}\mu$ or $\mu\nu_{e}\mu$ with a branching ratio of 50 % for each channel. Then the corresponding final state for $\tilde{\chi}_{1}^{0}$ pair production is: missing energy, coming from the undetected neutrinos, and $2e2\mu$ ($\approx 25\%$) or $1e3\mu$ ($\approx 50\%$) or 4μ ($\approx 25\%$). This is the most efficient case since the selection criteria depends on e and μ identification.
- The second search assumes that λ_{133} is dominant, meaning that the leptons from R_p decay are mainly taus, and electrons. This is the case with the lowest efficiency due to the presence of several taus in the final state.

The efficiencies for the other λ_{ijk} lie between these two extreme cases. Two different λ_{ijk} can lead to the same final state, and therefore the same efficiency ranges. For example, the results of the analysis designed for the $\tilde{\nu}_{e}$ direct decay via λ_{133} can be applied to the $\tilde{\nu}_{\mu}$ direct decay via λ_{233} (see Sects. 3.2 and 4.2).

2 Data samples

The data corresponding to an integrated luminosity of $53~{\rm pb^{-1}}$ collected during 1997 by the DELPHI detector [20] at centre-of-mass energy around 183 GeV were analysed. For the analyses depending on electron identification, an integrated luminosity of $50.7~{\rm pb^{-1}}$ was used after

having imposed stringent data quality conditions on the barrel electromagnetic calorimeter.

Background contributions coming from the Standard Model processes $e^+e^- \rightarrow f\bar{f}\gamma$, $\gamma\gamma$, e^+e^- , $We\nu_e$, Ze^+e^- , W^+W^- , ZZ were considered. Event samples corresponding to the $q\bar{q}(n\gamma)$, $\tau^+\tau^-(\gamma)$ and $\mu^+\mu^-(\gamma)$ final states were produced by PYTHIA [21], KORALZ [22] and DYMU3 [23] respectively. Two-photon $(\gamma\gamma)$ interactions leading to leptonic final states were generated with the BDK program [24]; the reaction $\gamma\gamma\rightarrow$ hadrons was generated using TWOGAM [25]; biased samples containing events with a minimal transverse energy of 4 GeV were used. For the study of four-fermion final states, the PYTHIA generator was used; a cross-check was performed using four-fermion final states generated with EXCALIBUR [26].

To evaluate signal efficiencies, sparticle production was generated using SUSYGEN [27]. Neutralino and chargino pair productions were considered at several points in the MSSM parameter space with different values of $\tan\beta$ (from 1 to 30), m_0 (between 5 GeV/ c^2 and 500 GeV/ c^2), μ (between -200 GeV/ c^2 and 200 GeV/ c^2) and M_2 (between 5 and 400 GeV/ c^2), for both λ_{122} and λ_{133} searches. To study sneutrino pair production, several signal configurations were generated: a $\tilde{\nu}$ mass range from 50 to 90 GeV/ c^2 was covered, with λ_{133} or λ_{122} , and with $Br(\tilde{\nu} \to l^+ l^-) =$ 100%. Events with sneutrino indirect decay were also simulated, for different $\tilde{\nu}$ and $\tilde{\chi}$ masses, in order to cover several ranges of mass difference between sneutrinos and neutralinos. The same type of procedure was applied to simulate charged slepton pair production and to study their direct and indirect decays. Finally, stop decays into a charm quark and a neutralino with the subsequent \mathcal{R}_p decay of the neutralino into leptons via a λ_{ijk} coupling were also generated for several sets of stop and neutralino masses.

In the simulation of signal events, the λ parameters were set to their present experimental upper limits: $\lambda_{122} = 0.04$ and $\lambda_{133} = 0.003$.

All generated signal events were processed with the DELPHI detector simulation program DELSIM.

3 Analyses description

Lepton identification. It is provided by different detector informations as described in [20]. Electron identification algorithm uses both the information from the dE/dX measurement of the main tracking detector, the Time Projection Chamber, and the energy deposition in the electromagnetic calorimeters. Throughout this algorithm, three different levels of tagging are provided which classify electrons with momentum above 2 GeV/c. The analyses described in the following used the less severe level of tagging ("loose" tag) which give a typical efficiency of 80% with a probability of identifying a pion for an electron of 1.6%. Muon identification algorithm relies on the association of charged particles with signals from the muon chambers, providing with four levels of tag. The analyses assuming that λ_{122} is dominant used the two most severe levels ("standard" or "tight" tags) which have typical efficiencies of 86% and 76% respectively with a probability of identifying a pion as a muon of 0.7% and 0.4% respectively. The analyses concerning λ_{133} coupling used a less severe level of tag ("loose" tag) which has a typical efficiency of 95% with a probability of identifying a pion as a muon of 1.5%.

Jet reconstruction. As already mentioned, indirect decays of neutralinos or charginos can give two or more jets in the final state, beside leptons and missing energy. Moreover, in the case of the λ_{133} coupling, the τ decays give isolated leptons or thin jets. The DURHAM [28] algorithm was used to reconstruct the jets. In order to cover the different topologies, the jet number was not fixed, and the jet charged multiplicity could be low (thin jets with one charged particle were possible), or could be zero in case of neutral jets. For each event, the DURHAM algorithm was applied to reconstruct from two to eight jets. The corresponding jet parameters were stored, in particular the transition value Y_{mn} of the Y_{cut} in the DURHAM algorithm at which the event changes from a n-jet to a m-jet configuration.

3.1 Neutralinos and charginos decay

The analyses described below were designed to cover all the final states listed in Table 2 as well as final states produced when the chargino is the LSP. Only the 2l+ $\not\!\!\!E$ topology coming from direct chargino decays is not explicitly studied, since the region in the MSSM parameter space where this decay dominates is already covered by LEP1 model independent lower limit on the chargino mass $(m_{\gamma^{\pm}} > 45 \text{ GeV}/c^2)$ [29].

$3.1.1~\lambda_{122}~{ m case}$

Events were selected if they satisfied the following criteria:

- the charged multiplicity had to be greater than three, as the minimum number of charged particles expected in these topologies is four;
- the missing transverse momentum, p_t , was greater than 5 GeV/c and the polar angle of the missing momentum was between 20° and 160° .

This set of criteria reduced mainly the background coming from Bhabha scattering and two-photon processes. The following requirements were based on the lepton characteristics of the signal:

- at least two identified muons were asked;
- the energy of the most energetic identified lepton had to be greater than $10\%\sqrt{s}$;
- an isolation criterion was imposed for the identified leptons (no other charged particle in a half cone of seven degrees around the lepton).

At this stage, most of the hadronic final states from $f\bar{f}\gamma$, ZZ and W⁺W⁻ production were removed. The final criteria were designed to reduce contamination from the remaining semi-leptonic four-fermion final states:

- at least two of the identified leptons had to be leading particles in the jets;
- the polar angle of the jets in case of four, five, or six-jet topologies had to be between 20° and 160°;
- the missing energy was at least $20\%\sqrt{s}$.

At the end of the selection procedure, no event remained, while 0.7 events were expected from Standard Model processes, most of which came from W⁺W⁻(as shown in Table 5). For $\tilde{\chi}_1^0 \tilde{\chi}_1^0$ the selection efficiences were in the range 45–60%, for $\tilde{\chi}_1^+ \tilde{\chi}_1^-$: 20–50%; and for $\tilde{\chi}_2^0 \tilde{\chi}_1^0$: 25–40%, for all the values of μ, M_2 considered in this paper (see Table 5).

3.1.2 λ_{133} case

The τ decay gives isolated leptons or thin jets and neutrinos. In this case the missing energy is expected to be greater than in the λ_{122} case due to the presence of neutrinos, coming not only from neutralino or chargino R_p decay, but also from τ decay.

Events were preselected if they satisfied the following criteria:

- at least one lepton was required;
- the number of charged particles had to be greater than three:
- the total energy and the energy from charged particles had to be greater than $0.18\sqrt{s}$ and $0.16\sqrt{s}$ respectively. These above criteria removed around 99% of two-photon event samples used.

Several criteria were based on the missing quantities:

- the missing p_t had to be greater than 5 GeV/c;
- the polar angle of the missing momentum had to be between 27° and 153°;
- the missing energy had to be at least $0.30\sqrt{s}$.

These requirements were efficient in suppressing the background coming from Bhabha, two-photon and $f\bar{f}\gamma$ processes.

For events with fewer than eight charged particles, at least one lepton was required, whereas events with eight or more charged particles had to contain at least two leptons. In both cases, the energy of the most energetic lepton had to be greater than 5 GeV, and there should be no other charged particle in a 10° half cone around the identified lepton(s). These criteria removed $f\bar{f}\gamma$ and hadronic ZZ and W⁺W⁻ events. In Fig. 4 the distributions of the missing p_t , the energy of the most energetic lepton, and the minimum angle between the lepton and the nearest charged particle are presented. The agreement between real data and simulated background is fairly good. The distribution for simulated signal $(\tilde{\chi}_1^0 \tilde{\chi}_1^0)$ is also plotted; it is scaled by a factor 10 in order to be visible.

The final selection was based on the jet characteristics and topologies. First, the Y₃₄ value had to be greater than 10^{-3} , which reduced the f $\bar{f}\gamma$ contribution (Fig. 5). In case of four-jet or five-jet topologies, four charged jets were required. In case of a four jet topology, a cut was applied on the value of $E_{\min}^j \times \theta_{\min}^{j_a j_b}$ where E_{\min}^j is the energy of the less energetic jet, and $\theta_{\min}^{j_a j_b}$ is the minimum angle between any pair of jets. These requirements significantly reduced

the background from $f\bar{f}\gamma$, $\gamma\gamma$, W^+W^- production. The number of remaining real and simulated data events after these criteria are reported in Table 4.

For $\tilde{\chi}_1^0 \tilde{\chi}_1^0$ the selection efficiencies were in the range 22–34 %; for $\tilde{\chi}_1^+ \tilde{\chi}_1^-$: 20–37%; and for $\tilde{\chi}_2^0 \tilde{\chi}_1^0$: 20–25%. Three events remained after the selection procedure with 3.3 expected from standard background processes, mainly from W⁺W⁻ (Table 5).

The results obtained for both λ_{122} and λ_{133} couplings are summarized in Table 5.

3.2 Sneutrinos decay

The final state in $\tilde{\nu}\tilde{\nu}$ production is typically purely leptonic. This is the case both for direct decay (4l) and for the dominant indirect decay via the lightest neutralino (4l+ $\not\!E$). The latter decay is the dominant indirect mode since the results coming from chargino search (see Sect. 4.1) imply that the indirect decay to $\tilde{\chi}^{\pm}l^{\mp}$ is negligible for a $\tilde{\nu}$ with a mass lower than 90 GeV/ c^2 .

In the case of the direct decay, the final states are $\mu\mu\mu\mu$ ($\widetilde{\nu}_{\rm e}$ pair) or ${\rm ee}\mu\mu$ ($\widetilde{\nu}_{\mu}$ pair) with λ_{122} and $\tau\tau\tau\tau$ ($\widetilde{\nu}_{\rm e}$ pair) or ${\rm ee}\tau\tau$ ($\widetilde{\nu}_{\tau}$ pair) with λ_{133} . The 4 τ final state is also possible in the case of $\widetilde{\nu}_{\mu}$ pair decaying with a λ_{233} coupling. In the case of the indirect decay in $\nu\widetilde{\chi}_{1}^{0}$, the same final states are obtained as for $\widetilde{\chi}_{1}^{0}\widetilde{\chi}_{1}^{0}$ production, with more missing energy. They depend on the λ_{ijk} coupling, since the charged leptons are produced in the $\widetilde{\chi}_{1}^{0}$ \mathcal{R}_{p} decay. Therefore the efficiencies do not depend on the sneutrino type, but on the sneutrino and neutralino masses.

To be more efficient for all these purely leptonic final states, with at least four leptons, the selection criteria have been strengthened with respect to the chargino/neutralino analyses. In the case λ_{122} dominates, the highest selection efficiency was obtained from the direct decays as described below; the indirect decays lead to final states already covered by the chargino and neutralino analysis described previously in Sect. 3.1.1. In the case of the λ_{133} coupling, the same analysis was used to study both direct and indirect decays since they lead to the same type of final state, only with some difference in missing energy.

$3.2.1~\lambda_{122}$ case

If λ_{122} is the dominant R_p coupling, the direct decay mode leads to four leptons (μ or/and e) in the final state. The selection criteria are described below:

- the charged multiplicity had to be four;
- at least two muons were required;
- the total energy from charged particles had to be greater than $33\%\sqrt{s}$;
- no other charged particle in a half cone of 10° around the lepton, was demanded;
- the total event charge had to be 0;
- the missing energy had to be less than $55\%\sqrt{s}$;
- the thrust value had to be less than 0.95.

No event remained in the data after these criteria with 0.73 expected from standard background processes,

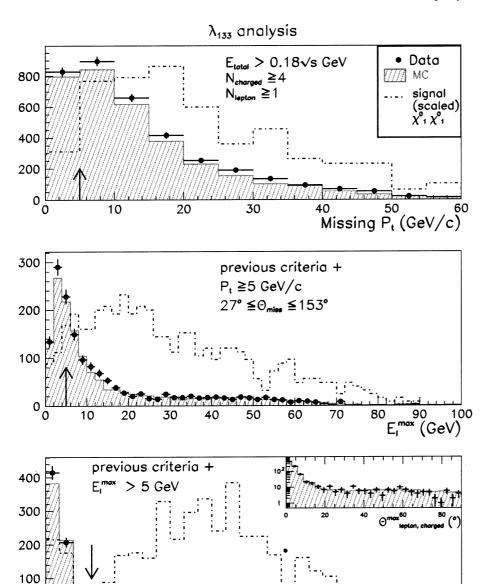
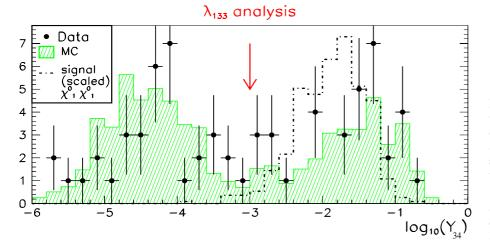


Fig. 4. Neutralino and chargino search with the λ_{133} coupling dominant: missing transverse momentum, energy of the most energetic lepton and isolation angle distributions for the data (black dots), expected background from standard model processes (hatched) and $\widetilde{\chi}_1^0 \widetilde{\chi}_1^0$ signal (dotted line) generated for $m_{\widetilde{\chi}_1^1} = 34 \text{ GeV}/c^2$. The signal distribution has been scaled (see text) in order to be visible. The arrows show the applied cuts



lepton, charged

Fig. 5. Neutralino and chargino search with a dominant λ coupling: $\log_{10}(Y_{34})$ distribution for the data (black dots) and the expected background from standard model processes (hatched histogram). A scaled signal distribution (generated for $m_{\widetilde{\chi}_0^1} = 34 \text{ GeV}/c^2$) is also plotted to show that the applied cut removes less than 1% of the signal, and half of the background

Table 4. List of selection criteria in searches for neutralino and chargino decays via the λ_{133} coupling

Selection criteria for λ_{133} coupling	Data	MC
At least one lepton		
$N_{charged} \ge 4$		
$E_{tot} \ge 18\% \sqrt{s}, E_{charged} \ge 16\% \sqrt{s}$		
Missing $p_t > 5 \text{ GeV/c}$, $27^{\circ} \le \Theta_{\text{miss}} \le 153^{\circ}$	1551	1479 ± 13
$E_{\rm max}^l \ge 5 \text{ GeV}$	996	965 ± 10
$\Theta^{\min}_{lepton-charged particle} \ge 10^{\rm o}$	293	286 ± 4
$E_{\rm miss} > 30\%\sqrt{s}$	174	166 ± 3
If $N_{charged} \ge 8, N_{lepton} \ge 2$	70	69.2 ± 2.1
$E_{cone}^{30^{\circ}} \le 50\% \ E_{total}$		
$Y_{34} \ge 0.001$	33	29.5 ± 1.2
In case of four or five jets, at least four charged jets	14	17.9 ± 0.9
Case of four jets:		
$E_{\min}^{j} * \theta_{\min}^{j_1, j_2} \ge 0.5 \text{ GeV rad},$		
$E_{\min}^{j} * \theta_{\min}^{j_1, j_2} \ge 5 \text{ GeV rad if } N_{charged} > 8$		
$20^{\circ} \le \theta_{jet} \le 160^{\circ}$	3	3.3 ± 0.3

Table 5. Neutralino and chargino analyses: efficiency ranges for pair production processes, and data and Monte Carlo events selected for both λ_{122} and λ_{133} . The neutralino and chargino mass ranges in the simulated signals are 15–50 GeV/ c^2 and 45–90 GeV/ c^2 respectively

	Process	Efficiency		Selected events						
		range in $\%$	Data	total MC	$\mathrm{f}ar{f}\gamma$	$\mathrm{Ze^{+}e^{-}}$	W^+W^-	ZZ		
	$\tilde{\chi}_1^0 \tilde{\chi}_1^0$	45–60								
λ_{122}	$ ilde{\chi}_2^0 ilde{\chi}_1^0$	25 – 40	0	$0.7 {\pm} 0.1$	$0.10 {\pm} 0.11$	0.	$0.40 {\pm} 0.08$	$0.23 {\pm} 0.03$		
	$\tilde{\chi}_1^+ \tilde{\chi}_1^-$	20 – 50								
	$ ilde{\chi}_1^0 ilde{\chi}_1^0$	22 – 34								
λ_{133}	$ ilde{\chi}_2^0 ilde{\chi}_1^0$	20 – 25	3	$3.3 {\pm} 0.3$	$0.13 {\pm} 0.11$	$0.14 {\pm} 0.14$	$2.73 {\pm} 0.23$	$0.31 {\pm} 0.06$		
	$\tilde{\chi}_1^+ \tilde{\chi}_1^-$	20 – 37								

mainly from the leptonic final states of the ZZ process (see Table 6). The efficiencies were evaluated by generating sneutrino pair production with masses from 50 to 90 GeV/ c^2 and they were in the range 60–80% depending on the sneutrino mass (Table 7). In case of the sneutrino indirect decay, covered by the neutralino analysis, no detailed study has been performed to determine the efficiency as a function of $m_{\tilde{\nu}}$ and $m_{\tilde{\chi}^0}$ since it has been done carefully in case of λ_{133} coupling, which leads to the most conservative results.

3.2.2 λ_{133} case

The preselection criteria were the same as in the case of chargino/neutralino studies, except that an upper limit of eight was set on the number of charged particles; the preselection eliminated more than 90% of all Standard Model backgrounds. A minimum requirement on the missing energy was imposed even in case of 4l final states, due to the τ decay which produces a certain amount of missing

energy. But compared to the neutralino decay in which neutrinos are produced directly, the missing energy is less important, therefore the limit was set to $0.1\sqrt{s}$. The missing longitudinal momentum had to be less than 70 GeV/c.

The isolation criteria applied for the identified lepton(s) were also modified. If there were exactly four charged particles, the minimum angle between a lepton and the nearest charged particle had to be greater than 20° otherwise it had to be greater than 6°.

As for the chargino/neutralino selection, several criteria were based on the jet characteristics. The DURHAM Y₃₄ and Y₄₅ values (see Sect. 3.1) had to be greater than $1.8 \cdot 10^{-3}$ and $4 \cdot 10^{-4}$ respectively. In case of a four jet topology, there had to be no neutral jet, at least one jet with its leading particle identified as a lepton, and a minimum angle of 20° between any pair of jets. The value of $E_{\min}^{j} \times \theta_{\min}^{j_a j_b}$ (see Sect. 3.1.2) had to be greater than 1 GeV rad, and greater than 4 GeV rad if the number of charged tracks was equal to eight.

One event remained after this selection with 1.8 expected from standard background processes. The back-

Table 6. Background contributions from standard model processes in the sneutrino analysis

Coupling	Data	MC	$\gamma\gamma$	$\mathrm{f}ar{f}\gamma$	$\mathrm{Ze^{+}e^{-}}$	W^+W^-	ZZ
λ_{122}	0	$0.73 {\pm} 0.19$	$0.14{\pm}0.01$	$0.19 {\pm} 0.18$	0.	0.	$0.40 {\pm} 0.06$
λ_{133}	1	$1.81 {\pm} 0.28$	$0.57{\pm}0.20$	0.	$0.14{\pm}0.14$	$0.67{\pm}0.11$	$0.42{\pm}0.07$

Table 7. Sneutrino analysis: efficiency ranges in the different cases studied, and data and Monte Carlo events remaining after the applied selection. Sneutrinos were generated with masses in the range 50– $90~{\rm GeV}/c^2$

Coupling	Decay	Characteristics	Efficiency	Select	ed events
			range in $\%$	Data	MC
λ_{122}	$\widetilde{\nu}_{\rm e} \rightarrow \mu^+ \mu^-$	Direct decay	60-80	0	0.8 ± 0.1
	$\widetilde{\nu}_{\mu} \rightarrow e^{\pm} \mu^{\mp}$	Direct decay	50 - 70		
	$\widetilde{\nu}_{\rm e} \rightarrow \tau^+ \tau^-$	Direct decay	32–37		
	$\widetilde{\nu}_{\tau} \to e^{\pm} \tau^{\mp}$	Direct decay	41 – 47		
λ_{133}		$20 < \widetilde{\chi}_1^0 \text{ mass} < 30$	18-29	1	$1.8 {\pm} 0.2$
	$\tilde{ u} ightarrow \widetilde{\chi}_1^0 u$	$30 < \widetilde{\chi}_1^0 \text{ mass} < 40$	27 - 36		
		$\tilde{\chi}_1^0 \text{ mass} > 40$	35–39		

ground was mainly due to W^+W^- , $\gamma\gamma$ and ZZ production (Table 6). The selection efficiencies for both direct and indirect decays are summarized in Table 7.

3.3 Charged sleptons decay

Right-handed sleptons¹ have been studied here, because their production cross-section is lower than for the left-handed ones, therefore leading to more conservative results. A particular analysis is devoted to the search for the direct decay of the slepton pair, leading to the $2l+\cancel{E}$ final state. According to our present limit on the chargino mass (see Sect. 4.1), the branching fraction of the indirect slepton decay into $\nu \tilde{\chi}^{\pm}$ is negligible; the dominant indirect decay into $l\tilde{\chi}^0_1$ gives mostly purely leptonic final states, with at least six charged leptons. The selection efficiencies depend on the slepton and neutralino masses, but contrary to the $\tilde{\nu}$ case, for any given type of coupling, they also depend on the slepton family since there are always two leptons of the same flavour in the final state.

• Analysis of direct slepton decays

With λ_{133} coupling, among the right-handed sleptons, only the $\tilde{\tau}_R$ can decay directly, and it has two decay modes: $\tilde{\tau} \to \tau \nu_e$ (50%), $\tilde{\tau} \to e \nu_{\tau}$ (50%). Then the final state in pair production of $\tilde{\tau}$ is: missing energy + ee (25%), e τ (50%), $\tau\tau$ (25%). Three specific analyses were performed for the three components of the final state. Several preselection criteria were common to the ee + E and $e\tau$ + E analyses:

• the missing p_t had to be greater than 20 GeV/c and the polar angle of the missing momentum was required to lie between 25° and 155°;

- the acollinearity had to be greater than 10° and the acoplanarity less than 160°;
- the energy of the most energetic photon was required to be less than 10 GeV.

Then different criteria were applied to discriminate between the two channels:

ee + E final state

- two electrons were required; the angle between them had to be at least 10° and at most 160°;
- the energy of each electron had to be greater than 10 GeV, and the sum of their energies less than 110 GeV:
- the neutral multiplicity of the event had to be less than 2

After the above selection, no event remained in the data with 1.3 expected from standard background processes (see Table 8).

$\mathbf{e}\tau + \mathbf{\cancel{E}}$ final state

- the charged multiplicity and the neutral multiplicity had to be both less than 5;
- at least one electron was required, and not more than one muon;
- if one muon was tagged, the charged multiplicity had to be two (one μ , one e);
- the total event charge had to be 0;
- the total energy in charged particles had to be greater than $5\%\sqrt{s}$ and lower than $65\%\sqrt{s}$;
- the minimum angle between the lepton and the closest charged particle had to be at least 10°, at most 160°, and the minimum angle between the lepton and the nearest neutral had to be greater than 10°;
- the total electromagnetic energy had to be at least 10 GeV, and the total leptonic energy had to be between 10 and 110 GeV

¹ In this section the term "slepton" means charged slepton

				_						
Channel	Efficiencies (%) as function							Selected events		
		of $\tilde{\tau}$ mass (GeV/ c^2)								
	50	55	60	65	70	75	80	Data	Background	
e e + Æ	30	32	35	33	35	41	40	0	1.3±0.1	
$e^{\tau + E}$	19	21	22	22	22	27	29	1	2.8 ± 0.2	

Table 8. Slepton direct decay: efficiencies for several values of $\tilde{\tau}$ masses and data and Monte Carlo events remaining after the applied selection, for both channels

After applying the above criteria one event remained in the data with 2.8 expected from standard background processes (Table 8).

For the $\tau\tau+E$ final state the analysis performed for the search of R_p conserved $\tilde{\tau} \to \tau \ \tilde{\chi}^0_1$ decay [30] have been used: 7 events were selected for 7.5 expected, with an efficiency of 31% which was rather stable in the $\tilde{\tau}$ mass range considered.

Analysis of indirect slepton decays

In the case of the λ_{122} analysis, the case of maximum efficiency was studied, namely the indirect smuon decay; the selection criteria consisted of:

- charged multiplicity greater than or equal to four,
- at least three muons were required,
- the total leptonic energy greater than 80 GeV.

In the case of the λ_{133} analysis, the same criteria were used as for the sneutrino searches. Efficiencies and results are reported in Table 9.

3.4 Stop indirect decay

With a λ coupling, only the indirect decay of a squark into a quark and a neutralino (or a chargino) is possible. In the case of stop pair production, each of the stops decays into a charm quark and a neutralino, giving two jets + four charged leptons + missing energy in the final state. This signature is similar to the one produced by the indirect decay of the heavier neutralino into $\tilde{\chi}_1^0$ and Z*, with one of the Z giving two jets, and the other giving two neutrinos. Therefore the analysis used in neutralino and chargino searches (see 3.1) was also used in this case. The highest efficiency was obtained when the dominant coupling is λ_{122} ; in this case, the same analysis was used as for the neutralino and chargino decay study (see Sect. 3.1.1), giving an efficiency of 34% for $m_{\tilde{t}} = 70 \text{ GeV}/c^2$ and $m_{\widetilde{\chi}^0} = 50 \text{ GeV}/c^2$. A more detailed study was performed to determine efficiencies in the case of a dominant λ_{133} coupling, since it leads to the most conservative limit on the stop mass. The same selection criteria as described in Sect. 3.1.2 were used, but since in the case of stop pair production the final state always contains two jets, a minimum multiplicity of eight charged particles was required. The distributions of the number of identified leptons, of the missing energy and of the product $E_{\min}^{j} \times \theta_{\min}^{j_1,j_2}$ versus the number of charged particles obtained after preselection criteria are shown on Fig. 6.

Table 10. Selection criteria for the stop indirect decay analysis

Selection criteria	Data	MC
at least one lepton		
$N_{charged} \ge 8$		
$E_{charged} \ge 18\% \sqrt{s}, E_{tot} \ge 16\% \sqrt{s}$		
missing $p_t > 5 \text{ GeV}/c$		
$27^{\circ} \le \Theta_{\text{miss}} \le 153^{\circ}$		
$E_{\rm miss} > 30\%\sqrt{s}$	508	453 ± 7
$E_{\mathrm{max}}^{l} \geq 5 \; \mathrm{GeV}$	347	315 ± 6
$\Theta_{lepton-charged particle}^{\min} \ge 10^{\rm o}$		
if $N_{lepton} \leq 3$	125	$116~\pm2$
$N_{lepton} \ge 2$	21	19.7 ± 1.3
$\log_{10}(Y_{34}) \ge -2.5$	18	17.5 ± 1.2
case of four jets:		
at least four charged jets		
$E_{\min}^{j} * \theta_{\min}^{j_1, j_2} \ge 5 \text{ GeV.rad}$		
$20^{\circ} \le \theta_{jet} \le 160^{\circ}$	3	4.9 ± 0.5

At least two identified leptons were required, and in the case of two or three identified leptons, there had to be no other charged particle in a 10° half cone around them. The final criteria based on the jet characteristics and topologies were slightly modified: first, $\log_{10}(Y_{34})$ had to be greater than -2.5, and second, in case of a four jet topology, four charged jets were required and the value of $E_{\min}^{j} \times \theta_{\min}^{j_a j_b}$ had to be greater than 5 GeV rad. Three events remained after the selection procedure, with 4.9 expected from background contribution (see Table 10).

Selection efficiencies varied with the stop mass and with the mass difference between the stop and the lightest neutralino. If this mass difference was higher than $5 \text{ GeV}/c^2$, the efficiency lay between 21 and 29%. In the degenerate case (i.e the mass difference around $5 \text{ GeV}/c^2$), the efficiency decreased and lay between 15 and 19%. This analysis was not optimized for topologies produced when the mass difference is below $4 \text{ GeV}/c^2$, therefore it was not sensitive to the very degenerate case.

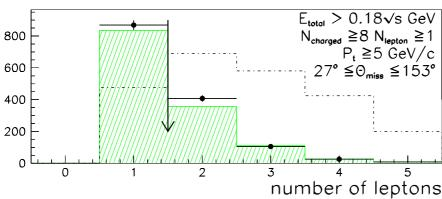
4 Interpretation of λ dominant searches in terms of MSSM parameters

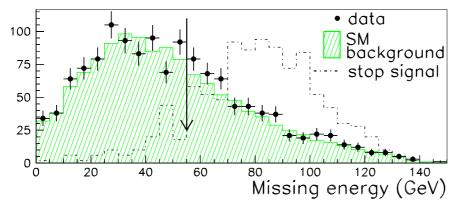
By performing the analyses described in the previous sections at $\sqrt{s} = 183$ GeV, no excess of events was found in

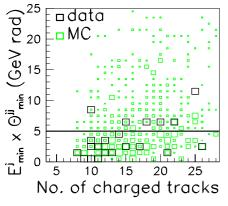
Table 9. Slepton analyses: efficiency ranges in the different cases studied and data and Monte Carlo events remaining after the applied selection. Sleptons were generated with masses in the range $50-90~{\rm GeV}/c^2$

Coupling	Decay	$\widetilde{\chi}_1^0$ mass range	Efficiency	Selected events	
		in GeV/c^2 range in %		Data	MC
λ_{122}	$\tilde{\mu} \rightarrow \mu \tilde{\chi}_1^0$	50-80	70-80	0	0.3 ± 0.1
	$\tilde{e} \rightarrow e \widetilde{\chi}_1^0$	50-80	35-39		
	$\tilde{\mu} \rightarrow \mu \widetilde{\chi}_1^0$	50-80	42-48		
λ_{133}		25-35	24-29	1	$1.8 {\pm} 0.3$
	$\tilde{ au} ightarrow au \widetilde{\chi}_1^0$	35-45	25-32		
		45-80	26-34		

stop analysis (λ_{133})







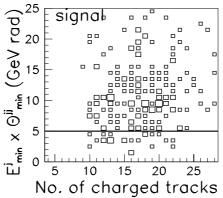


Fig. 6. Stop indirect decay with the λ_{133} coupling dominant. The two upper plots show the number of leptons and the missing energy distributions for real data (black dots), expected background from standard model processes (hatched) and $t\bar{t}$ signal (dotted line) obtained during the preselection procedure; the arrows indicate the cut values. The signal has been scaled by an arbitrary factor in order to be visible. The two lower plots show the value of $E_{\min}^{j} \times$ $\theta_{\min}^{j_1,j_2}$ versus the number of charged particles for the data and the background from standard model processes (on the left) and for the signal (on the right) after the cut $N_{lepton} \geq 2$; the horizontal line illustrates the cut. The signal has been generated for $m_{\tilde{t}_R} = 65 \text{ GeV}/c^2$

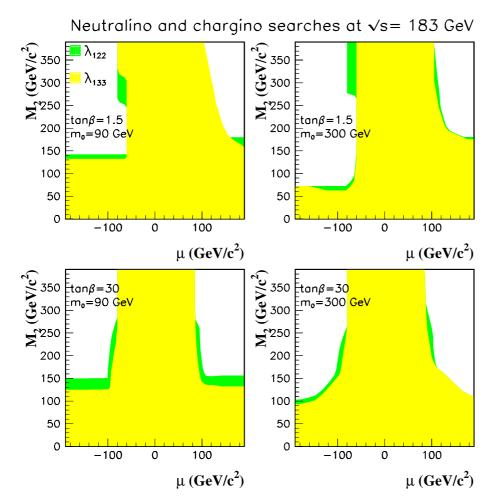


Fig. 7. Neutralino and chargino searches in DELPHI data at 183 GeV with a dominant λ coupling: regions in μ , M_2 parameter space excluded at 95 % C.L. for two values of $\tan \beta$ and two values of m_0 . The exclusion area obtained from the λ_{133} search is shown in light grey and the corresponding area for the λ_{122} search is shown in dark grey. The second exclusion area includes the first

the data with respect to the Standard Model expectation. As a consequence, limits on the production cross-section and the mass of the sparticles was set. Similar searches performed by the other three LEP experiments have also shown no evidence for \mathcal{R}_p violating effects [31].

4.1 Results from neutralino and chargino studies

Both direct and indirect decays of pair production of charginos and neutralinos were combined to give the exclusion contours at 95 % C.L. in the μ , M_2 plane. For each coupling, the selection criteria were sensitive to most of the possible decay channels of neutralinos and charginos produced in the three processes considered ($\tilde{\chi}_1^0 \tilde{\chi}_1^0$, $\tilde{\chi}_2^0 \tilde{\chi}_1^0$, $\tilde{\chi}_1^+ \tilde{\chi}_1^-$). The number of expected events N_{exp} , for a given set of MSSM parameters is:

$$N_{exp} = \mathcal{L} \times \sum_{i=1}^{i=3} \epsilon_i \sigma_i$$

where ϵ_i gives the efficiency for each process, σ_i the corresponding cross-section and \mathcal{L} the integrated luminosity. The number of signal events, N_{95} , expected at the 95% confidence level in the presence of background is given by the standard formula [29]. All the points in the μ , M_2 plane which satisfied the condition $N_{exp} > N_{95}$ were excluded at 95% C.L. The exclusion contours for two values

of $\tan\beta$ and m_0 are shown on Fig. 7. The light grey area shows the region excluded by the λ_{133} search and the dark grey area the additional region excluded by the λ_{122} search which, having a better efficiency, includes and extends the λ_{133} region. One can consider these two searches as the most and the least sensitive cases. The other couplings have a sensitivity lying in between these two extremes, therefore the reported results are valid for any choice of λ coupling.

By considering the λ_{133} excluded area in the parameter space, (i.e the most conservative case), when scanning over m_0 for several values of $\tan\beta$, a lower limit on neutralino mass was obtained. For small values of m_0 , the pair production of charginos is suppressed due to the destructive interference between the s and t-channel, but the neutralino cross-section is enhanced due to the t-channel $\tilde{\mathrm{e}}$ exchange. Contrary to the R-parity conservation scenario, as already explained, $\tilde{\chi}_1^0 \tilde{\chi}_1^0$ and $\tilde{\chi}_1^0 \tilde{\chi}_2^0$ lead to visible final states, allowing to exclude such regions. For higher values of m_0 , the chargino pair production dominates in most of the parameter space. For any given $\tan\beta$, the most conservative limit on the neutralino mass was obtained from this region, i.e high values of $m_0 \ (\geq 500 \ \text{GeV}/c^2)$. The result of the scan is shown in Fig. 8, which gives the neutralino mass limit as a function of $\tan\beta$, independently of the choice of m_0 .

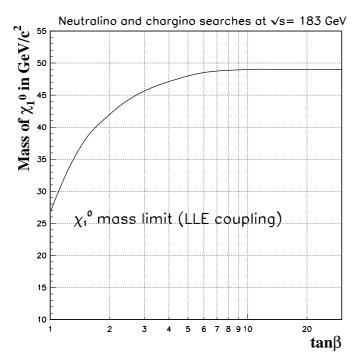


Fig. 8. The lightest neutralino mass as a function of $\tan \beta$ at 95 % confidence level. This limit is independent of the choice of m_0 in the explored range and of the generation indices i,j,k of the λ_{ijk} coupling

The same procedure has been applied to determine the most conservative lower limit on the chargino mass. The result is less dependent on $\tan\beta$, allowing to almost reach the kinematical limit for any value of $\tan\beta$. In summary out of this search, neutralinos with mass less than 27 GeV/ c^2 and charginos with mass less than 89 GeV/ c^2 were excluded at 95 % C.L.

4.2 Results from sneutrino studies

The pair production of sneutrinos decaying either directly into two charged leptons each, or indirectly into a neutralino and a neutrino was studied.

The efficiencies obtained from the 4l channels, for different values of the sneutrino mass, combined with the results of the selection on data and background, allowed the derivation of a limit on the cross-section as a function of the $\tilde{\nu}$ mass, shown on Fig. 9. On the same plot the MSSM cross-sections of $e^+e^- \to \tilde{\nu}\tilde{\bar{\nu}}$ versus the $\tilde{\nu}$ mass are shown. The pair production cross-section of $\widetilde{\nu}_{\mu}$ and $\widetilde{\nu}_{\tau}$ depends only on the $\tilde{\nu}$ mass, whereas in the $\tilde{\nu}_{\rm e}$ case there is a strong dependence on the chargino mass and field component, due to the contribution of the t-channel chargino exchange. For chargino masses greater than $\approx 400 \text{ GeV}/c^2$, the production cross sections of all three sneutrino families tend to be equal $\sigma(e^+e^- \to \tilde{\nu}_e \tilde{\bar{\nu}}_e) = \sigma(e^+e^- \to \tilde{\nu}_\mu \tilde{\bar{\nu}}_\mu)$. The dashed upper curve of the same plot shows the $\widetilde{\nu}_{\rm e}$ cross-section obtained for $\mu = -200 \text{ GeV}/c^2$ and $M_2 =$ 100 GeV/c^2 , in which the corresponding chargino mass Sneutrino direct decay searches at $\sqrt{s} = 183 \text{ GeV}$




Fig. 9. Sneutrino direct decay with λ coupling: the limit on the $\tilde{\nu}\tilde{\nu}$ production cross-section as a function of the mass or different final states. The MSSM cross-sections are reported, in order to derive a limit on the sneutrino mass in the case of direct \mathcal{R}_p decay. The dashed upper curve on the plot is the $\tilde{\nu}_e\tilde{\nu}_e$ cross-section obtained for $\mu=-200~{\rm GeV}/c^2$ and $M_2=100~{\rm GeV}/c^2$, the corresponding chargino mass lies between 90 and 120 ${\rm GeV}/c^2$

lies between 90 and 120 GeV/c^2 . From the direct topologies the most conservative limit on the sneutrino mass was derived at 63 GeV/c^2 , as can be seen on the same figure.

The indirect decays of the sneutrinos lead to the same signature as the neutralino R_p decay with additional missing energy. As in the chargino/neutralino study, the most conservative limit was obtained from the λ_{133} coupling. Taking into account the efficiencies obtained as a function of sneutrino and neutralino masses and the analysis results, the 95% C.L exclusion region was derived in the $m_{\tilde{\nu}}$, $m_{\tilde{\chi}_1^0}$ plane (Fig. 10). The largest exclusion domain was obtained from $e^+e^- \to \widetilde{\nu}_e \widetilde{\nu}_e$ process, at values of μ and M_2 equal to -200 GeV/c^2 and 100 GeV/c^2 respectively and a chargino mass close to the kinematic limit. The smallest exclusion area was obtained from $\widetilde{\nu}_{\mu}\widetilde{\bar{\nu}}_{\mu}$, $\widetilde{\nu}_{\tau}\widetilde{\bar{\nu}}_{\tau}$ process, but is also valid for $\widetilde{\nu}_{\rm e}\widetilde{\overline{\nu}}_{\rm e}$ production in case of a heavy chargino. The reduction of the exclusion domain for low values of neutralino mass is due to the decrease of the selection efficiencies at this area. Considering the sneutrino indirect decays and when taking into account the limit on the neutralino mass at 27 GeV/c^2 , sneutrinos with mass lower than 62 GeV/c^2 were excluded at 95% C.L.

In the same figure the limits obtained in the case of direct $\tilde{\nu}$ decay are shown. The line labelled λ_{233} corresponds to $\tilde{\nu}_{\mu}$ pair production leading to a 4 τ final state. This limit is lower than the one obtained for the indirect decay into $\tilde{\chi}_1^0 \nu$ via a λ_{133} coupling when $m_{\tilde{\chi}^0}$ is greater than 30 GeV/ c^2 , since in this case the final state is a mixing of 4τ , $1e3\tau$, $2e2\tau$, and the efficiency is slightly higher.



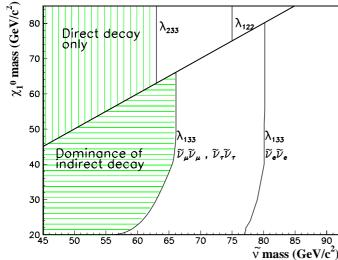


Fig. 10. Sneutrino search with λ coupling: exclusion domain in $m_{\tilde{\nu}^0}$ versus $m_{\tilde{\nu}}$ for $\tilde{\nu}$ pair production cross-section; the diagonal line separates the plot into two regions: in the upper part, only the direct decay is allowed; in the lower part, the indirect decay is dominant, so the exclusion limit also depends on the neutralino mass. In both cases, only the most conservative limit is shown for $\widetilde{\nu}_{\mu}$ and $\widetilde{\nu}_{\tau}$ production, and for the $\widetilde{\nu}_{\rm e}$ in case of chargino mass close to the kinematic limit



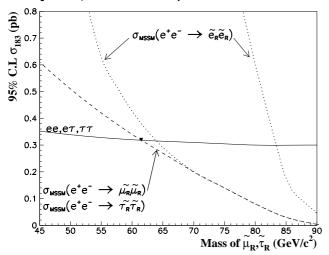
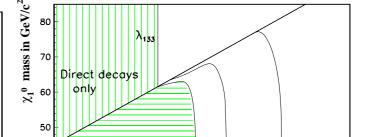


Fig. 11. Slepton direct decay with λ coupling: the full line shows the limit on the ll cross-section as a function of the slepton mass. The dashed curve gives the MSSM cross-section for $\tilde{\mu}\tilde{\mu}$, $\tilde{\tau}\tilde{\tau}$ production. The two dotted curves show the bounds of the ee cross-section since it depends on the contribution of the neutralino exchange in the t-channel (lower dotted curve obtained for $\tan \beta = 1.01$, $\mu = -200 \text{ GeV}/c^2$ and $m_0=20~{\rm GeV}/c^2$, upper dotted curve obtained for $\tan\beta=30$, $\mu=-200~{\rm GeV}/c^2$ and $m_0=60~{\rm GeV}/c^2)$



 λ_{133}

 $\widetilde{ au}_{\mathbf{r}}\widetilde{ au}_{\mathbf{r}}$

 λ_{133}

 $\widetilde{\mu}_R \widetilde{\mu}_R$

 λ_{122}

 $\widetilde{\mu}_{\mathsf{R}}\widetilde{\mu}_{\mathsf{R}}$

90

Dominance of

Indirect decays

30

Charged slepton searches at √s= 183 GeV

20,L 55 60 65 80 85 $\widetilde{\mu}_{\mathbf{R}}$, $\widetilde{\tau}_{\mathbf{R}}$ mass in GeV/c² Fig. 12. Slepton search with λ coupling: exclusion domain in $m_{\tilde{x}^0}$ versus $m_{\tilde{l}}$ for the \tilde{l} pair production cross-section; the diagonal line separates the plot into two regions: in the upper part, only the direct decay is allowed; in the lower part, the indirect decay is dominant, so the exclusion limit depends also on the neutralino mass. The limit is given by the direct decay

In summary, the most conservative limit from the sneutrino searches was derived by the indirect topologies leading to a lower bound on the sneutrino mass at 62 GeV/c^2 .

4.3 Results from charged slepton studies

To obtain conservative limits, the pair production of righthanded sleptons was studied, since its cross-section is smaller than the left-handed one for a given slepton mass. Both direct decays of sleptons to charged sleptons and neutrinos and indirect to neutralinos and charged leptons were considered.

For the direct decay searches, the results obtained from the three analyses described in Sect. 3.3 were combined and limits on the production cross-section as a function of slepton mass were derived at 95% C.L (Fig. 11). The figure also shows the MSSM $l_R l_R$ production cross-sections. A lower limit on the slepton mass was set at 61 GeV/ c^2 .

For the indirect decay searches, the most conservative limit was obtained considering the λ_{133} coupling as stated before. From the results of the analyses described in Sect. 3.3, an exclusion region was derived in the $m_{\tilde{l}}$, $m_{\tilde{\chi}^0}$ plane (Fig. 12). As direct topologies lead to poorer limits on slepton masses due to the higher remaining background, our present lower limit on slepton mass was set by these studies at 61 GeV/ c^2 at 95% C.L.

4.4 Results from stop studies

From the study of the stop indirect decay to charm and neutralino, with the subsequent \mathcal{R}_p decay of the neutralino

Stop searches at √s = 183 GeV

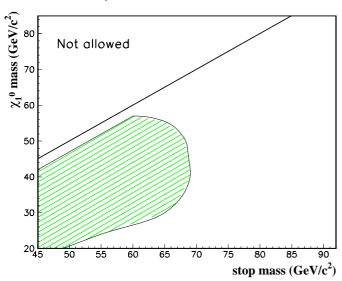


Fig. 13. Stop indirect decay with λ coupling: exclusion domain in $m_{\tilde{\chi}^0}$ versus $m_{\tilde{t}}$ for the \tilde{t}_1 pair production in case of maximal decoupling to the Z boson; the diagonal line separates the plot into two regions: in the upper part, no \mathcal{R}_p decay of \tilde{t} is allowed; in the lower part, the indirect decay into $c\tilde{\chi}_1^0$ is allowed, so the excluded area (hatched part) depends on the neutralino mass

in leptons, a lower limit on the stop pair production cross-section was derived as a function of the stop and neutralino masses. Using the efficiencies determined for various values of the neutralino mass, and considering the lowest MSSM cross-section for the stop pair production in case of a maximal decoupling to the Z boson (mixing angle = 56°), the exclusion limit was derived in the $m_{\tilde{t}}$, $m_{\tilde{\chi}_1^0}$ plane, as shown in Fig. 13. Taking into account our result on the neutralino mass limit of 27 GeV/ c^2 the lower bound on stop mass is 61 GeV/ c^2 at 95% C.L., valid for a mass difference between the stop and the neutralino greater than 4 GeV/ c^2 .

5 Conclusion

Searches for R_p effects in e⁺e⁻ collisions at $\sqrt{s}=183$ GeV have been performed with the DELPHI detector. The pair production of supersymmetric particles has been studied for the λ type of R_p operators assuming that the LSP has a negligible lifetime and that the λ couplings are strong enough for the LSP to decay inside the detector. No evidence for R-parity violation has been observed, allowing the exclusion of a large domain of MSSM parameters. In all cases the most conservative limit has been derived which is valid for all the generation indices i,j,k of the λ_{ijk} coupling.

From the study of the neutralino and chargino direct and indirect decays, a limit on the mass of the lightest neutralino of 27 GeV/c^2 has been deduced. This limit was set independently of the choice of m_0 . Furthermore a chargino

with mass lighter than 89 ${\rm GeV}/c^2$ has been excluded at 95% confidence level.

Studies of both direct and indirect decays of charged sleptons and sneutrinos have been performed. The most conservative mass limit of 61 GeV/ c^2 on the charged sleptons has been obtained by the search for their direct R_p decay, as opposed to the sneutrino case in which the most conservative result was obtained for the indirect R_p decays and led to a lower mass limit of 62 GeV/ c^2 .

Finally, searches for indirect stop decay into a charm quark and a neutralino and the subsequent decay of the neutralino via λ couplings, led to a limit on the squark mass of 61 GeV/ c^2 at 95% confidence level.

Acknowledgements. We are greatly indebted to our technical collaborators, to the members of the CERN-SL Division for the excellent performance of the LEP collider, and to the funding agencies for their support in building and operating the DEL-PHI detector. We acknowledge in particular the support of Austrian Federal Ministry of Science and Traffics, GZ 616.364/ 2-III/2a/98, FNRS-FWO, Belgium, FINEP, CNPq, CAPES, FUJB and FAPERJ, Brazil, Czech Ministry of Industry and Trade, GA CR 202/96/0450 and GA AVCR A1010521, Danish Natural Research Council, Commission of the European Communities (DG XII), Direction des Sciences de la Matière, CEA, France, Bundesministerium für Bildung, Wissenschaft, Forschung und Technologie, Germany, General Secretariat for Research and Technology, Greece, National Science Foundation (NWO) and Foundation for Research on Matter (FOM), The Netherlands, Norwegian Research Council, State Committee for Scientific Research, Poland, 2P03B06015, 2P03B03311 and SPUB/P03/178/98, JNICT-Junta Nacional de Investigação Científica e Tecnológica, Portugal, Vedecka grantova agentura MS SR, Slovakia, Nr. 95/5195/134, Ministry of Science and Technology of the Republic of Slovenia, CICYT, Spain, AEN96-1661 and AEN96-1681, The Swedish Natural Science Research Council, Particle Physics and Astronomy Research Council, UK, Department of Energy, USA, DE-FG02-94ER40817.

References

- 1. H.P. Nilles, Phys. Rep. 110 (1984) 1
- 2. H.E. Haber, G.L. Kane, Phys. Rep. **117** (1985) 75
- 3. S. P. Martin, in Perspectives on supersymmetry, edited by G.L. Kane, 1-98; hep-ph/9709356
- P. Fayet, Phys. Lett. B 69 (1977) 489; G. Farrar, P. Fayet, Phys. Lett. B 76 (1978) 575
- 5. S. Weinberg, Phys. Rev. D 26 (1982) 287
- 6. I. Hinchliffe, T. Kaeding, Phys. Rev. D 47 (1993) 279
- 7. C.E. Carlson et al., Phys. Lett. B **357** (1995) 99
- 8. V. Barger, G.F. Guidice, T. Han, Phys. Rev. D **40** (1989)
- 9. J. Ellis, S. Rudaz, Phys. Lett. B 128 (1983) 248
- 10. A. Bartl et al., Zeit. Phys. C 76 (1997) 549
- M. Drees, An introduction to supersymmetry, Lectures given at Inauguration Conference of the Asia Pacific Center for Theoretical Physics (APCTP), Seoul, Korea, 4-19 Jun 1996; hep-ph/9611409
- M. Drees, S.P. Martin, Implications of SUSY model building, hep-ph/9504324

- 13. M. Drees, K. Hikasa, Phys. Lett. B 252 (1990) 127
- 14. H. Dreiner, hep-ph/9707435
- G. Bhattacharyya, hep-ph/9709395 and Nucl. Phys.B (Proc. Suppl.) 52A (1997) 83
- R. Barbier et al., Report of the group on the R-parity violation, hep-ph/9810232
- 17. S. Dawson, Nucl. Phys. B 261 (1985) 297
- 18. H. Dreiner, G.G. Ross, Nucl. Phys. B 365 (1991) 597
- DELPHI Collaboration, CERN-EP/98-171; DELPHI Collaboration, CERN-EP/98-176
- 20. P. Abreu et al., Nucl. Instr. Meth. 378 (1996) 57
- 21. T. Sjostrand, Computer Phys. Comm. **39** (1986) 347
- 22. S. Jadach, Z. Was, Computer Phys. Comm. 79 (1994) 503
- 23. J.E. Campagne, R. Zitoun, Zeit. Phys. C 43 (1989) 469
- F.A. Berends, P.H. Davervelt, R. Kleiss, Computer Phys. Comm. 40 (1986) 271,285 and 309
- S. Nova, A. Olshevski, T. Todorov, DELPHI 90-35 PROG 152

- F.A. Berends, R. Kleiss, R. Pittau, Computer Phys. Comm. 85 (1995) 437
- 27. S. Katsanevas, P. Morawitz, hep-ph/9711417, submitted to Comp. Phys. Comm.
- 28. S. Catani et al., Phys. Lett. B 269 (1991) 432
- 29. Particle Data Group, Phys. Rev. D 54 (1996) 1
- $30.\ \mathrm{M.}$ Berggren, M. Gandelman, J.H.Lopes, DELPHI 97- $156\ \mathrm{PHYS}\ 735$
- 31. ALEPH Collaboration (R. Barate et al.) Eur. Phys. J. C 4 (1998) 433; Contributions for ICHEP'98 (preliminary results): ALEPH Collaboration, ALEPH 98-070 CONF 98-039; DELPHI Collaboration, DELPHI 98-138 CONF 199; L3 Collaboration, L3 Note 229;1 OPAL Collaboration, Physics Notes 356, 359