Search for composite and exotic fermions at LEP 2

The DELPHI Collaboration

P. Abreu²¹, W. Adam⁵⁰, T. Adye³⁶, P. Adzic¹¹, T. Alderweireld², G.D. Alekseev¹⁶, R. Alemany⁴⁹, T. Allmendinger¹⁷, P.P. Allport²², S. Almehed²⁴, U. Amaldi⁹, S. Amato⁴⁷, E.G. Anassontzis³, P. Andersson⁴⁴, A. Andreazza⁹, S. Andringa²¹, P. Antilogus²⁵, W-D. Apel¹⁷, Y. Arnoud¹⁴, B. Åsman⁴⁴, J-E. Augustin²⁵, A. Augustinus⁹, P. Baillon⁹, P. Bambade¹⁹, F. Barao²¹, G. Barbiellini⁴⁶, R. Barbier²⁵, D.Y. Bardin¹⁶, G. Barker⁹, A. Baroncelli³⁸, D. Halling, P. Bambade¹⁹, F. Barao²¹, G. Barbiellini⁴⁶, R. Barbier²⁵, D.Y. Bardin¹⁶, G. Barker⁹, A. Baroncelli³⁸, M. Battaglia¹⁵, M. Baubillier²³, K-H. Becks⁵², M. Begalli⁶, P. Beilliere⁸, Yu. Belokopytov^{9,53}, A.C. Benvenuti⁵, C. Berat¹⁴, M. Berggren²⁵, D. Bertini²⁵, D. Bertrand², M. Besancon³⁹, F. Bianchi⁴⁵, M. Bigi⁴⁵, M.S. Bilenky¹⁶, M-A. Bizouard¹⁹, D. Bloch¹⁰, H.M. Blom³⁰, M. Bonesini²⁷, W. Bonivento²⁷, M. Boonekamp³⁹, P.S.L. Booth²², A.W. Borgland⁴, G. Borisov¹⁹, C. Bosio⁴¹, O. Botner⁴⁸, E. Boudinov³⁰, B. Bouquet¹⁹, C. Bourdarios¹⁹, T.J.V. Bowcock²², I. Boyko¹⁶, I. Bozovic¹¹, M. Bozzo¹³, P. Branchini³⁸, T. Brenke⁵², R.A. Brenner⁴⁸, P. Bruckman¹⁸, J-M. Brunet⁸, L. Bugge³², T. Buran³², T. Burgsmueller⁵², P. Buschmann⁵², S. Cabrera⁴⁹, M. Caccia²⁷, M. Calvi²⁷, A.J. Camacho Rozas⁴⁰, T. Camporesi⁹, V. Canale³⁷, F. Carena⁹, L. Carroll²², C. Caso¹³, M.V. Castillo Gimenez⁴⁹, A. Cattai⁹, F.R. Cavallo⁵, Ch.Cerruti¹⁰, V. Chabaud⁹, M. Chapkin⁴², Ph. Charpentier⁹, L. Chaussard²⁵, P. Checchia³⁵, G.A. Chelkov¹⁶, R. Chierici⁴⁵, P. Chliapnikov⁴², P. Chochula⁷, V. Chorowicz²⁵, J. Chudoba²⁹, P. Collins⁹, M. Colomer⁴⁹, R. Contri¹³, E. Cortina⁴⁹, G. Cosme¹⁹, F. Cossutti³⁹, J-H. Cowell²², M. Da Silva²³, A. Deghorain², G. Della Ricca⁴⁶, P. Delpierre²⁶, N. Demaria⁹, A. De Angelis⁹, W. De Boer¹⁷, S. De Brabandere², C. De Clercq², B. De Lotto⁴⁶, A. De Min³⁵, L. De Paula⁴⁷, H. Dijkstra⁹, L. Di Ciaccio³⁷, A. Di Diodato³⁷, J. Dolbeau⁸, K. Doroba⁵¹, M. Dracos¹⁰, J. Drees⁵², M. Dris³¹, A. Duperrin²⁵, J-D. Durand^{25,9}, G. Eigen⁴, T. Ekelof⁴⁸, G. Ekspong⁴⁴, M. Ellert⁴⁸, M. Elsing⁹, J-P. Engel¹⁰, B. Erzen⁴³, M. Espirito Santo²¹, A. Di Diodato³⁷, J. Dolbeau⁸, K. Doroba⁵¹, M. Dracos¹⁰, J. Drees⁵², M. Dris³¹, A. Duperin²⁵, J-D. Durand^{25,9},
G. Eigen⁴, T. Ekelof⁴⁸, G. Ekspong⁴⁴, M. Ellert⁴⁸, M. Elsing⁹, J-P. Engel¹⁰, B. Erzen⁴³, M. Espirito Santo²¹,
E. Falk²⁴, G. Fanourakis¹¹, D. Fassouliots¹¹, J. Fayot²³, M. Feindt¹⁷, A. Fenyuk⁴², P. Ferrari²⁷, A. Ferrer⁴⁹,
E. Ferrer-Ribas¹⁹, S. Fichet²³, A. Firestone¹, P.-A. Fischer⁹, U. Flagmeyer⁵², H. Foeth⁹, E. Fokitis³¹, F. Fontanelli¹³,
B. Franek³⁶, A.G. Frodesen⁴, R. Fruhwirth⁵⁰, F. Fulda-Quenzer¹⁹, J. Fuster⁴⁹, A. Galloni²², D. Gamba⁴⁵,
S. Gamblin¹⁹, M. Gandelman⁴⁷, C. Garcia⁴⁹, J. Garcia⁴⁰, C. Gaspa⁹, M. Gaspar⁴⁷, U. Gasparini³⁵, Ph. Gavillet⁹,
E.N. Gazis³¹, D. Gele¹⁰, J-P. Gerber¹⁰, L. Gerdyukov⁴², N. Ghodbane²⁵, I. Gil⁴⁹, F. Glege⁵², R. Gokieli⁵¹,
B. Golob⁴³, G. Gomez-Ceballos⁴⁰, P. Goncalves²¹, I. Gonzalez Caballero⁴⁰, G. Gopal³⁶, L. Gorn^{1,54}, M. Gorski⁵¹,
Yu.Gouz⁴², V. Gracco¹³, J. Grahl¹, E. Graziani³⁸, C. Green²², H-J. Grim¹⁷, P. Gris³⁹, K. Grzelak⁵¹, M. Gunther⁴⁸,
J. Guy³⁶, F. Hahn⁹, S. Hahn⁵², S. Haider⁹, A. Hallgren⁴⁸, K. Hamacher⁵², F.J. Harris³⁴, V. Hedberg²⁴,
S. Heising¹⁷, J.J. Hernandez⁴⁹, P. Herquet², H. Herr⁹, T.L. Hessing³⁴, J.-M. Heuser⁵², E. Higon⁴⁹, S-O. Holmgren⁴⁴,
P.J. Holt³⁴, D. Holthuizen³⁰, S. Hoorelbeke², M. Houlden²², J. Hrubec⁵⁰, K. Huet², K. Hultqvist⁴⁴, J.N. Jackson²²,
R. Jacobsson⁹, P. Jalocha⁹, R. Janik⁷, Ch.Jarlskog²⁴, G. Jarlskog²⁴, P. Jarry³⁹, B. Jean-Marie¹⁹, E.K. Johansson⁴⁴,
P. Jonsson²⁴, C. Joram⁹, P. Juillot¹⁰, F. Kapusta²³, K. Karafasoulis¹¹, S. Katsanevas²⁵, E.C. Katsoufis³¹,
R. Keranen¹⁷, B.A. Khomenko¹⁶, N.N. Khovanski¹⁶, A. Kiiskinen¹⁵, B. King²², N.J. Kjaer³⁰, O. Klapp⁵², H. Klein⁹,
< R. Keranen¹⁷, B.A. Khomenko¹⁶, N.N. Khovanski¹⁶, A. Kiiskinen¹⁵, B. King²², N.J. Kjaer³⁰, O. Klapp⁵², H. Klein⁹, P. Kluit³⁰, P. Kokkinias¹¹, M. Koratzinos⁹, V. Kostioukhine⁴², C. Kourkoumelis³, O. Kouznetsov¹⁶, M. Krammer⁵⁰, C. Kreuter⁹, E. Kriznic⁴³, J. Krstic¹¹, Z. Krumstein¹⁶, P. Kubinec⁷, W. Kucewicz¹⁸, K. Kurvinen¹⁵, J.W. Lamsa¹, D.W. Lane¹, P. Langefeld⁵², V. Lapin⁴², J-P. Laugier³⁹, R. Lauhakangas¹⁵, G. Leder⁵⁰, F. Ledroit¹⁴, V. Lefebure², L. Leinonen⁴⁴, A. Leisos¹¹, R. Leitner²⁹, G. Lenzen⁵², V. Lepeltier¹⁹, T. Lesiak¹⁸, M. Lethuillier³⁹, J. Libby³⁴, D. Liko⁹, A. Lipniacka⁴⁴, I. Lippi³⁵, B. Loerstad²⁴, J.G. Loken³⁴, J.H. Lopes⁴⁷, J.M. Lopez⁴⁰, R. Lopez-Fernandez¹⁴, D. Loukas¹¹, P. Lutz³⁹, L. Lyons³⁴, J. MacNaughton⁵⁰, J.R. Mahon⁶, A. Maio²¹, A. Malek⁵², T.G.M. Malmgren⁴⁴, V. Malychev¹⁶, F. Mandl⁵⁰, J. Marco⁴⁰, R. Marco⁴⁰, B. Marechal⁴⁷, M. Margoni³⁵, J-C. Marin⁹, C. Mariotti⁹, V. Malychev¹⁶, F. Mandl⁵⁰, J. Marco⁴⁰, R. Marco⁴⁰, B. Marechal⁴⁷, M. Margoni³⁵, J-C. Marin⁹, C. Mariotti⁹,
A. Markou¹¹, C. Martinez-Rivero¹⁹, F. Martinez-Vidal⁴⁹, S. Marti i Garcia²², J. Masik²⁹, N. Mastroyiannopoulos¹¹,
F. Matorras⁴⁰, C. Matteuzzi²⁷, G. Matthiae³⁷, F. Mazzucato³⁵, M. Mazzucato³⁵, M. Mc Cubbin²², R. Mc Kay¹,
R. Mc Nulty⁹, G. Mc Pherson²², C. Meroni²⁷, W.T. Meyer¹, E. Migliore⁴⁵, L. Mirabito²⁵, W.A. Mitaroff⁵⁰,
U. Mjoernmark²⁴, T. Moa⁴⁴, R. Moeller²⁸, K. Moenig⁹, M.R. Monge¹³, X. Moreau²³, P. Morettini¹³, G. Morton³⁴,
U. Mueller⁵², K. Muenich⁵², M. Mulders³⁰, C. Mulet-Marquis¹⁴, R. Muresan²⁴, W.J. Murray³⁶, B. Muryn^{14,18},
G. Myatt³⁴, T. Myklebust³², F. Naraghi¹⁴, F.L. Navarria⁵, S. Navas⁴⁹, K. Nawrocki⁵¹, P. Negri²⁷, N. Neufeld⁹,
N. Neumeister⁵⁰, R. Nicolaidou¹⁴, B.S. Nielsen²⁸, V. Nikolaenko¹⁰, M. Nikolenko^{10,16}, V. Nomokonov¹⁵,
A. Normand²², A. Nygren²⁴, V. Obraztsov⁴², A.G. Olshevski¹⁶, A. Onofre²¹, R. Orava¹⁵, G. Orazi¹⁰, K. Osterberg¹⁵,
A. Ouraou³⁹, M. Paganoni²⁷, S. Paiano⁵, R. Pain²³, R. Paiva²¹, J. Palacios³⁴, H. Palka¹⁸, Th.D. Papadopoulou³¹,
K. Papageorgiou¹¹, L. Pape⁹, C. Parkes³⁴, F. Parodi¹³, U. Parzefall²², A. Passeri³⁸, O. Passon⁵², M. Pegoraro³⁵,

L. Peralta²¹, M. Pernicka⁵⁰, A. Perrotta⁵, C. Petridou⁴⁶, A. Petrolini¹³, H.T. Phillips³⁶, G. Piana¹³, F. Pierre³⁹, M. Pimenta²¹, E. Piotto²⁷, T. Podobnik⁴³, M.E. Pol⁶, G. Polok¹⁸, P. Poropat⁴⁶, V. Pozdniakov¹⁶, P. Privitera³⁷, N. Pukhaeva¹⁶, A. Pullia²⁷, D. Radojicic³⁴, S. Ragazzi²⁷, H. Rahmani³¹, D. Rakoczy⁵⁰, J. Rames¹², P.N. Ratoff²⁰, A.L. Read³², P. Rebecchi⁹, N.G. Redaelli²⁷, M. Regler⁵⁰, D. Reid⁹, R. Reinhardt⁵², P.B. Renton³⁴, L.K. Resvanis³, F. Richard¹⁹, J. Ridky¹², G. Rinaudo⁴⁵, O. Rohme³², A. Romero⁴⁵, P. Ronchese³⁵, E.I. Rosenberg¹, P. Rosinsky⁷, G. Sajot¹⁴, J. Salt⁴⁹, D. Sampsonidis¹¹, M. Sannino¹³, H. Schneider¹⁷, Ph. Schwemling²³, U. Schwickerath¹⁷, M.A.E. Schyns⁵², F. Scuri⁴⁶, P. Seager²⁰, Y. Sedykh¹⁶, A.M. Segar³⁴, R. Sekulin³⁶, R.C. Shellard⁶, A. Sheridan²², M. Siebel⁵², R. Silvestre³⁹, L. Simard³⁹, F. Simonetto³⁵, A.N. Sisakian¹⁶, T.B. Skaali³², G. Smadja²⁵, N. Smirnov⁴², O. Smirnova²⁴, G.R. Smith³⁶, A. Sopczak¹⁷, R. Sosnowski⁵¹, T. Spasov²¹, E. Spiriti³⁸, P. Sponholz⁵², S. Squarcia¹³, C. Stanescu³⁸, S. Stanic⁴³, S. Stapnes³², K. Stevenson³⁴, A. Stocchi¹⁹, J. Strauss⁵⁰, R. Strub¹⁰, B. Stugu⁴, M. Szczekowski⁵¹, M. Szeptycka⁵¹, T. Tabarelli²⁷, F. Tegenfeldt⁴⁸, F. Terranova²⁷, J. Thomas³⁴, A. Tilquin²⁶, J. Timmermans³⁰, L.G. Tkatchev¹⁶, T. Todorov¹⁰, S. Todorov¹⁰, D.Z. Toet³⁰, A. Tomaradze², B. Tome²¹, A. Toaarzo²⁷, L. Tortora³⁸, G. Transtromer²⁴, D. Treille⁹, G. Tristram⁸, C. Troncor²⁷, A. Tsirou⁹, M-L. Turluer³⁹, I.A. Tyapkin¹⁶, S. Tzamarias¹¹, B. Ueberschaer⁵², O. Ullaland⁹, V. Uvarov⁴², G. Valenti⁵, E. Vallazza⁴⁶, G.W. Van Apeldoorn³⁰, P. Van Dam³⁰, J. Van Eldik³⁰, A. Van Lysebetter², I. Van Vulpen³⁰, N. Vassilopoulos³⁴, G. Vegni²⁷, L. Ventura³⁵, W. Venus³⁶, F. Verbeure², M. Verlato³⁵, L.S. Vertogradov¹⁶, V. Verzi³⁷, D. Vilanova³⁹, L. Vitale⁴⁶, E. V

- ¹ Department of Physics and Astronomy, Iowa State University, Ames, IA 50011-3160, USA
 ² Physics Department, Univ. Instelling Antwerpen, Universiteitsplein 1, B-2610 Wilrijk, Belgium and IIHE, ULB-VUB, Pleinlaan 2, B-1050 Brussels, Belgium
- and Faculté des Sciences, Univ. de l'Etat Mons, Av. Maistriau 19, B-7000 Mons, Belgium
- ³ Physics Laboratory, University of Athens, Solonos Str. 104, GR-10680 Athens, Greece
- ⁴ Department of Physics, University of Bergen, Allégaten 55, N-5007 Bergen, Norway
- ⁵ Dipartimento di Fisica, Università di Bologna and INFN, Via Irnerio 46, I-40126 Bologna, Italy
- ⁶ Centro Brasileiro de Pesquisas Físicas, rua Xavier Sigaud 150, BR-22290 Rio de Janeiro, Brazil and Depto. de Física, Pont. Univ. Católica, C.P. 38071 BR-22453 Rio de Janeiro, Brazil and Inst. de Física, Univ. Estadual do Rio de Janeiro, rua São Francisco Xavier 524, Rio de Janeiro, Brazil
- ⁷ Comenius University, Faculty of Mathematics and Physics, Mlynska Dolina, SK-84215 Bratislava, Slovakia
- ⁸ Collège de France, Lab. de Physique Corpusculaire, IN2P3-CNRS, F-75231 Paris Cedex 05, France
- ⁹ CERN, CH-1211 Geneva 23, Switzerland
- ¹⁰ Institut de Recherches Subatomiques, IN2P3-CNRS/ULP-BP20, F-67037 Strasbourg Cedex, France
- ¹¹ Institute of Nuclear Physics, N.C.S.R. Demokritos, P.O. Box 60228, GR-15310 Athens, Greece
- ¹² FZU, Inst. of Phys. of the C.A.S. High Energy Physics Division, Na Slovance 2, CZ-180 40, Praha 8, Czech Republic
- ¹³ Dipartimento di Fisica, Università di Genova and INFN, Via Dodecaneso 33, I-16146 Genova, Italy
- ¹⁴ Institut des Sciences Nucléaires, IN2P3-CNRS, Université de Grenoble 1, F-38026 Grenoble Cedex, France
- ¹⁵ Helsinki Institute of Physics, HIP, P.O. Box 9, FIN-00014 Helsinki, Finland
- ¹⁶ Joint Institute for Nuclear Research, Dubna, Head Post Office, P.O. Box 79, RU-101 000 Moscow, Russian Federation
- ¹⁷ Institut für Experimentelle Kernphysik, Universität Karlsruhe, Postfach 6980, D-76128 Karlsruhe, Germany
- ¹⁸ Institute of Nuclear Physics and University of Mining and Metallurgy, Ul. Kawiory 26a, PL-30055 Krakow, Poland
- ¹⁹ Université de Paris-Sud, Lab. de l'Accélérateur Linéaire, IN2P3-CNRS, Bât. 200, F-91405 Orsay Cedex, France
- ²⁰ School of Physics and Chemistry, University of Lancaster, Lancaster LA1 4YB, UK
- ²¹ LIP, IST, FCUL Av. Elias Garcia, 14-1°, P-1000 Lisboa Codex, Portugal
- ²² Department of Physics, University of Liverpool, P.O. Box 147, Liverpool L69 3BX, UK
- ²³ LPNHE, IN2P3-CNRS, Univ. Paris VI et VII, Tour 33 (RdC), 4 place Jussieu, F-75252 Paris Cedex 05, France
- ²⁴ Department of Physics, University of Lund, Sölvegatan 14, S-223 63 Lund, Sweden
- ²⁵ Université Claude Bernard de Lyon, IPNL, IN2P3-CNRS, F-69622 Villeurbanne Cedex, France
- ²⁶ Univ. d'Aix-Marseille II-CPP, IN2P3-CNRS, F-13288 Marseille Cedex 09, France
- ²⁷ Dipartimento di Fisica, Università di Milano and INFN, Via Celoria 16, I-20133 Milan, Italy
- ²⁸ Niels Bohr Institute, Blegdamsvej 17, DK-2100 Copenhagen Ø, Denmark
- ²⁹ NC, Nuclear Centre of MFF, Charles University, Areal MFF, V Holesovickach 2, CZ-180 00, Praha 8, Czech Republic
- ³⁰ NIKHEF, Postbus 41882, 1009 DB Amsterdam, The Netherlands
- ³¹ National Technical University, Physics Department, Zografou Campus, GR-15773 Athens, Greece
- ³² Physics Department, University of Oslo, Blindern, N-1000 Oslo 3, Norway
- $^{33}\,$ D
pto. Fisica, Univ. Oviedo, Avda. Calvo Sotelo s/n, E-33007 Oviedo, Spain
- ³⁴ Department of Physics, University of Oxford, Keble Road, Oxford OX1 3RH, UK
- 35 Dipartimento di Fisica, Università di Padova and INFN, Via Marzolo8,I-35131 Padua, Italy
- $^{36}\,$ Rutherford Appleton Laboratory, Chilton, Didcot OX11 OQX, UK

- ³⁷ Dipartimento di Fisica, Università di Roma II and INFN, Tor Vergata, I-00173 Rome, Italy
- ³⁸ Dipartimento di Fisica, Università di Roma III and INFN, Via della Vasca Navale 84, I-00146 Rome, Italy
- ³⁹ DAPNIA/Service de Physique des Particules, CEA-Saclay, F-91191 Gif-sur-Yvette Cedex, France
- ⁴⁰ Instituto de Fisica de Cantabria (CSIC-UC), Avda. los Castros s/n, E-39006 Santander, Spain
- ⁴¹ Dipartimento di Fisica, Università degli Studi di Roma La Sapienza, Piazzale Aldo Moro 2, I-00185 Rome, Italy
- ⁴² Inst. for High Energy Physics, Serpukov P.O. Box 35, Protvino, (Moscow Region), Russian Federation
- ⁴³ J. Stefan Institute, Jamova 39, SI-1000 Ljubljana, Slovenia and Department of Astroparticle Physics, School of Environmental Sciences, Kostanjeviska 16a, Nova Gorica, SI-5000 Slovenia,
- and Department of Physics, University of Ljubljana, SI-1000 Ljubljana, Slovenia
- ⁴⁴ Fysikum, Stockholm University, Box 6730, S-113 85 Stockholm, Sweden ⁴⁵ Dipartimento di Figiga Sperimentola Università di Tagina and INEN V
- ⁴⁵ Dipartimento di Fisica Sperimentale, Università di Torino and INFN, Via P. Giuria 1, I-10125 Turin, Italy
- ⁴⁶ Dipartimento di Fisica, Università di Trieste and INFN, Via A. Valerio 2, I-34127 Trieste, Italy
- and Istituto di Fisica, Università di Udine, I-33100 Udine, Italy
- ⁴⁷ Univ. Federal do Rio de Janeiro, C.P. 68528 Cidade Univ., Ilha do Fundão BR-21945-970 Rio de Janeiro, Brazil
- ⁴⁸ Department of Radiation Sciences, University of Uppsala, P.O. Box 535, S-751 21 Uppsala, Sweden
- ⁴⁹ IFIC, Valencia-CSIC, and D.F.A.M.N., U. de Valencia, Avda. Dr. Moliner 50, E-46100 Burjassot (Valencia), Spain
- ⁵⁰ Institut für Hochenergiephysik, Österr. Akad. d. Wissensch., Nikolsdorfergasse 18, A-1050 Vienna, Austria
- ⁵¹ Inst. Nuclear Studies and University of Warsaw, Ul. Hoza 69, PL-00681 Warsaw, Poland
- ⁵² Fachbereich Physik, University of Wuppertal, Postfach 100 127, D-42097 Wuppertal, Germany
- ⁵³ On leave of absence from IHEP Serpukhov
- ⁵⁴ Now at University of Florida

Received: 30 October 1998 / Published online: 1 March 1999

Abstract. A search for unstable heavy fermions with the DELPHI detector at LEP is reported. Sequential and non-canonical leptons, as well as excited leptons and quarks, are considered. The data analysed correspond to an integrated luminosity of about 48 pb⁻¹ at an e⁺e⁻ centre-of-mass energy of 183 GeV and about 20 pb⁻¹ equally shared between the centre-of-mass energies of 172 GeV and 161 GeV. The search for pair-produced new leptons establishes 95% confidence level mass limits in the region between 70 GeV/ c^2 and 90 GeV/ c^2 , depending on the channel. The search for singly produced excited leptons and quarks establishes upper limits on the ratio of the coupling of the excited fermion to its mass (λ/m_{f^*}) as a function of the mass.

1 Introduction

It is widely believed that the standard model (SM), although extremely successful at the present energy scale, is not the final theory. Many possible extensions of the SM discussed in the literature [1] predict the existence of new fermions.

This paper reports a search for unstable exotic and excited leptons and for excited quarks in DELPHI at centreof-mass energies, \sqrt{s} , of 183 GeV, 172 GeV and 161 GeV. Partial results published by DELPHI at $\sqrt{s} = 161$ GeV can be found in [2]. The statistics correspond to an integrated luminosity of 47.7 pb⁻¹ at $\sqrt{s} = 183$ GeV, 10 pb⁻¹ at $\sqrt{s} = 172$ GeV and 10 pb⁻¹ at $\sqrt{s} = 161$ GeV.

The exotic leptons examined here belong to two classes: sequential and non-canonical. Sequential leptons have gauge quantum numbers identical to the SM leptons (as for instance the hypothetical heavy fourth-generation leptons [3]) while non-canonical leptons [4] have lefthanded (LH) and right-handed (RH) components transforming differently from those of SM leptons¹. Two types of non-canonical leptons are searched for: mirror leptons which have the opposite chiral properties of SM leptons, and vector leptons which have both LH and RH components as isodoublets. The production and decay modes of sequential and non-canonical leptons are discussed in Sects. 2.1 and 2.2 below.

Excited fermions (f^*) are expected in models with substructure in the fermionic sector. Following the simplest phenomenological models [5], excited fermions are assumed to have both spin and isospin 1/2 and to have both their LH and RH components in weak isodoublets (vector-like). Form factors and anomalous magnetic moments of excited leptons are not considered in the present analysis. The production and decay modes of excited leptons and quarks are discussed in Sect. 2.3.

Previous limits set by DELPHI and by other experiments can be found in [2,6,9] and [7] respectively.

This paper is organized as follows. In Sect. 2 the production and decay mechanisms of excited and exotic fermions (within the considered models) are discussed. In Sect. 3 the DELPHI detector and the used data samples are briefly described. The event selection and topological classification are discussed in Sect. 4, and the results are presented in Sects. 5 and 6.

¹ The designation exotic leptons is, for some authors, equivalent to non-canonical leptons, while for others, as in this paper, it encompasses both sequential and non-canonical leptons

2 Production and decay of unstable new fermions

The new fermions considered in this paper couple to the photon and/or to the W/Z gauge bosons, according to their internal quantum numbers and thus could be pairproduced at LEP. Single production in association with their SM partners is also possible but its rate depends on the ff^*V couplings, where V is a generic gauge boson $(V = \gamma, W, Z)$ [4]. Excited fermion masses up to \sqrt{s} can be probed through single production, depending on the scale Λ of the substructure (which determines the coupling). In the case of excited quarks only the single-production modes will be considered. For exotic leptons single production occurs because of their mixing with SM leptons. The mixing angles, severely restricted by data taken at LEP1 and in several low-energy experiments (in particular by the experimental absence of flavour-changing neutral currents), are constrained to be smaller than $\mathcal{O}(10^{-1})$ [8]. Given these limits and the present luminosities, exotic single lepton production is not relevant in most scenarios and will not be considered in the present paper.

In this paper new fermions are assumed to decay promptly (decay length shorter than about 1 cm). This constraint implies mixing angles greater than \mathcal{O} (10⁻⁵) for exotic leptons. The mean lifetime of excited fermions with masses above 20 GeV/ c^2 is predicted to be less than 10^{-15} s in all the cases studied.

2.1 Sequential leptons

In e⁺e⁻ collisions the pair production of heavy sequential leptons could proceed through s-channel γ and Z exchange for charged leptons (L⁺L⁻), while for neutral leptons (L⁰ $\overline{L^0}$) the γ -channel is absent. There is a t-channel W exchange diagram for L⁰ $\overline{L^0}$ which can be neglected, since this contribution involves the suppressed mixing with the first generation.

The cross-sections, given in [3], are essentially the SM cross-section for the second and third generations reduced by phase-space factors that are functions of the heavy lepton mass and of the lepton type.

Charged heavy leptons would decay through mixing into one of the lighter neutrinos or charged leptons and a W^{*} or a Z^{*} (for heavy lepton masses above $m_{\rm W}$ and $m_{\rm Z}$, the W or Z will be on-shell): L⁻ $\rightarrow \nu_{\ell}$ W^{*-} or L⁻ $\rightarrow \ell^{-}$ Z^{*}, ² where $\ell = e, \mu, \tau$.

In a similar way, neutral heavy leptons would be allowed to decay through mixing into an SM charged lepton or neutrino and a W^{*} or a Z^{*}: L⁰ $\rightarrow \ell^-$ W^{*+} or L⁰ $\rightarrow \nu_\ell Z^*$, where again $\ell = e, \mu, \tau$.

The decays into a W boson are largely dominant at the presently accessible masses $(m \sim m_{\rm W} < m_{\rm Z})$ and are the only ones taken into account.

Cascade decays involving L^- and L^0 were not considered, as in any circumstances the lower mass heavy lep-

ton should instead be detected in the corresponding direct production reaction.

Sequential neutrinos are assumed to be Dirac neutrinos in this analysis.

2.2 Non-canonical leptons

The non-canonical leptons considered in this paper (mirror and vector leptons) have the same electrical charge as, but different weak isospin from the corresponding SM leptons. Their pair production in e^+e^- collisions is thus similar to that of the sequential leptons discussed above but with different vector and axial couplings to the Z. Cross-sections are given in [4].

These new leptons mix with the SM leptons but the non-diagonal terms are negligible [8]. They would decay into massive gauge bosons plus their ordinary light partner. The decay modes of charged mirror and vector leptons (E_{ℓ}^{\pm}) are: $E_{\ell}^{-} \rightarrow \nu_{\ell} W^{*-}$; $E_{\ell}^{-} \rightarrow \ell^{-} Z^{*0}$. The decay modes of neutral mirror and vector leptons (N_{ℓ}) are: $N_{\ell} \rightarrow \ell^{-} W^{*+}$, $N_{\ell} \rightarrow \nu_{\ell} Z^{*0}$.

The decays into a Z boson have a low BR at the presently accessible masses $(m \sim m_{\rm W})$ and will not be considered.

As for sequential leptons, cascade decays involving E^- and N are also not taken into account.

2.3 Excited fermions

Pair production of charged excited fermions could proceed via s-channel γ and Z exchanges in e^+e^- collisions, while for excited neutrinos only Z exchange contributes. Although t-channel contributions are also possible, they correspond to double de-excitation, and give a negligible contribution to the overall production cross-section [5].

In the single-production mode, excited fermions could result from the s-channel γ and Z exchange. Important additional contributions from t-channel γ and Z exchange arise for excited electron production, while t-channel W exchange can be important for the excited electronic neutrino [5]. For the t-channel production process, the unexcited beam particle is emitted preferentially at low polar angle and often goes undetected in the beam pipe.

The effective electroweak Lagrangian [5] associated with magnetic transitions from excited fermions \mathbf{f}^* to ordinary fermions \mathbf{f} has the form

$$L_{\mathbf{f}\mathbf{f}^*} = \frac{1}{2\Lambda} \overline{f^*} \sigma^{\mu\nu} \left[gf \frac{\tau}{2} \mathbf{W}_{\mu\nu} + g' f' \frac{Y}{2} B_{\mu\nu} + g_s f_s \frac{\lambda}{2} \mathbf{G}_{\mu\nu} \right] f_{\mathrm{L}} + \mathrm{h.c.}$$

where Λ corresponds to the compositeness mass scale, the subscript L stands for left-handed, g, g' and g_s are the SM gauge coupling constants and the factors f, f'and f_s are weight factors associated with the three gauge groups (SU(2) × U(1) × SU(3)). The meaning of these couplings and a more extensive discussion of the effective Lagrangian can be found in [5]. With the assumption

 $^{^{2}}$ In all cases the corresponding decays of the antiparticles are also implied

Table 1. Predicted branching ratios in % for excited lepton decays (upper part for excited charged leptons, lower part for excited neutrinos)

Decay	$M = 80 \mathrm{GeV}/c^2$		$= 80 \mathrm{GeV}/c^2$ $M = 170 \mathrm{GeV}/c^2$	
channel	f = f'	f = -f'	f = f'	f = -f'
$\ell^* \to \ell \gamma$	100	0	37	0
$\ell^* \to \ell Z$	0	0	9	36
$\ell^* \to \nu W$	0	100	54	64
$\nu^* \to \nu \gamma$	0	100	0	37
$\nu^* \to \nu Z$	0	0	36	9
$\nu^* \to \ell W$	100	0	64	54

 $|f| = |f'| = |f_s|$, or assuming that only one of the constants f is non-negligible, the cross-section depends simply on the parameter f/Λ , which is related to the excited fermion mass according to $f/\Lambda = \sqrt{2}\lambda/m_{\rm f^*}$, where λ is the coupling of the excited fermion.

Excited fermions can decay by radiating a γ , Z or W. For excited quarks, the gluon radiation transition is also possible, becoming in general the most important decay mode. The decay branching ratios are functions of the f, f' and f_s coupling parameters of the model. Table 1 shows the excited leptons' decay branching ratios for some relevant values of f and f', and for chosen excited lepton masses.

For charged excited leptons, the electromagnetic radiative decay is forbidden if f = -f', and the decay then proceeds through the Z and W bosons. However, if f = +f', the electromagnetic radiative decay branching ratio is close to 100% for m_{ℓ^*} below m_W . It decreases above the W threshold, reaching a value of 37% for $m_{\ell^*} =$ $170 \text{ GeV}/c^2$.

For excited neutrinos, the situation is reversed, so that the electromagnetic partial decay width is zero if f = +f'. However, there is a significant contribution to the total decay width from the electromagnetic radiative decay if $f \neq f'$, even if the difference f - f' is much smaller than f itself.

In the case of excited quarks, the gluon radiation decay mode in general accounts for more than 80% of the visible width.

The process $e^+e^- \rightarrow \gamma\gamma(\gamma)$ can be used to probe compositeness at LEP and thus complement the excited electron direct searches for the mass region above the kinematical threshold. In fact, the contribution of the diagram mediated by a virtual excited electron to the $\gamma\gamma$ production cross-section would lead to a modification of the angular distribution. This effect depends on the excited electron mass m_{e^*} and on the ee^{*} γ coupling, λ .

2.4 Final state topologies

Many topologies could result from the decay of unstable heavy fermions. The different possible production and decay modes are schematically shown in Table 2. The possi-

Table 2. Production and decay modes of heavy fermions considered in this analysis. The upper diagrams correspond to single production of excited leptons (ℓ^*, ν^*) and quarks (q^*) , and the lower diagrams to pair production of excited leptons (ℓ^*, ν^*) , sequential leptons (L^{\pm}, L^0) , and non-canonical leptons (E_i, N_i) . The decay products are charged and neutral leptons (ℓ, ν) , photons (γ) , jets (j) and gauge bosons (γ, W, Z, g)

4	$\ell \ell^*$	$\ell \ \ell^*$			$\ell \ \ell^*$		
	$\hookrightarrow \ell \ \gamma$	\hookrightarrow	νW		\hookrightarrow	ℓZ	
			\hookrightarrow	$\cdot j j$		\hookrightarrow	j j
				$\ell \nu$			$\ell \ell$
							νν
1	νν*	$\nu \ \nu^*$			$\nu \ \nu^*$		
	$\hookrightarrow \nu \ \gamma$	\hookrightarrow	ℓW		\hookrightarrow	νZ	
			\hookrightarrow	$\cdot j j$		\hookrightarrow	j j
				$\ell \nu$			$\ell \ell$
Q	$q q^*$	$q q^*$					
	$\hookrightarrow q \ \gamma$	\hookrightarrow	$q \ g$				
	$\ell^* \ \ell^*$			L^+	$(E) L^{-}$	$^{-}(E)$	
γ	$\ell \hookleftarrow \hookrightarrow$	$\ell \gamma$	$W \iota$	<i>'</i> ↔	د	\hookrightarrow	νW
W	$\nu \hookleftarrow \hookrightarrow$	νW					
	$ u^* \ \overline{\nu}^* $			$L^0($	$(N) \overline{L}^{0}$	O(N)	
γ	$\nu \hookleftarrow \hookrightarrow$	$ u \gamma$	$W \ell$. +	_	\hookrightarrow	$\ell \ W$
W	$\ell \leftrightarrow \hookrightarrow$	ℓW					

ble final states involve isolated leptons, isolated photons, jets, missing energy and missing momentum.

In this analysis, the topologies are classified as *leptonic* if they result from radiative decays of the heavy leptons or from decays into W or Z bosons that decay exclusively into leptons, and are classified as *hadronic* otherwise.

Events can be characterized by the number of jets and the number of isolated leptons and photons as defined by the reconstruction. The different topologies will be referred to as xijk according to the following rule: x is hor ℓ for hadronic or leptonic topologies and i is the number of jets, j is the number of isolated leptons and k is the number of isolated photons. As an example, h210 is a hadronic topology with two jets and one isolated lepton.

The criteria for selecting isolated particles and jet clustering are explained in Sect. 4.1, both for *hadronic* and *leptonic* events. As will be seen, in the case of the *leptonic* events all charged particles are included in the jets and the concept of isolated leptons is not used.

Table 3 shows the relevant topologies for the different production and decay channels. The topologies in brackets do not correspond directly to the physical final state but are often the observed ones. They become particularly important whenever there are particles produced with very low momentum or at small angles to the beam.

Only the topologies that will be considered in this analysis are indicated in the table. Thus in the pair-production modes with both heavy leptons decaying into W bosons the topologies corresponding to the purely leptonic de-

Table 3. Observable topologies corresponding to the different production and decay modes of unstable heavy fermions

	Topologies				
Channel	Single production	Pair production			
${\rm L}^{\pm} \rightarrow \nu {\rm W}$	-	h210, h400			
$L^0 \to \ell W$	-	h230~(h220),~h420			
$E_i \rightarrow \nu_i W$	-	h210, h400			
$\mathbf{N}_i \to \ell_i \mathbf{W}$	-	h230~(h220),~h420			
$\ell^* \to \ell \gamma$	$\ell 201(\ell 101)$	$\ell 202$			
$\ell^* \to \nu W$	$h210~(h200),~\ell200$	h210, h400			
$\ell^* \to \ell Z$	$h220~(h210),~\ell400$				
$\nu^* \to \nu \gamma$	$\ell 001$	$\ell 002$			
$\nu^* \to \ell W$	$h210~(h200), \ell200$	h230~(h220),~h420			
$\nu^* \to \nu Z$	$h200, \ell 200$				
$\mathbf{q}^* \to \mathbf{q} \gamma$	$h201 \ (h101)$				
$q^* \to qg$	h300	—			
${\rm e^+e^-} \to \gamma\gamma$	la	002			

cays of the WW pair are not considered, due to their low branching ratio.

Single and double photon final states ($\ell 001$ and $\ell 002$ topologies) arise in the case of radiatively decaying excited neutrinos. For these topologies, the analyses presented in [10] are used.

3 The DELPHI detector and the data samples

A detailed description of the DELPHI detector and of its performance can be found in [11]. This analysis relies both on the charged particle detection provided by the tracking system and on the neutral cluster detection provided by the electromagnetic and hadronic calorimeters.

The main tracking detector of DELPHI is the time projection chamber, which covers the angular range $20^{\circ} < \theta < 160^{\circ}$, where θ is the polar angle defined with respect to the beam direction. Other detectors contributing to the track reconstruction are the vertex detector (VD), the inner and outer detectors and the forward chambers. The best momentum resolution obtained for 45 GeV/c muons is $\sigma(1/p) = 0.57 \times 10^{-3} (\text{GeV}/c)^{-1}$. The VD consists of three cylindrical layers of silicon strip detectors, each layer covering the full azimuthal angle.

Electromagnetic shower reconstruction is performed in DELPHI using the barrel and the forward electromagnetic calorimeters, including the STIC (small angle tile calorimeter), the DELPHI luminosity monitor. The energy resolutions of the barrel and forward electromagnetic calorimeters are parameterized respectively as $\sigma(E)/E = 0.043 \oplus 0.32/\sqrt{E}$ and $\sigma(E)/E = 0.03 \oplus 0.12/\sqrt{E} \oplus 0.11/E$, where E is expressed in GeV and the symbol ' \oplus ' implies addition in quadrature. The hadron calorimeter covers both the barrel and forward regions. It has an energy resolution of $\sigma(E)/E = 0.21 \oplus 1.12/\sqrt{E}$ in the barrel.

Photon detection in the region between the barrel and the forward electromagnetic calorimeters (polar angles around 40° and 140°) is achieved using the information of a set of lead/scintillator counters (40° taggers). The efficiency of the taggers was checked with Bhabha events and found to be greater than 95%.

Finally, muons are identified by their penetration through the iron yoke of the hadron calorimeter to drift chambers covering both the barrel and the forward region of the detector. The barrel region is equipped with three layers of drift chambers, while the end caps contain two planes. One surrounding layer of streamer tubes completes the coverage between the two regions.

The effects of experimental resolution, both on the signals and on backgrounds, were studied by generating Monte Carlo events for the possible signals and for the SM processes, and passing them through the full DEL-PHI simulation and reconstruction chain. Bhabha events were generated with the Berends, Hollik and Kleiss generator [12], while $e^+e^- \rightarrow Z\gamma$ events were generated with PYTHIA [13] and KORALZ [14]. PYTHIA was also used for the following processes: $e^+e^- \rightarrow WW$, $e^+e^- \rightarrow We\nu$, $\mathrm{e^+e^-}$ \rightarrow ZZ and $\mathrm{e^+e^-}$ \rightarrow Zee. In all four-fermion channels, studies with the EXCALIBUR generator [15] were also performed. The two-photon (" $\gamma\gamma$ ") physics events were generated according to the TWOGAM [16] generator for quark channels and the Berends, Daverveldt and Kleiss generator [17] for the electron, muon and tau channels, and also for the quark parton model giving hadrons. Compton-like final states originating from an $e\gamma$ collision, (with a missing electron in the beam pipe), referred to as Compton events, were generated according to [18], and $e^+e^- \rightarrow \gamma\gamma$ events according to [19].

Single and pair excited lepton events and single excited quark events were generated according to the cross-sections defined in [5], involving γ and Z exchange. Pair production of sequential leptons and non-canonical leptons was generated according to the cross-sections given in [3] and [4]. The hadronization and decay processes were simulated by JETSET 7.4 [13]. The initial state radiation effect was included at the level of the generator for single production, while for pair production it was taken into account in the total cross-section. All the expected decay modes were included in the simulation.

4 Event selection

The event selection was performed in three stages. In the first level, very general selection criteria were applied and the events were classified according to the topology scheme described above. In the second level, differing selection criteria were applied to each topology. Finally, whenever possible, event flavour tagging was performed, based on the identification of the final-state leptons and on other (topology-dependent) characteristics of the event. Details on each selection level are given below.

4.1 Basic event selection

The basic event selection and classification was as follows. Charged particles were considered only if they had momentum greater than $0.1 \,\text{GeV}/c$ and impact parameters in the transverse plane and in the beam direction below 4 cm and 10 cm respectively. Neutral clusters were defined as energy depositions in the calorimeters unassociated with charged particle tracks. All neutrals of energy above 100 MeV were selected.

Visible energy greater than $0.2\sqrt{s}$ in the polar angle region between 20° and 160° was required, including at least one particle with energy greater than 5 GeV. Energetic visible particles are expected in all the relevant topologies. Close to the kinematical limit, these particles are produced isotropically. In this way the ' $\gamma\gamma$ ' background was drastically suppressed since most of the energy in such events is either detected at low polar angles or undetected in the beam pipe.

Events with measured charged or neutral particles having energy greater than \sqrt{s} were rejected. In addition, at least one charged particle in the polar angle region between 25° and 155° with associated hits in the vertex detector was required. This criterion is useful in rejecting cosmic ray background.

Events with at least six detected charged particles were selected for the *hadronic* topologies, and those with not more than five for the *leptonic* topologies.

Charged particles were considered isolated if, in a double cone centred on their track with internal and external half angles of 5° and 25°, the total energy associated to charged and neutral particles was below 1 GeV and 2 GeV respectively. The energy of the particle was redefined as the sum of the energies contained inside the inner cone. This energy was required to be greater than 4 GeV. In all *hadronic* topologies with isolated leptons, these were required to have associated hits inside a 2° cone in at least two layers of the vertex detector.

Isolated charged particles with an associated electromagnetic energy greater than 20% of their measured momentum were loosely identified as electrons. In *hadronic* topologies, they were also required to have an associated hadronic energy lower than 15% of their measured momentum. Isolated particles were classified as muons by requiring an electromagnetic energy lower than 20% of their measured momentum and at least one associated hit in the muon chambers.

In both hadronic and leptonic topologies, energy clusters in the electromagnetic calorimeters were considered to be due to photons if there were no tracks associated to them and there were no hits inside a 2° cone in more than one layer of the vertex detector and if at least 90% of any hadronic energy was deposited in the first layer of the hadron calorimeter.

Photons were considered to be isolated if, in a double cone centred on the cluster and having internal and external half angles of 5° and 15°, the total energy deposited was less than 1 GeV. The energy of the photon was redefined as the sum of the energies of all the particles inside the inner cone and no charged particles above 250 MeV/c were allowed inside this cone. The photon energy had to be greater than 5 GeV. No recovery of converted photons was attempted. In all the studied topologies, photons were required to be above 10° in polar angle. In addition, for the *leptonic* topologies the most energetic photon in the event was required to have an energy greater than 10 GeV.

The search for jets in the selected events was performed with the Durham jet algorithm [20]. In this algorithm, a resolution variable

$$y_{ij} = 2 \cdot \frac{\min(E_i^2, E_j^2)}{E_{\text{vis}}^2} \cdot (1 - \cos \theta_{ij})$$

is computed for all pairs of particles. $E_{i,j}$ are the energies of the particles, θ_{ij} is their opening angle, and E_{vis} is the visible energy in the event. The pair for which y_{ij} is smallest is replaced by a pseudoparticle with four-momentum equal to the sum of their four-momenta. In this analysis, the algorithm is used in two different ways:

- the procedure is iterated until all pseudo-particle pairs have y_{ij} larger than a certain y_{cut} value. A cut-off value of $y_{cut} = 0.003$ was used. This relatively low value of y_{cut} is well suited for topologies with many jets.
- the procedure is iterated until all particles are clustered into a certain pre-defined number of jets (N_{jets}) . In this case the values of y_{cut} at the last iteration, $y_{cut(N_{jets}+1\rightarrow N_{jets})}$, as well as $y_{cut(N_{jets}\rightarrow N_{jets}-1)}$, characterize the event topology.

For hadronic events, all neutral and charged particles except isolated leptons and photons were included in the jets. The algorithm was applied four times, requiring $N_{\rm jets} = 1, 2, 3$ and 4. In order to increase the purity of the two-jet event sample, only events with $y_{cut(3\rightarrow2)} < 0.06$ and $y_{cut(2\rightarrow1)} > 0.001$ were kept. Similarly, for the three-jet events the $y_{\rm cut}$ variables were constrained to $y_{cut(3\rightarrow2)} > 0.003$ and $y_{cut(4\rightarrow3)} < 0.001$.

For the *leptonic* events, only the isolated photons were left out of the jets. Charged particles were not treated as isolated objects, but clustered into jets referred to as 'low multiplicity' jets or 'leptonic' jets. This allows for the fact that taus can decay into several charged and neutral particles, and electrons can be accompanied by other electrons and photons due to interactions with matter. In this case the algorithm was applied with $y_{\rm cut} = 0.003$. Whenever the resulting number of jets was lower than the number of isolated leptons previously found $(N_{\rm lept})$ the algorithm was applied once more imposing $N_{\rm jets} = N_{\rm lept}$.

The jets in *leptonic* events were loosely identified as electrons or muons according to the criteria described for isolated leptons. For a jet to be identified as a muon, it was also required not to contain more than two tracks.

Jets were classified as charged if they contained at least one charged particle. In the case of the *hadronic* (*leptonic*) topologies, only events with all jets classified as charged and with axes in the polar region between 20° (25°) and 160° (155°) were retained.

4.2 Selected hadronic events

4.2.1 Single-production topologies

In hadronic events from single heavy lepton production, the jets originate from the decay of a W or a Z which is not produced at rest. The candidates must have two charged jets with high acollinearity (A_{col}^{jj}) and acoplanarity (A_{cop}^{jj}) ³, and the two-jet system must have a high mass (M_{ij}) and a high momentum (P_{jj}) . The main backgrounds for these topologies are $e^+e^- \rightarrow q\bar{q}(\gamma)$ events, including radiative returns to the Z ($e^+e^- \rightarrow Z\gamma$) where the photon was lost in the beam pipe, and semileptonic decays of W pairs. In the first case the events are characterized by two acollinear jets. In addition, radiative return events have a high missing momentum (p) at low polar angle (θ) . The semileptonic WW events are characterized by the fact that the mass recoiling against the two-jet system $(M_{\rm R})$ should be close to the W mass, which is not true for the signal. Fully hadronic WW event rejection can be achieved by cutting tighter in the event topology variable $y_{cut(3\rightarrow 2)}$.

Hadronic events from single excited quark production are characterized by the presence of three jets (h300) in the case of the decay through the gluon and by one energetic photon with a large isolation angle (A_{iso}^{γ}) and two jets (h201) in the case of the electromagnetic radiative decay. The three-jet topologies were selected using the event topology variable $y_{cut(3\rightarrow 2)}$ and the minimum angle between jets, $\min(A^{jj})$. The photon is expected to have a rather large energy (E_{γ}) and an isotropic polar angle distribution (θ_{γ}) . The main backgrounds for these topologies are $e^+e^- \rightarrow q\overline{q}(\gamma)$ events and hadronic decays of W pairs. Near the kinematic limit the spectator quark is essentially produced at rest and the observed topologies are then h200 and h101. While the h101 corresponds to a very clear signature, in the h200 the SM $q\bar{q}$ events constitute an enormous and irreducible background.

In order to improve the estimation of the momentum and energy of the jets, a kinematic constrained fit was applied to the selected events. The constraints imposed depend on the particular final state being studied. In several of the relevant hadronic final states, jet pairs come from the decay of W or Z bosons. Therefore, the invariant mass of the two-jet system can be required to be either $m_{\rm W}$ or $m_{\rm Z}$. Since the h200 and h210 topologies can arise from both the W and the Z channels (see Tables 2 and 3) the fit was performed twice for these topologies, using $m_{\rm W}$ and $m_{\rm Z}$. If there are no undetected particles, energy and momentum conservation can be imposed. This is the case for the topologies with isolated photons and for the h300topology (4C fit). For the h220 topology the fit was performed both requiring only the invariant mass of the twojet system to be $m_{\rm Z}$ (1C) and imposing the additional constraint of energy-momentum conservation (5C). The input quantities for the fit are basically the measured energies and momenta of the objects (particles or jets). Lagrange multipliers are used to make a constrained fit to both the energies and the directions of the jets and isolated particles. The fit requires a χ^2 value to be optimized, subject to the given constraints on the reconstructed final-state objects. The details of the fitting procedure, including the errors on the input variables, can be found in [21].

The main selection criteria for the different topologies are summarized in Table 4. The number of constraints imposed for each topology is also given in the table. In all cases, only events with a χ^2 per degree of freedom lower than 5 were retained. Whenever a topology was relevant for more than one search channel, some of the selection criteria could vary from one case to the other. This is indicated in Table 4 for the recoil mass cut in the case of the h200 and h210 topologies.

The selection criteria allow quite an efficient background rejection. The cut values were tuned for each topology in order to optimize the signal-to-noise ratio. For the h200 topology, events with signals in more than two 40° taggers inside a 20° cone centred on the direction of the missing momentum were rejected. This criterion is useful in rejecting $q\bar{q}\gamma$ events in which the photon was lost in the region between the electromagnetic calorimeters.

In all the topologies with two jets in the final state, events were required to have a charged multiplicity of at least eight.

4.2.2 Pair-production topologies

The relevant topologies for the pair production of charged heavy leptons can have two jets and one lepton or four jets, resulting from the decay of the two Ws (see Table 2). As mentioned, fully leptonic decay modes, with their rather small branching ratios, will not be considered in this analysis. The main topologies are thus h210 and h400.

In the case of neutral heavy leptons, two additional charged leptons are present in the final state, and the main topologies are, thus, h230 and h420. All *hadronic* events with at least two isolated leptons found were considered.

The additional final-state leptons present in signal events for neutral heavy lepton production constitute a rather clear signature. In contrast, for the charged heavy lepton search channels there is a nearly irreducible background from WW events. Signal events are characterized by the presence of two additional neutrinos, seen as additional missing energy. The missing momentum will in general be neither forward nor aligned with the directions of the jets. Thus, missing energy ($\not E$) and transverse missing momentum ($\not p_T$) are expected and the energy in a 15° cone around the direction of the missing momentum ($E_{\rm mis}^{15}$) will be low.

In the final-state topology with no isolated leptons (h400), $qq(\gamma)$ background can be rejected using the y_{cut} variables to select four-jet events. In this four-jet topology, the two W candidates (i.e. the two jet pairs supposed to result from the decay of the W bosons) were found by trying all the possible combinations and choosing the one for which the jet-jet invariant masses best reproduce the W mass. The angle between the two W candidates (A^{WW}) is expected to be close to 180° for the WW background

 $^{^{3}\,}$ The acoplanarity is defined as the acollinearity in the plane perpendicular to the beam

		Selection variables		
Topology	Angles	Masses	Other criteria	Fit
h300	$\min(A^{jj}) > 40^{\circ}$			$4\mathrm{C}$
h200	$A_{\rm col}^{jj} > 40^{\circ}$	$M_{jj} \in [40, 100] \mathrm{GeV}/c^2$	$y_{cut(3\to 2)} < 0.01$	$1\mathrm{C}$
	$A_{\rm cop}^{jj} > 25^{\circ}$	$M_{\rm R} < 60 {\rm GeV}/c^2$ if W	$p > 0.11 \sqrt{s}$	
	$\theta > 25^{\circ}$	$M_{\rm R} < 75 {\rm GeV}/c^2$ if Z		
h210	$A_{\rm col}^{jj} > 30^{\circ}$	$M_{jj} > 40 \mathrm{GeV}/c^2$		$1\mathrm{C}$
	$A_{\rm cop}^{jj} > 15^{\circ}$	$M_{\rm R} < 60 {\rm GeV}/c^2$ if W		
	$\theta > 20^{\circ}$	$M_{\rm R} < 75 {\rm GeV}/c^2$ if Z		
h220	$A_{\rm col}^{jj} > 20^{\circ}$			$5\mathrm{C}$
	$A_{\rm cop}^{jj} > 10^{\circ}$			$1\mathrm{C}$
	$\theta > 20^{\circ}$			
h201	$A_{\rm iso}^{\gamma} > 25^{\circ}$		$E_{\gamma} > 20 \mathrm{GeV}$	$4\mathrm{C}$
	$\theta_{\gamma} > 40^{\circ}$			
h101	$A_{\rm col}^{j\gamma} < 30^{\circ}$		$E_{\gamma} > 30 \mathrm{GeV}$	$4\mathrm{C}$
	$\theta_{\gamma} > 40^{\circ}$			

Table 4. Selection criteria for single-production hadronic topologies. The notation for the topologies is the one defined in Sect. 2.4

and lower for the signal, due to the presence of the two additional neutrinos. In the final state with one isolated lepton (h210), it is also required that the lepton is well isolated (A_{lept}^{iso}) . The selection criteria applied in the search for both neutral and charged pair-produced heavy leptons are summarized in Table 5.

4.3 Selected leptonic events

Events classified as leptonic can originate from radiative decays of heavy leptons, in which case there will be photons in the final state, or from decays into W or Z bosons decaying into leptons, in which case there will be only leptonic jets involved (see Tables 2 and 3). The two analyses are quite different and will be treated separately.

4.3.1 Leptonic events without isolated photons

The topologies considered in this section are $\ell 200$, two low multiplicity jets only, and $\ell 400$, four low multiplicity jets. As mentioned, they arise whenever there are W or Z bosons decaying leptonically. Since these topologies arise only in single-production modes, they have to be considered in the search for excited leptons only.

$\ell 200$ topology

The signal events are characterized by the presence of two acoplanar leptonic jets and missing energy. The background for this topology comes essentially from $e^+e^- \rightarrow \ell^+\ell^-(\gamma)$ processes, in particular Bhabha events where the photon is lost, and from leptonic decays of W pairs. In the WW background events, both the leptonic jets come from W decays, having a large momentum. The general selection criteria were the following: $-A_{\rm col} > 10^{\circ},$

$$-A_{\rm cop} > 10^{\circ},$$

$$- p > 0.11\sqrt{s}$$

 $-\dot{\theta} > 30^{\circ}$ for both leptonic jets.

As seen in Table 3, the topology ℓ 200 can arise in several different channels. In addition to the general selection criteria for the topology, a different specific cut was included for each decay channel. This cut depends on the origin of the leptonic jets present in the final state. They can be spectator leptons produced together with the heavy one, products of the decay of the heavy lepton or products of the decay of a W or Z boson.

If the decaying excited lepton is charged, $\ell \ell^* \rightarrow (\ell \nu W, \ell \ell Z) \rightarrow \ell \ell \nu \nu$, the lower energy leptonic jet is expected to be the spectator lepton and the momentum of the least energetic charged jet was required to be lower than $0.11\sqrt{s}$.

For excited neutrinos, in the case of the decay via a W $(\nu\nu^* \rightarrow \nu\ell W \rightarrow \ell\ell\nu\nu)$ the mass recoiling against one of the two leptonic jets was required to be in the W mass region $(70 \text{ GeV}/c^2 < m < 110 \text{ GeV}/c^2)$, while in the case of the decays via a Z $(\nu\nu^* \rightarrow \nu\nu Z \rightarrow \nu\nu\ell\ell)$ the invariant mass of the two leptonic jets had to be between $80 \text{ GeV}/c^2$ and $100 \text{ GeV}/c^2$.

$\ell 400$ topology

This topology can arise in the case of a singly produced charged excited lepton decaying via a Z boson. For signal events, two of the leptonic jets result from the Z decay and thus have a large invariant mass, while the second pair of leptonic jets has in general a low invariant mass.

The background for this topology comes from fourfermion processes. In this analysis it was required that at least one of the leptonic jets had been previously identi-

Heavy		Selection variables					
lepton	Topology	Leptons	$y_{ m cut}$	Missing	Other criteria		
Neutral	h230 & h420	$N_{\rm lept} \ge 2$	$y_{cut(2\to1)} > 0.03$	$\theta > 20^{\circ}$			
Charged	h210	$N_{\rm lept} > 0$		$\theta > 25^{\circ}$ $E > 0.5\sqrt{s}$ $\psi_T > 10 \mathrm{GeV}/c$	$E_{\rm mis}^{15} < 0.5$ $A_{\rm lept}^{\rm iso} > 50^{\circ}$		
	<i>h</i> 400	$N_{\rm lept} = 0$	$\begin{array}{l} y_{cut(3\to2)} > 0.03 \\ y_{cut(4\to3)} > 0.003 \end{array}$	$ \begin{aligned} \theta' &> 30^{\circ} \\ E &> 0.3\sqrt{s} \end{aligned} $	$\begin{array}{l} A^{\rm WW} < 140^{\circ} \\ p / \not \!$		

 Table 5. Selection criteria for pair-production hadronic topologie

Table 6. Selection criteria for leptonic topologies with isolated photons. The topologies below the double line correspond to the pair production

	S	election variab	oles
Topology	Jet variables	Photon	Other
		variables	
$\ell 201 \text{ e}$	$p_{jet_1} > 10{\rm GeV}/c$	$\theta_{\gamma} > 40^{\circ}$	
$\ell 201~\mu$			
$\ell 201~\tau$		$\theta_{\gamma} > 20^{\circ}$	
$\ell 101$ e		$E_{\gamma} > 0.22 \sqrt{s}$	$100^\circ < A^{j\gamma} < 179^\circ$
$\ell 101~\mu$	$p_{\rm jet} > 10{\rm GeV}/c$	$\theta_{\gamma} > 40^{\circ}$	
$\ell 101~\tau$			$100^\circ < A^{j\gamma} < 179^\circ$
$\ell 202$ e	$p_{jet_1} > 10{\rm GeV}/c$		$\varDelta m_{\ell\gamma} < 15{\rm GeV}/c^2$
$\ell 202~\mu$	$\mathrm{p_{jet_2}} > 10\mathrm{GeV}/c$		$\varDelta m_{\ell\gamma} < 10 {\rm GeV}/c^2$
$\ell 202~\tau$			$\varDelta m_{\ell\gamma} < 20{\rm GeV}/c^2$

fied as an isolated lepton (see Sect. 4.1) to avoid hadronic contamination.

4.3.2 Leptonic events with isolated photons

Final states resulting from singly produced charged excited leptons decaying radiatively are characterized by an energetic photon (E_{γ}) in the central region of the detector and two low multiplicity jets (ℓ 201 topology). Near the kinematic limit one of these jets will not be observed due to its low momentum (ℓ 101 topology). This final-state topology is particularly relevant when the t-channel crosssection dominates (e^{*} single production) and the spectator lepton is frequently lost in the beam pipe.

The main background for the $\ell 201$ topology comes from $e^+e^- \rightarrow \ell^+\ell^-$ radiative events. Events having a photon emitted at very low polar angle (θ_{γ}) or with low energy are easily eliminated. However, events with a hard isolated photon constitute an irreducible background.

For the $\ell 101$ topology, the background comes from Bhabha events where one electron was lost or misidentified as a photon, and from Compton events. In Bhabha events, there are two essentially back-to-back particles in the forward regions of the detector, i.e. the jet-photon space angle $(A^{j\gamma})$ is around 180°. In Compton events the charged jet and the photon are acollinear and there is a large amount of energy deposited at relatively low polar angles.

Final states resulting from pair-produced charged excited leptons decaying radiatively are characterized by the presence of two leptonic jets and two hard photons in the detector. Possible background comes from doubly radiative $e^+e^- \rightarrow \ell^+\ell^-$ events. In signal events there must be two lepton-photon combinations with compatible invariant masses, which correspond to the excited lepton invariant mass. The relevant variable is the minimum of the lepton-photon invariant mass differences: $\Delta m_{\ell\gamma} = \min(|m_{\ell 1\gamma 1} - m_{\ell 2\gamma 2}|, |m_{\ell 1\gamma 2} - m_{\ell 2\gamma 1}|).$

In three- or four-body topologies, the energies can be rescaled by imposing energy and momentum conservation and using just the polar and azimuthal angles, which are well measured in the detector. This procedure can significantly improve the energy resolution. The compatibility of the momenta calculated from the angles with the measured momenta was quantified on a χ^2 basis⁴. For two-body topologies, the same method can be applied assuming the presence of a third particle along the beam direction.

Only events with $\chi^2 < 5$ either for photons or for charged particles were kept. The fact that the condition $\chi^2 < 5$ was not applied simultaneously to the photons and to the charged particles allows events in the electron and muon channels with photons near the boundaries of the calorimeter modules (where electromagnetic energy can be badly reconstructed) to be kept. The rescaling procedure can also be applied to the tau channel because the charged decay products nearly follow the direction of the primary tau. However, due to the neutrinos, the rescaled momenta of the charged jets are expected to be substantially different from the measured ones. This can be used in the tau lepton identification through a cut $\chi^2_{charged} > 5$. In addition to this criteria, the events selected in three-body topologies were checked for their coplanarity (the sum of

⁴ The χ^2 parameter was defined separately for charged jets $(\chi^2_{\text{charged}})$ and photons $(\chi^2_{\text{photons}})$ as $\chi^2 = \frac{1}{n} \sum_{i=1,n} \left[(p_i^{\text{calc}} - p_i^{\text{meas}}) / \sigma_i \right]^2$ where *n* is the number of measured particles, p_i^{meas} are the measured momenta or energies and p_i^{calc} are the momenta calculated from the kinematic constraints. σ_i , the quadratic sum of the errors on p_i^{calc} and p_i^{meas} , is defined in [9]

the angles between the particles had to be greater than 355°).

The backgrounds and efficiencies depend significantly on the flavour of the final-state leptons involved in these topologies. Thus, different selection criteria are used for the different flavours. The main selection criteria are summarized in Table 6.

For the $\ell 101$ topology, an additional cut was applied in the electron channel: events that have a rescaled momentum greater than $0.18\sqrt{s}$ assigned to the particle lost along the beam direction were rejected. This criterion is useful to eliminate Compton events.

4.4 Events with photons only

Neutral excited leptons can give rise to single or double photon events. Thus, excited neutrinos produced in pairs and decaying radiatively to an ordinary neutrino would be tagged through the $\ell 002$ topology and those produced singly would be detected through the $\ell 001$ topology. For these topologies, the analyses described in [10] are used.

The SM processes constituting the background to both topologies are essentially quantum electrodynamics (QED) $e^+e^- \rightarrow \gamma\gamma$, $e^+e^- \rightarrow Z\gamma(\gamma)$ with $Z \rightarrow \nu\nu$, radiative Bhabhas and Compton events.

In order to reduce drastically the Bhabha and Compton background, single gamma events were required to have polar angles above 45° and no other electromagnetic energy deposition was allowed out of a 20° cone. Furthermore, it was required that the photons had a line of flight compatible within 15° with the shower direction reconstructed by the HPC calorimeter. This criterion and an additional selection based on the HCAL were applied to veto cosmics.

The two-photon sample was selected requiring at least two photons satisfying the following criteria:

- Energy greater than 25% of the centre-of-mass energy in the polar region between 25° and 155° .
- At least three HPC layers with more than 5% of the total electromagnetic energy, for HPC energy depositions not pointing to the ϕ intermodular zones.

Furthermore, the hadronic energy was required to be less than 15% of the total deposited energy unless the photon fell in the HPC ϕ cracks, in which case it was required that the HCAL first layer energy deposition was greater than 90% of the total hadronic energy.

The $\gamma\gamma$ sample was enriched through the recovery of photons converted after the VD. The number of converted photons was limited to one per event and their recovery was performed in a slightly reduced geometrical acceptance ($\theta > 30^{\circ}$), in order to keep a high level of background rejection. A converted photon was defined as an energy deposition associated to a charged particle track and with no VD track elements within 2° and 6° for the barrel ($\theta > 40^{\circ}$) and the forward ($\theta < 35^{\circ}$) regions, respectively. A VD track element was defined by at least two $R\phi$ hits on different layers within a tolerance of 0.5°.

4.5 Event flavour identification

The event flavour, in the hadronic topologies with isolated leptons, was tagged by loosely identifying the leptons according to the criteria described in Sect. 4.1: in the h210 topology, events were tagged as electronic (muonic) events if the final-state lepton was identified as an electron (muon) and in h220 if one of the final-state leptons was identified as an electron (muon) and the other one was not identified as a muon (electron). In the tau channel, the momentum of the isolated lepton is expected to be lower than for the other leptonic flavours. For the h220topology the lower energy lepton is expected to be the spectator lepton produced together with the excited one and in the tau channel it was required that $p_{\ell} < 0.11\sqrt{s}$. The same is true for the h210 topology when it arises from the W decay of a charged excited lepton ($\ell \ell^* \to \ell \nu W$). In other cases, such as for neutral excited leptons, the finalstate lepton can be more energetic and in the tau channel it was required that $p_{\ell} < 0.22\sqrt{s}$.

In the topologies corresponding to the pair production of neutral heavy leptons, all events with more than two isolated leptons in the final state were kept. If only two leptons were present, events were kept as candidates in the electron (muon) channel if both leptons were identified as such.

The flavour identification for leptonic topologies was performed using the leptonic jet identification (see Sect. 4.1) and, whenever possible, the comparison between the measured momenta and the momenta computed using the rescaling procedure (see Sect. 4.3.2).

In the leptonic topologies with no isolated photons, the rescaling procedure was not applied, since there are always at least two neutrinos involved. There is also at least one charged jet coming from the decay of a W or Z boson and containing no relevant flavour information. Events were classified as electron or muon events whenever the lowest energy jet was identified as such. All events were kept in the tau channel.

In the topologies involving isolated photons, since there are no missing particles or there is only one particle lost along the beam pipe, the momenta can be computed imposing energy–momentum conservation. Events were kept as candidates in the electron (muon) channel if at least one of the jets was identified as an electron (muon) and no jets were identified as muons (electrons) and if $\chi^2_{charged} < 5$. For the $\ell 101$ topology, where background problems are more severe, it was also required that $\chi^2_{photons} < 5$. Events were kept as candidates in the tau channel if $\chi^2_{charged} > 5$ and $\chi^2_{photons} < 5$.

5 Results

The number of candidates at different selection levels are given in Table 7 for the hadronic topology, and in Tables 8 and 9 for the leptonic topology with (Table 8) and without (Table 9) isolated photons. Selection level 1 corresponds to the general criteria, before any specific topology cuts (Sect. 4.1). Level 2 corresponds to specific topology

Table 7. Number of selected events in the hadronic topologies for the different centre-of-mass energies. The numbers in brackets are the simulated SM background expectations. For each energy, the last three rows (marked with a P) correspond to pair production. The topologies relevant for both charged and neutral new lepton searches are followed by 'char' or 'neut' respectively.

			s	election level		
\sqrt{s}	topology	1	2		3	
				e	μ	au
	h300	$381(450\pm9)$	$84(98\pm5)$	-	-	-
	h200 char	3181	$4(3.3\pm0.6)$	-	-	-
	h200 neut	(2991 ± 26)	$6(5.5\pm0.7)$			
	h210 W char	380	$18(24\pm2)$	$6(8.0\pm1.1)$	$2(4\pm0.8)$	$6(4.2\pm0.9)$
183	h210 W neut	(361 ± 7)		$6(8.0\pm1.1)$	$2(4\pm0.8)$	$9(11.6\pm1.5)$
GeV	h210 Z		$57(58\pm3)$	$17(22\pm2)$	$16(15\pm1)$	$28(27\pm2)$
	h220	$24(27\pm2)$	$7(5.8\pm0.8)$	$2(3.8\pm0.7)$	$4(1.0\pm0.3)$	$5(4.4 \pm 0.7)$
	h201	$996(903\pm14)$	$116(112\pm5)$	-	-	-
	h101	$7(2.8\pm0.8)$	$4(2.1\pm0.7)$	-	-	-
	h420/h230 P	$24(23\pm4)$	$17(13\pm1)$	$5(2.6 \pm 0.5)$	$5(2.9\pm0.5)$	$17(13\pm1)$
	h210 P	$391(371\pm9)$	$9(10\pm1)$	-	-	-
	h400 P	$426(406\pm8)$	$13(8\pm1)$	-	-	-
	h300	$119(112\pm3)$	$27(24\pm1)$	-	-	-
	h200 char	810	$0(0.8\pm0.2)$	-	-	-
	h200 neut	(711 ± 6)	$0(1.5\pm0.2)$			
	h210 W char	89	$4(4.7\pm0.5)$	$2(1.5\pm0.3)$	$1(0.6\pm0.2)$	$1(1.1\pm0.2)$
172	h210 W neut	(72 ± 2)		$2(1.5\pm0.3)$	$1(0.6\pm0.2)$	$3(2.6\pm0.3)$
${\rm GeV}$	h210 Z		$7(8.3\pm0.6)$	$3(3.3\pm0.4)$	$2(1.7\pm0.3)$	$5(4.2\pm0.5)$
	h220	$8(5\pm1)$	$1(1.0\pm0.2)$	$1(0.3\pm0.1)$	$0(0.2\pm0.1)$	$1(0.7\pm0.2)$
	h201	$240(215\pm4)$	$36(33\pm2)$	-	-	-
	h101	$1(0.1\pm0.1)$	$0(0.1 \pm 0.1)$	-	-	-
	h420/h230 P	$5(3.7\pm0.4)$	$4(2.4\pm0.3)$	$1(0.2\pm0.1)$	$2(0.4\pm0.1)$	$4(2.4\pm0.3)$
	h210 P	$92(75\pm2)$	$2(1.7\pm0.3)$	-	-	-
	h400 P	$90(85\pm 2)$	$3(2.3\pm0.3)$	-	-	-
	h300	$122(130\pm4)$	$29(30\pm 2)$	-	-	-
	h200 char	916	$2(0.9\pm0.2)$	-	-	-
	h200 neut	(878 ± 19)	$2(0.9\pm0.2)$			
	h210 W char	69	$8(5.2\pm0.5)$	$0(1.8\pm0.3)$	$2(0.5\pm0.1)$	$2(0.9\pm0.2)$
161	h210 W neut	(56 ± 4)		$0(1.8\pm0.3)$	$2(0.5\pm0.1)$	$6(2.6\pm0.4)$
GeV	h210 Z		$7(4.5\pm0.5)$	$1(1.7\pm0.3)$	$2(0.5\pm0.1)$	$6(2.3\pm0.3)$
	h220	$4(4\pm 1)$	$1(1.0\pm0.2)$	$0(0.7\pm0.2)$	$0(0.2\pm0.1)$	$1(0.5\pm0.2)$
	h201	$345(288\pm7)$	$39(44\pm3)$	-	-	-
	h101	$1(0.6\pm0.3)$	$1(0.3\pm0.2)$	-	-	-
	h420/h230 P	$3(3.3\pm0.4)$	$1(2.0\pm0.3)$	$0(0.5 \pm 0.2)$	$0(0.4{\pm}0.1)$	$1(2.0\pm0.3)$
	h210 P	$68(59\pm2)$	$1(1.3\pm0.3)$	-	-	-
	h400 P	$77(79\pm2)$	$2(2.2\pm0.4)$	-	-	-

cuts, without flavour tagging (Sects. 4.2 and 4.3). Flavour tagging is included in level 3 (Sect. 4.5). The numbers in brackets give the simulated SM background expectations. The topologies marked with a P correspond to the pair-production modes. Whenever a topology is relevant for both the charged and the neutral new leptons search and different selection criteria were applied (see Sects. 4.2.1 and 4.3.1), the name of the topology is followed by 'char'

or 'neut'. A given selection level is always a subsample of the previous one. The different flavours considered at a given level are not exclusive. In the different selection levels and topologies, fair agreement between data and the SM expectation is found.

Data and SM simulation distributions at \sqrt{s} = 183 GeV for the hadronic topologies at selection level 1 are shown in Figs. 1 and 2. Figure 1(a) and (b) show the

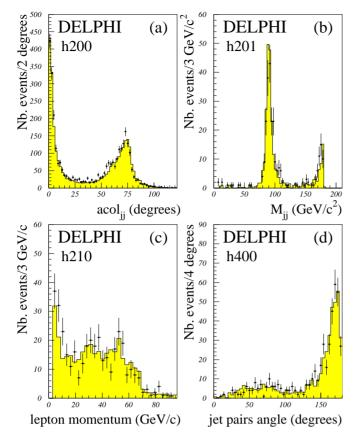


Fig. 1. Acolinearity **a** and invariant mass **b** of the two jets in the h200 and h201 topologies respectively, the momentum of the lepton in the h210 topology **c**, the angle between the two jet pairs in the h400 topology **d** at 183 GeV. The dots show the data and the shaded histograms show the SM simulation

jet-jet acollinearity and the jet-jet invariant mass for the h200 and h201 topologies respectively. In Fig. 1(c) the momentum of the lepton in the h210 topology is shown. Figure 1(d) concerns the h400 topology and shows the angle between the two jet pairs taken as W candidates. There is, for all the distributions, a fair overall agreement. As will be discussed below, the distributions shown in Fig. 2 are the ones relevant for signal mass reconstruction. The presence of a signal would correspond to a peak in these variables. As before, there is reasonable overall agreement and no relevant signal is observed. It should be noted that in (a) and (b) there are three and two entries per event respectively corresponding to the different possible jet-jet and jet-photon combinations.

Figure 3 shows distributions for the $\ell 201$ topology at the first level of the event selection for $\sqrt{s} = 183$ GeV. Figure 3(a) shows the invariant mass for the lepton–lepton pairs using the momenta calculated from the kinematic constraints. The two possible $\ell\gamma$ invariant mass combinations are plotted in Fig. 3(b). Figures 3(c) and 3(d) display the energy and the isolation angle of the radiated photon. There is reasonable agreement between the data and SM simulation.

In many topologies, the heavy fermion mass can be estimated from the momenta and directions of final-state

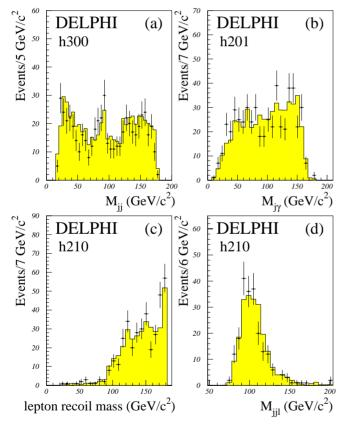
Table 8. Number of selected events in the leptonic topologieswith isolated photons for the different centre-of-mass energies.The numbers in brackets are the simulated SM backgroundexpectations. For each energy, the lowest three rows correspondto pair production.

			selection lev	vel
\sqrt{s}	topology	1	2	3
	$\ell 201~e$	165	$59(69\pm5)$	$41(47\pm4)$
	$\ell 201~\mu$	(154 ± 7)	$127(131\pm7)$	$17(15\pm1)$
	$\ell 201~\tau$		$91(106\pm 6)$	$17(19\pm2)$
183	$\ell 101~e$	177	$3(6.3\pm1.2)$	$3(5.7\pm1.2)$
${\rm GeV}$	$\ell 101~\mu$	(185 ± 7)	$59(65 \pm 4)$	$0(0.9\pm0.3)$
	$\ell 101~\tau$		$54(53\pm3)$	$4(2.7\pm0.7)$
	$\ell 202~e$	1	1	$0(0.2\pm0.1)$
	$\ell 202~\mu$	(1.4 ± 0.3)	(0.7 ± 0.2)	$0(0.2\pm0.1)$
	$\ell 202~\tau$		$1(0.9\pm0.2)$	$1(0.9\pm0.2)$
	$\ell 201~e$	35	$11(13\pm1)$	$8(7.5\pm0.8)$
	$\ell 201~\mu$	$31(\pm 2)$	$21(26\pm1)$	$5(4.5\pm0.4)$
	$\ell 201~\tau$		$16(21\pm1)$	$1(3.9\pm0.6)$
172	$\ell 101~e$	45	$0(1.5\pm0.6)$	$0(1.4\pm0.6)$
${\rm GeV}$	$\ell 101~\mu$	(42 ± 3)	$13(15\pm2)$	$2(0.3\pm0.1)$
	$\ell 101~\tau$		$11(13\pm2)$	$4(1.3\pm0.5)$
	$\ell 202~e$	1	1	$0(0.04 \pm 0.04)$
	$\ell 202~\mu$	(0.2 ± 0.1)	(0.1 ± 0.1)	$0(0.04 \pm 0.04)$
	$\ell 202~\tau$		$0(0.1\pm0.1)$	$0(0.1\pm0.1)$
	$\ell 201~e$	42	$13(20\pm 2)$	$5(13\pm1)$
	$\ell 201~\mu$	(43 ± 2)	$26(37\pm2)$	$5(5.2\pm0.5)$
	$\ell 201~\tau$		$20(31\pm2)$	$9(5.9 \pm 0.7)$
161	$\ell 101~e$	63	$1(1.9\pm0.5)$	$0(1.7\pm0.5)$
${\rm GeV}$	$\ell 101~\mu$	(50 ± 3)	$12(16\pm 2)$	$1(0.1\pm0.1)$
	$\ell 101~\tau$		$10(14\pm 2)$	$1(0.5\pm0.3)$
	$\ell 202~e$	2	1	$1(0.04 \pm 0.04)$
	$\ell 202~\mu$	(0.5 ± 0.2)	(0.3 ± 0.1)	$0(0.1 \pm 0.1)$
	$\ell 202~\tau$		$1(0.3\pm0.1)$	$1(0.3\pm0.1)$

particles. Relevant cases are the $\ell\gamma$ invariant mass for radiatively decaying excited leptons, the jet- γ and jet-jet invariant masses for excited quarks, the jet-jet-lepton invariant mass and the recoil mass of isolated leptons for the situations involving W and Z bosons. Signal simulation studies allowed the determination of the mass resolution for each situation. In leptonic events, the mass resolution on the lepton-photon invariant mass, after applying the kinematic constraints, was found to be about $1 \,\mathrm{GeV}/c^2$ for muons, $1.5 \,\mathrm{GeV}/c^2$ for electrons and $2 \,\mathrm{GeV}/c^2$ for taus. In the h300 and h201 topologies, the resolution on the jet-jet and jet-photon invariant masses after the kinematic fits was found to be about $2 \text{ GeV}/c^2$. For the *h*101 topology no kinematic fit was applied and the resolution was around $20 \,\mathrm{GeV}/c^2$. In hadronic events with isolated leptons, the resolution on the lepton recoil mass $(m_{\ell}^2 = s - 2kP_{\ell}\sqrt{s})$, where k = 1.0 for electrons and muons and k = 1.4 for taus to take into account the missing energy in the tau decay) is about $1\,{\rm GeV}/c^2$ for muons, $3\,{\rm GeV}/c^2$ for electrons and

Table 9. Number of selected events in the leptonic topologies without isolated photons for the different centre-of-mass energies. The numbers in brackets are the simulated SM background expectations. The topologies relevant for both charged and neutral new lepton searches are followed by 'char' or 'neut' respectively.

				selection level	l	
\sqrt{s}	topology	1	2		3	
				e	μ	au
	$\ell 200 \text{ char}$	5543	$12(9\pm 2)$	$7(4.9\pm1.2)$	$1(1.0\pm0.5)$	$12(9\pm 2)$
183	$\ell 200~W$ neut	(5429 ± 49)	$17(13\pm2)$	$11(10\pm 2)$	$8(8.4\pm1.6)$	$17(13\pm2)$
GeV	$\ell 200~Z$ neut		$9(6.3 \pm 1.3)$	-	-	-
	$\ell 400$	$1(0.2\pm0.1)$	$1(0.2\pm0.1)$	$0(0.1 \pm 0.1)$	$1(0.1\pm0.1)$	$1(0.2\pm0.1)$
	$\ell 200 \text{ char}$	1310	$0(2.3\pm0.3)$	$0(1.3\pm0.3)$	$0(0.5\pm0.1)$	$0(2.3\pm0.3)$
172	$\ell 200~W$ neut	(1246 ± 11)	$4(2.9\pm0.4)$	$2(2.2\pm0.3)$	$2(1.5\pm0.3)$	$4(2.9\pm0.4)$
${\rm GeV}$	$\ell 200~Z$ neut		$3(1.2\pm0.3)$	-	-	-
	$\ell 400$	$1(0.1\pm0.03)$	$1(0.1\pm0.03)$	$0(0.01 \pm 0.01)$	$1(0.06 \pm 0.03)$	$1(0.07 \pm 0.03)$
	$\ell 200 \text{ char}$	1355	$0(1.1\pm0.2)$	$0(0.5\pm0.1)$	$0(0.4\pm0.1)$	$0(1.1\pm0.2)$
161	$\ell 200~W$ neut	(1422 ± 13)	$1(1.9\pm0.3)$	$1(1.4\pm0.3)$	$0(0.8\pm0.2)$	$1(1.9\pm0.3)$
GeV	$\ell 200~Z$ neut		$0(0.5\pm0.2)$	-	-	-
	$\ell 400$	$0(0.1\pm0.04)$	$0(0.1\pm0.04)$	$0(0.04 \pm 0.04)$	$0(0.1 \pm 0.04)$	$0(0.1\pm0.04)$



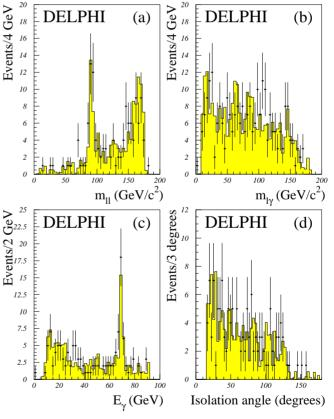


Fig. 2. Jet-jet **a** and jet-photon **b** invariant mass in the h300 and h201 topologies respectively, lepton recoil mass **c** and jet-jet-lepton invariant mass **d** in the h210 topology at 183 GeV. The dots show the data and the shaded histograms show the SM simulation

Fig. 3. Invariant mass of the two leptons \mathbf{a} , invariant mass of lepton-photon pairs \mathbf{b} , and energy \mathbf{c} and isolation angle \mathbf{d} of the photon, for the $\ell 201$ topology at 183 GeV. The dots show the data and the shaded histograms show the SM simulation

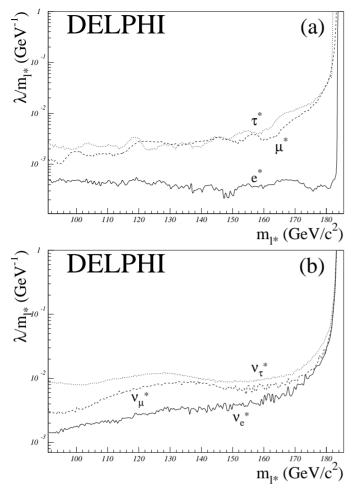


Fig. 4. Results on single production of excited charged **a** and neutral **b** leptons assuming f = +f'. The lines show the upper limits at 95% CL on the ratio λ/m_{ℓ^*} between the coupling of the excited lepton and its mass as a function the mass

 $5 \,\mathrm{GeV}/c^2$ for taus. The resolution on the jet–jet–lepton invariant mass is about $5 \,\mathrm{GeV}/c^2$ for muons and $8 \,\mathrm{GeV}/c^2$ for electrons. In this case, no mass reconstruction was attempted in the tau channel.

The results for single and double photon final states are as follows. In the single photon channel, three events having a single γ in the barrel region (i.e. $\theta_{\gamma} = 45^{\circ} - 135^{\circ}$) with $E_{\gamma} > 80 \text{ GeV}$ were found at $\sqrt{s} = 183 \text{ GeV}$, while 2.5 were expected from the SM reaction $e^+e^- \rightarrow \gamma \nu \bar{\nu}$. At $\sqrt{s} = 172$ and $\sqrt{s} = 161 \text{ GeV}$, no events were found with $E_{\gamma} > 75 \text{ GeV}$ and $E_{\gamma} > 70 \text{ GeV}$ respectively, while 0.02 ± 0.01 and 0.08 ± 0.03 were expected from the simulation.

In the two-photon channel four events with an acoplanarity greater than 10° were found at $\sqrt{s} = 183 \text{ GeV}$, while 0.4 ± 0.1 events were expected from the QED background reaction $e^+e^- \rightarrow \gamma\gamma$ and 1.5 ± 0.2 from the process $e^+e^- \rightarrow Z\gamma\gamma$ with the Z decaying into neutrinos. Two events with an acoplanarity greater than 10° were found at $\sqrt{s} = 172 \text{ GeV}$, while 0.09 ± 0.02 were expected from $e^+e^- \rightarrow \gamma\gamma$ and 0.61 ± 0.02 from $e^+e^- \rightarrow Z\gamma\gamma \rightarrow \nu\nu\gamma\gamma$. No candidates were found at $\sqrt{s} = 161 \text{ GeV}$ while 0.8 ± 0.1 were expected.

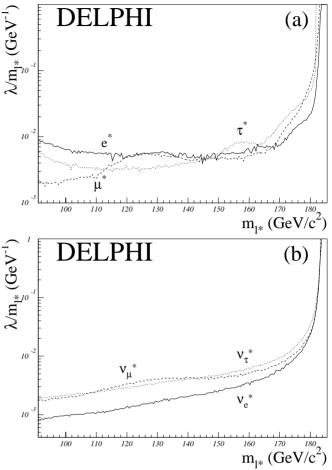


Fig. 5. As Fig. 4, but for f = -f'

6 Limits

The search for the production of unstable heavy fermions involves many final states. The relevance of the different final states depends, as discussed in Sect. 2.3, on the decay branching ratios which are a function of the heavy fermion mass and of the coupling parameters.

The numbers of excited fermion candidates in the single-production topologies, as well as the SM expectations, are summarized in Table 10 for the different excited fermion types and decay modes and for the three centreof-mass energies. It should be noted that these numbers result from the combination of the different topologies (Tables 7, 8 and 9) and there is, in many cases, overlap between the candidates selected in the different decay channels listed in Table 10.

For exotic leptons only pair production was considered. The number of heavy lepton candidates found and the SM simulation expectations at $\sqrt{s} = 183, 172$ and 161 GeV are summarized in Table 11 for pair-production modes.

The possible heavy fermion masses can be deduced in many of the topologies, as referred to in the previous section. Events for which the mass could not be estimated were treated as candidates for all possible mass values.

The efficiencies, including the trigger efficiency, are given in Table 12 for all the studied channels and for cho-

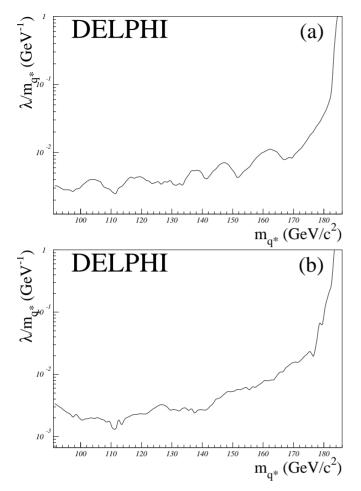


Fig. 6. Results on single production of excited quarks assuming a branching ratio of 100% for the photon **a** or the gluon **b** decay modes. The lines show the upper limits at 95% CL on the ratio λ/m_{q^*} between the coupling of the excited quark and its mass as a function of the mass

sen heavy fermion mass values at $\sqrt{s} = 183 \,\text{GeV}$. The efficiency levels are very similar for scaled masses at the other centre-of-mass energies. The trigger efficiency was estimated to be greater than 85% and 95% for the single and the double photon channels respectively. For all the other topologies it is greater then 99% (being essentially 100% for all hadronic topologies). The dependence of the efficiency on the mass is weak, due to the combination of the several topologies and of the different centre-of-mass energies.

The limits were computed using the method described in [22]. This is the method used in the DELPHI Higgs search analysis, and is well suited both for the combination of channels and for the inclusion of mass information. Each topology at each centre-of-mass energy was treated as a channel, and the used mass resolution depends on the specific reconstruction procedure for each topology, as explained in the previous section.

For the single production of excited fermions, the production cross-section is a function not only of the mass

Table 10. Number of excited fermion candidates for the dif-
ferent decay channels and the different centre-of-mass energies
in the single-production mode. The numbers in brackets cor-
respond to the simulated SM background expectations

•			0 1	
\sqrt{s}	Channel	е	μ	au
	$\ell^* \to \ell \gamma$	$44(53\pm4)$	$17(16 \pm 1)$	$21(22\pm2)$
	$\ell^* \to \nu W$	$17(16\pm2)$	$7(8\pm1)$	$22(17\pm2)$
	$\ell^* \to \ell Z$	$26(31\pm2)$	$22(17\pm1)$	$46(41 \pm 3)$
183	$\nu^* \to \nu \gamma$		$3(2.5\pm0.3)$	
${\rm GeV}$	$\nu^* \to \ell W$	$17(18\pm2)$	$10(12 \pm 2)$	$26(25\pm2)$
	$\nu^* \to \nu Z$		$15(12 \pm 1)$	
	$\mathbf{q}^* \to \mathbf{q} \gamma$		$120(114\pm5)$	
	$q^* \to qg$		$84(98 \pm 5)$	
	$\ell^* \to \ell \gamma$	$8(9\pm1)$	$7(4.8\pm0.4)$	$5(5.2 \pm 0.8)$
	$\ell^* \to \nu W$	$2(3.6\pm0.5)$	$1(1.9\pm0.3)$	$1(4.2\pm0.4)$
	$\ell^* \to \ell Z$	$4(4.9\pm0.5)$	$3(2.5\pm0.3)$	$7(7.3\pm0.6)$
172	$\nu^* \to \nu \gamma$		$0(0.02 \pm 0.01)$	
${\rm GeV}$	$\nu^* \to \ell W$	$4(3.7\pm0.4)$	$3(2.1\pm0.4)$	$7(5.5\pm0.5)$
	$\nu^* \to \nu Z$		$3(2.7\pm0.4)$	
	$\mathbf{q}^* \to \mathbf{q} \gamma$		$36(33\pm2)$	
	$q^* \to qg$		$27(24\pm1)$	
	$\ell^* \to \ell \gamma$	$5(15\pm1)$	$6(7\pm1)$	$10(7\pm1)$
	$\ell^* \to \nu W$	$2(3.2\pm0.4)$	$4(1.8\pm0.2)$	$4(2.9\pm0.3)$
	$\ell^* \to \ell Z$	$1(2.9\pm0.4)$	$2(1.2\pm0.2)$	$7(4.0\pm0.4)$
161	$\nu^* \to \nu \gamma$			
GeV	$\nu^* \to \ell W$	$1(3.2 \pm 0.4)$	$2(1.3\pm0.2)$	$7(4.5\pm0.5)$
	$\nu^* \to \nu Z$		$2(1.4\pm0.3)$	
	$\mathbf{q}^* \to \mathbf{q} \gamma$		$40(44\pm3)$	
	$q^* \to qg$		$29(30\pm2)$	

of the particle but also of the ratio of the coupling of the excited lepton to its mass. 95% confidence level (CL) upper limits on the ratio λ/m_{f^*} (see Sect. 2.3) as a function of the f^{*} mass were derived. Figures 4 and 5 show these limits for the excited leptons assuming f = f' and f = -f' respectively.

Figures 6(a) and 6(b) show the limits on the single production of excited quarks, namely limits on λ/m_{q^*} multiplied by the branching ratio of the q^{*} into q γ and into qg respectively. These limits were obtained assuming up-type excited quarks. For down-type excited quarks the crosssection limits are about 15% higher in the studied mass region due to the lower expected production cross-section.

The lower limits at 95% CL on the masses of pairproduced unstable heavy leptons are given in Table 13. In the excited leptons case, limits are given for both f = f'and f = -f'. In the case of the sequential leptons, decays into each of the leptonic families are considered.

Figure 7 shows the limit on the excited electron production for f = f' obtained by combining the result of the direct search (Fig. 4(a)) with the indirect result from the search for deviations in the $e^+e^- \rightarrow \gamma\gamma(\gamma)$ differential cross-section [10]. We can thus extend the limit to regions above the kinematic limit.

Table 11. Number of heavy lepton candidates for the different decay channels and the different centre-of-mass energies in the pair-production modes. The numbers in brackets correspond to the simulated SM background expectations

	$\frac{\tau}{\pm 0.2)}$
$\ell^* \to \ell \gamma$ $0(0.2 \pm 0.1)$ $0(0.2 \pm 0.1)$ $1(0.9)$	$\pm 0.2)$
	/
$183 \qquad \nu^* \to \nu\gamma \qquad \qquad 4(1.8 \pm 0.2)$	
GeV $\ell^*, \mathcal{L}^{\pm}, \mathcal{E}_i^{\pm} \to \nu \mathcal{W}$ $22(18 \pm 1)$	
$\nu^*, \mathcal{L}^0, \mathcal{E}^0_i \to \ell \mathcal{W}$ $5(2.6 \pm 0.5)$ $5(2.9 \pm 0.5)$ $17(1)$	$3 \pm 1)$
$\ell^* \to \ell \gamma \qquad 0(0.04 \pm 0.04) 0(0.04 \pm 0.04) 0(0.1$	$\pm 0.1)$
$172 \nu^* \to \nu\gamma \qquad \qquad 2(0.8 \pm 0.1)$	
GeV $\ell^*, \mathcal{L}^{\pm}, \mathcal{E}_i^{\pm} \to \nu \mathcal{W}$ $5(4 \pm 0.4)$	
$\nu^*, \mathcal{L}^0, \mathcal{E}^0_i \to \ell \mathcal{W}$ $1(0.2 \pm 0.1)$ $2(0.4 \pm 0.1)$ $4(2.4)$	$\pm 0.3)$
$\ell^* \to \ell \gamma \qquad 1(0.04 \pm 0.04) \qquad 0(0.1 \pm 0.1) \qquad 1(0.3 \pm 0.1)$	$\pm 0.1)$
161 $\nu^* \to \nu \gamma$ $0(0.8 \pm 0.1)$	
GeV $\ell^*, \mathcal{L}^{\pm}, \mathcal{E}_i^{\pm} \to \nu \mathcal{W}$ $3(3.5 \pm 0.5)$	
$\underline{\qquad} \nu^*, \mathcal{L}^0, \mathcal{E}^0_i \to \ell \mathcal{W} \qquad 0(0.5 \pm 0.2) \qquad 0(0.4 \pm 0.1) \qquad 1(2.0)$	$\pm 0.3)$

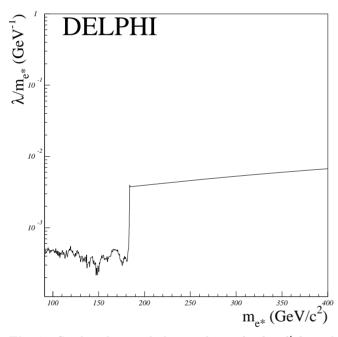


Fig. 7. Combined excited electron limits for f = f' from direct and indirect searches. The line shows the upper limits at 95% CL on the ratio λ/m_{e^*} between the coupling of the excited electron and its mass as a function of the mass. Up to the kinematic limit the result is dominated by the single-production direct search. Above this value the limit is the one coming from the indirect search using $e^+e^- \rightarrow \gamma\gamma$

7 Conclusions

DELPHI data corresponding to integrated luminosities of 47.7 pb^{-1} , 10 pb^{-1} and 10 pb^{-1} at the centre-of-mass energies of 183 GeV, 172 GeV and 161 GeV respectively have

Table 12. Efficiencies (in percentage) for the single- (upper) and pair- (lower) production modes at a centre-of-mass energy of 183 GeV. The values were obtained with excited lepton masses of $170 \text{ GeV}/c^2$ and $80 \text{ GeV}/c^2$ for single and pair production respectively

Channel	е	μ	au	_
$\ell^* \to \ell \gamma$	33	59	33	_
$\ell^* \to \nu W$	21	43	32	
$\ell^* \to \ell Z$	26	53	23	
$\nu^* \to \nu \gamma$		42		
$\nu^* \to \ell W$	44	48	17	
$\nu^* \to \nu Z$		21		
$q^* \to q\gamma$		31		
$q^* \to qg$		19		
				_
Channel		е	μ	au
$\ell^* \to \ell \gamma$		28	37	26
$\nu^* \to \nu \gamma$			46	
$\ell^*, \mathcal{L}^{\pm}, \mathcal{E}_i^{\pm} \to \nu$	W		14	
$\nu^*, \mathcal{L}^0, \mathcal{E}^0_i \to \ell \mathcal{V}$		27	37	20

been analysed. A search for unstable heavy fermions decaying promptly through γ , Z, W or gluon emission was performed. No significant signal was observed.

The search for pair production of heavy leptons resulted in the mass limits quoted in Table 13. The search for single production of excited fermions gave the limits on the ratio $\lambda/m_{\rm f}^*$ shown in Figs. 4, 5, 6 and 7. These results considerably extend the limits recently set from the runs of LEP at centre-of-mass energies of 161 GeV and 172 GeV or previously at LEP1 and HERA [2,6,7,9].

Table 13. Lower limits (in GeV/c^2) at 95 % CL on the unstable heavy lepton masses from the pair-production modes. Starting from the top, the three tables correspond to sequential, non-canonical and excited leptons respectively

L^{\pm}	$L^{0} -$	ightarrow eW	${\rm L^0} \rightarrow$	μW	${\rm L^0} \rightarrow$	$\tau \mathbf{W}$
78.	3 76	76.5		.5	60.5	
_		\mathbf{E}_i	$N_{\rm e}$	N_{μ}	N_{τ}	
_	Vector	81.3	87.3	88.0	81.0)
	Mirror	78.3	76.5	79.5	60.5	5
_		e	*	μ^*	τ^*	
	f = f	f′ 90).7 9	0.7 8	39.7	
	f = -	-f' 81	1.3 8	81.3 8	81.3	
			*	÷		
		ι	'e	$ u_{\mu}^{*}$	$\nu_{ au}^*$	
	f = f	f' 87	7.3 8	38.0 8	31.0	
	f = -	-f′ 90	0.0 9	0.0	90.0	

Acknowledgements. We would like to thank Jorge Romão for the very useful discussions. We are greatly indebted to our technical collaborators, to the members of the CERN-SL Division for the excellent performance of the LEP collider, and to the funding agencies for their support in building and operating the DELPHI detector. We acknowledge in particular the support of: Austrian Federal Ministry of Science and Traffics, GZ 616.364/2-III/2a/98; FNRS-FWO, Belgium; FINEP, CNPq, CAPES, FUJB and FAPERJ, Brazil; Czech Ministry of Industry and Trade, GA CR 202/96/0450 and GA AVCR A1010521; Danish Natural Research Council; Commission of the European Communities (DG XII); Direction des Sciences de la Matière, CEA, France; Bundesministerium für Bildung, Wissenschaft, Forschung und Technologie, Germany; General Secretariat for Research and Technology, Greece; National Science Foundation (NWO) and Foundation for Research on Matter (FOM), The Netherlands; Norwegian Research Council; State Committee for Scientific Research, Poland, 2P03B06015, 2P03B03311 and SPUB/P03/178/98; JNICT-Junta Nacional de Investigação Científica e Tecnológica, Portugal; Vedecka grantova agentura MS SR, Slovakia, Nr. 95/5195/134; Ministry of Science and Technology of the Republic of Slovenia; CICYT, Spain, AEN96-1661 and AEN96-1681; The Swedish Natural Science Research Council; Particle Physics and Astronomy Research Council, UK; Department of Energy, USA, D-FG02-94ER40817.

References

- G.F. Giudice et al., "Searches for New Physics", in *Physics at LEP2* vol. 1, edited by G. Altarelli et al., CERN Yellow Book CERN-96-01 (CERN, 1996) p. 463
- DELPHI Coll., P. Abreu et al., Phys. Lett. B 393, 245 (1997)
- G. Bhattacharyya, Nucl. Phys. B 468, 59 (1996) (CERN-TH-95-306)
- 4. A. Djouadi, Z. Phys. C 63, 317 (1994)
- K. Hagiwara, S. Komamiya, D. Zeppenfeld, Z. Phys. C 29, 115 (1985); F. Boudjema, A. Djouadi, J.L. Kneur, Z. Phys. C 57 425 (1993)
- DELPHI Coll., P. Abreu et al., Z. Phys. C 74, 57 (1997);
 DELPHI Coll., P. Abreu et al., Z. Phys. C 74, 577 (1997);

DELPHI Coll., P. Abreu et al., Z. Phys. C **53**, 41 (1992) 41; DELPHI Coll., P. Abreu et al., Phys. Lett. B **274**, 230 (1992)

- 7. ALEPH Coll., D. Buskulic et al., Phys. Lett. B 385, 445 (1996); ALEPH Coll., D. Buskulic et al., Phys. Lett. B 384, 439 (1996); ALEPH Coll., D. Decamp et al., Phys. Lett. B 250, 172 (1990); ALEPH Coll., D. Decamp et al., Phys. Lett. B 236, 501 (1990); ALEPH Coll., D. Decamp et al., Phys. Lett. B 236, 511 (1990); H1 Coll., I. Abt et al., Nucl. Phys. B 396, 3 (1993); L3 Coll., M. Acciarri et al., Phys. Lett. B 412, 189 (1997); L3 Coll., M. Acciarri et al., Phys. Lett. B 401, 139 (1997); L3 Coll., M. Acciarri et al., Phys. Lett. B 377, 304 (1996); L3 Coll., M. Acciarri et al., Phys. Lett. B 370, 211 (1996); L3 Coll., O. Adriani et al., Phys. Lett. B 295, 371 (1992); L3 Coll., B. Adeva et al., Phys. Lett. B 251, 321 (1990); L3 Coll., B. Adeva et al., Phys. Lett. B 247, 177 (1990); L3 Coll., B. Adeva et al., Phys. Lett. B 250, 205 (1990); L3 Coll., B. Adeva et al., Phys. Lett. B 252, 525 (1990); OPAL Coll., K. Ackerstaff et al., Eur. Phys. J. C 1, 45 (1998); OPAL Coll., K. Ackerstaff et al., Phys. Lett. B 393, 217 (1997); OPAL Coll., K. Ackerstaff et al., Phys. Lett. B 391, 197 (1997); OPAL Coll., G. Alexander et al., Phys. Lett. B 386, 463 (1996); OPAL Coll., G. Alexander et al., Phys. Lett. B 385, 433 (1996); OPAL Coll., G. Alexander et al., Z. Phys. C 52, 175 (1991); OPAL Coll., M.Z. Akrawy et al., Phys. Lett. B 257, 531 (1991); OPAL Coll., M.Z. Akrawy et al., Phys. Lett. B 247, 448 (1990); OPAL Coll., M.Z. Akrawy et al., Phys. Lett. B 244, 135 (1990); OPAL Coll., M.Z. Akrawy et al., Phys. Lett. B **240**, 250 (1990); ZEUS Coll., M. Derrick et al., Z. Phys. C 65, 627 (1994)
- D. London, "Exotic Fermions", in *Precision Tests of the Standard Model*, edited by P. Langacker, (World Scientific, Singapore, 1993)
- DELPHI Coll., P. Abreu et al., Phys. Lett. B 380, 480 (1996)
- DELPHI Coll., P. Abreu et al., Eur. Phys. J. C 1, 1 (1998);
 DELPHI Coll., P. Abreu et al., Phys. Lett. B 433, 429 (1998);
 DELPHI Coll., P. Abreu et al., Phys. Lett. B 380, 471 (1996);
- DELPHI Coll., P. Aarnio et al., Nucl. Instrum. Methods A 303, 233 (1991); DELPHI Coll., P. Abreu et al., Nucl. Instrum. Methods A 378, 57 (1996)
- F.A. Berends, W. Hollik, R. Kleiss, Nucl. Phys. B 304, 712 (1988)
- 13. T. Sjöstrand, Comp. Phys. Comm. 82, 74 (1994)
- S. Jadach, B.F.L. Ward, Z. Was, Comp. Phys. Comm. 66, 276 (1991)
- F.A. Berends, R. Pittau, R. Kleiss, Comp. Phys. Comm. 85, 437 (1995)
- S. Nova, A. Olchevski, T. Todorov, TWOGAM, CERN report 96-01, vol. 2, p. 224 1996
- F.A. Berends, P.H. Daverveldt, R. Kleiss, Comp. Phys. Comm. 40, 271 (1986)
- 18. D. Karlen, Nucl. Phys. B 289, 23 (1987)
- 19. F. Berends, R. Kleiss, Nucl. Phys. B 186, 22 (1981)
- 20. S. Catani et al., Phys. Lett. B 269, 432 (1991)
- DELPHI Coll., P. Abreu et al., Eur. Phys. J. C 2, 581 (1998)
- 22. A.L. Read, "Optimal statistical analysis of search results based on the likelihood ratio and its application to the search for the MSM Higgs boson at $\sqrt{s} = 161$ and 172 GeV", DELPHI note 97-158 PHYS 737