# Bose–Einstein correlations in the hadronic decays of the $\mathbb{Z}^0$ DELPHI Collaboration

P. Abreu<sup>a</sup>, W. Adam<sup>b</sup>, T. Adye<sup>c</sup>, E. Agasi<sup>d</sup>, G.D. Alekseev<sup>e</sup>, P. Allen<sup>f</sup>, S. Almehed<sup>g</sup>, S.J. Alvsvaag<sup>h</sup>, U. Amaldi<sup>i</sup>, E.G. Anassontzis<sup>j</sup>, A. Andreazza<sup>k</sup>, P. Antilogus<sup>l</sup>, W.-D. Apel<sup>m</sup>, R.J. Apsimon c, B. Asman n, J.-E. Augustin o, A. Augustinus d, P. Baillon i, P. Bambade o, F. Barao a, R. Barate p, G. Barbiellini q, D.Y. Bardin e, A. Baroncelli r, O. Barring g, J.A. Barrio s, W. Bartl<sup>b</sup>, M.J. Bates<sup>t</sup>, M. Battaglia<sup>k</sup>, M. Baubillier<sup>u</sup>, K.-H. Becks<sup>v</sup>, C.J. Beeston<sup>t</sup>, M. Begalli<sup>w</sup>, P. Beilliere x, Yu. Belokopytov y, P. Beltran z, D. Benedic aa, M. Berggren o, D. Bertrand ab, F. Bianchi ac, M.S. Bilenky e, P. Billoir u, J. Bjarne g, D. Bloch aa, S. Blyth t, V. Bocci ad, P.N. Bogolubov e, T. Bolognese ae, M. Bonesini k, W. Bonivento k, P.S.L. Booth af, P. Borgeaud ae, G. Borisov , H. Borner , C. Bosio , B. Bostjancic , S. Bosworth , O. Botner , B. Bouquet , C. Bourdarios<sup>o</sup>, T.J.V. Bowcock af, M. Bozzo ah, S. Braibant ab, P. Branchini<sup>r</sup>, K.D. Brand ai, R.A. Brenner<sup>i</sup>, H. Briand<sup>u</sup>, C. Bricman<sup>ab</sup>, R.C.A. Brown<sup>i</sup>, N. Brummer<sup>d</sup>, J.-M. Brunet<sup>x</sup>, L. Bugge aj, T. Buran aj, H. Burmeister i, J.A.M.A. Buytaert ab, M. Caccia i, M. Calvi k, A.J. Camacho Rozas ak, T. Camporesi , V. Canale ad, F. Cao ab, F. Carena , L. Carroll af, C. Caso ah, E. Castelli q, M.V. Castillo Gimenez f, A. Cattai i, F.R. Cavallo al, L. Cerrito ad, V. Chabaud<sup>i</sup>, A. Chan<sup>am</sup>, M. Chapkin<sup>y</sup>, Ph. Charpentier<sup>i</sup>, L. Chaussard<sup>o</sup>, J. Chauveau<sup>u</sup>. P. Checchia ai, G.A. Chelkove, L. Chevalier ae, P. Chliapnikovy, V. Chorowiczu, J.T.M. Chrinf, R. Cirio ac, M.P. Clara ac, P. Collins, J.L. Contreras, R. Contri ah, E. Cortina, G. Cosme, F. Couchot o, H.B. Crawley am, D. Crennell c, G. Crosetti ah, M. Crozon x, J. Cuevas Maestro ak, S. Czellar an, S. Dagoret o, E. Dahl-Jensen ao, B. Dalmagne o, M. Dam aj, G. Damgaard ao, G. Darbo ah, E. Daubie ab, A. Daum m, P.D. Dauncey t, M. Davenport i, P. David u, W. Da Silva<sup>u</sup>, C. Defoix<sup>x</sup>, D. Delikaris<sup>i</sup>, B.A. Della Riccia<sup>ac</sup>, S. Delorme<sup>i</sup>, P. Delpierre<sup>x</sup>, N. Demaria ac, A. De Angelis q, M. De Beer ae, H. De Boeck ab, W. De Boer m, C. De Clercq ab, M.D.M. De Fez Laso f, N. De Groot d, C. De La Vaissiere d, B. De Lotto q, A. De Min k, H. Dijkstra<sup>i</sup>, L. Di Ciaccio ad, F. Djama aa, J. Dolbeau x, M. Donszelmann<sup>i</sup>, K. Doroba ap, M. Dracos<sup>i</sup>, J. Drees<sup>v</sup>, M. Dris<sup>aq</sup>, Y. Dufour<sup>x</sup>, L.-O. Eek<sup>ag</sup>, P.A.-M. Eerola<sup>i</sup>, R. Ehret<sup>m</sup>, T. Ekelof ag, G. Ekspong A. Elliot Peisert i, J.-P. Engel aa, D. Fassouliotis aq, T.A. Fearnley h, M. Feindt<sup>i</sup>, M. Fernandez Alonso ak, A. Ferrer<sup>f</sup>, T.A. Filippas aq, A. Firestone am, H. Foeth<sup>i</sup>, E. Fokitis aq, F. Fontanelli ah, K.A.J. Forbes af, B. Franek c, P. Frenkiel x, D.C. Fries m, A.G. Frodesen h, R. Fruhwirth b, F. Fulda-Quenzer o, K. Furnival af, H. Furstenau m, J. Fuster i, G. Galeazzi ai, D. Gamba ac, C. Garcia f, J. Garcia ak, C. Gaspar i, U. Gasparini ai, Ph. Gavillet i, E.N. Gazis <sup>aq</sup>, J.-P. Gerber <sup>aa</sup>, P. Giacomelli <sup>i</sup>, R. Gokieli <sup>ap</sup>, V.M. Golovatyuk <sup>e</sup>, J.J. Gomez Y Cadenas<sup>i</sup>, A. Goobar<sup>n</sup>, G. Gopal<sup>c</sup>, M. Gorski<sup>ap</sup>, V. Gracco<sup>ah</sup>, A. Grant<sup>i</sup>, F. Grard ab, E. Graziani, G. Grosdidier, E. Gross, P. Grosse-Wiesmann, B. Grossette, J. Guy<sup>c</sup>, U. Haedinger<sup>m</sup>, F. Hahn<sup>i</sup>, M. Hahn<sup>m</sup>, S. Haider<sup>d</sup>, Z. Hajduk<sup>ar</sup>, A. Hakansson<sup>g</sup>, A. Hallgren ag, K. Hamacher, G. Hamel De Monchenault ae, W. Haod, F.J. Harris, T. Henkes, J.J. Hernandez f, P. Herquet ab, H. Herr i, T.L. Hessing af, I. Hietanen an, C.O. Higgins af, E. Higon f, H.J. Hilke i, S.D. Hodgson t, T. Hofmokl ap, R. Holmes am, S.-O. Holmgren n, D. Holthuizen d, P.F. Honore x, J.E. Hooper ao, M. Houlden af, J. Hrubec b, P.O. Hulth n, K. Hultqvist n, P. Ioannou J, D. Isenhower J, P.-S. Iversen h, J.N. Jackson af, P. Jalocha ar,

G. Jarlskog<sup>g</sup>, P. Jarry ae, B. Jean-Marie<sup>o</sup>, E.K. Johansson<sup>n</sup>, D. Johnson af, M. Jonker<sup>i</sup>, L. Jonsson <sup>g</sup>, P. Juillot <sup>aa</sup>, G. Kalkanis <sup>j</sup>, G. Kalmus <sup>c</sup>, F. Kapusta <sup>u</sup>, M. Karlsson <sup>i</sup>, E. Karvelas <sup>z</sup>, S. Katsanevas<sup>j</sup>, E.C. Katsoufis <sup>aq</sup>, R. Keranen <sup>an</sup>, J. Kesteman <sup>ab</sup>, B.A. Khomenko <sup>e</sup>, N.N. Khovanski<sup>e</sup>, B. King af, N.J. Kjaer<sup>i</sup>, H. Klein<sup>i</sup>, W. Klempt<sup>i</sup>, A. Klovning<sup>h</sup>, P. Kluit<sup>d</sup>, J.H. Koehne<sup>m</sup>, B. Koene<sup>d</sup>, P. Kokkinias<sup>z</sup>, M. Kopf<sup>m</sup>, K. Korcyl<sup>ar</sup>, A.V. Korytov<sup>e</sup>, V. Kostioukhine y, C. Kourkoumelis j, O. Kouznetsov e, P.H. Kramer v, J. Krolikowski ap, I. Kronkvist g, J. Krstic t, U. Kruener-Marquis v, W. Krupinski ar, K. Kulka ag, K. Kurvinen an, C. Lacasta f, C. Lambropoulos z, J.W. Lamsa am, L. Lanceri q, V. Lapin y, J.-P. Laugier ae, R. Lauhakangas an, G. Leder b, F. Ledroit p, R. Leitner J, Y. Lemoigne ae, J. Lemonne ab, G. Lenzen V, V. Lepeltier A. Letessier-Selvon J.M. Levy aa, E. Lieb D. Liko B. E. Lilethun A. J. Lindgren an, R. Lindner V, A. Lipniacka ap, I. Lippi ai, B. Loerstad B, M. Lokajicek C, J.G. Loken<sup>t</sup>, A. Lopez-Fernandez<sup>o</sup>, M.A. Lopez Aguera<sup>ak</sup>, M. Los<sup>d</sup>, D. Loukas<sup>z</sup>, J.J. Lozano<sup>f</sup>, P. Lutz x, L. Lyons J, G. Maehlum J, J. Maillard x, A. Maltezos z, F. Mandl b, J. Marco ak, M. Margoni ai, J.-C. Marin i, A. Markou z, T. Maron v, S. Marti f, L. Mathis am, F. Matorras ak, C. Matteuzzik, G. Matthiae ad, M. Mazzucato ai, M. Mc Cubbin af, R. Mc Kay am, R. Mc Nulty af, G. Meola ah, C. Meroni k, W.T. Meyer am, M. Michelotto ai, I. Mikulec b, W.A. Mitaroff b, G.V. Mitselmakher e, U. Mjoernmark g, T. Moa n, R. Moeller ao, K. Moenig i, M.R. Monge ah, P. Morettini ah, H. Mueller m, W.J. Murray c, B. Muryn o, G. Myatt t, F. Naraghi u, F.L. Navarria at, P. Negrik, B.S. Nielsen ao, B. Nijihar af, V. Nikolaenko y, P.E.S. Nilsen h, P. Niss<sup>n</sup>, V. Obraztsov<sup>y</sup>, A.G. Olshevski<sup>e</sup>, R. Orava<sup>an</sup>, A. Ostankov<sup>y</sup>, K. Osterberg<sup>an</sup>, A. Ouraou ae, M. Paganoni k, R. Pain U, H. Palka d, Th.D. Papadopoulou aq, L. Pape i, A. Passeri , M. Pegoraro ai, J. Pennanen an, V. Perevozchikov y, M. Pernicka b, A. Perrotta al, A. Petrolini ah, T.E. Pettersen ai, F. Pierre ae, M. Pimenta a, O. Pingot ab, M.E. Poli, G. Polok ar, P. Poropat q, P. Privitera m, A. Pullia k, D. Radojicic t, S. Ragazzi k, P.N. Ratoff as, A.L. Read aj, N.G. Redaelli k, M. Regler<sup>b</sup>, D. Reid <sup>af</sup>, P.B. Renton<sup>t</sup>, L.K. Resvanis<sup>j</sup>, F. Richard<sup>o</sup>, M. Richardson <sup>af</sup>, J. Ridky<sup>e</sup>, G. Rinaudo ac, I. Roditi at, A. Romero ac, I. Roncagliolo ah, P. Ronchese ai, C. Ronnqvist an, E.I. Rosenberg am, S. Rossi , U. Rossi d, E. Rosso , P. Roudeau , T. Rovelli d, W. Ruckstuhl , V. Ruhlmann ae, A. Ruiz ak, K. Rybicki ar, H. Saarikko an, Y. Sacquin ae, G. Sajot p, J. Salt f, J. Sanchez<sup>s</sup>, M. Sannino<sup>ah</sup>, S. Schael<sup>m</sup>, H. Schneider<sup>m</sup>, M.A.E. Schyns<sup>v</sup>, G. Sciolla<sup>ac</sup>, F. Scuri<sup>q</sup>, A.M. Segar<sup>1</sup>, R. Sekulin<sup>c</sup>, M. Sessa<sup>q</sup>, G. Sette<sup>ah</sup>, R. Seufert<sup>m</sup>, R.C. Shellard<sup>w</sup>, I. Siccama<sup>d</sup>, P. Siegrist ae, S. Simonetti ah, F. Simonetto ai, A.N. Sisakian e, T.B. Skaali aj, G. Skjevling aj, G. Smadja ae, l, N. Smirnov y, G.R. Smith c, R. Sosnowski ap, T.S. Spassoff p, E. Spiriti r, S. Squarcia ah, H. Staeck, C. Stanescu, S. Stapnes, G. Stavropoulos, F. Stichelbaut, G. Stavropoulos, G. Stavropoulos, F. Stichelbaut, ab, A. Stocchi<sup>o</sup>, J. Strauss<sup>b</sup>, J. Straver<sup>i</sup>, R. Strub<sup>aa</sup>, M. Szczekowski<sup>ap</sup>, M. Szeptycka<sup>ap</sup>, P. Szymanski ap, T. Tabarelli k, S. Tavernier ab, O. Tchikilev y, G.E. Theodosiou z, A. Tilquin au, J. Timmermans<sup>d</sup>, V.G. Timofeev<sup>e</sup>, L.G. Tkatchev<sup>e</sup>, T. Todorov<sup>aa</sup>, D.Z. Toet<sup>d</sup>, O. Toker<sup>an</sup>, A. Tomaradze y, E. Torassa ac, L. Tortora r, M.T. Trainor t, D. Treille i, U. Trevisan ah, W. Trischuk<sup>i</sup>, G. Tristram<sup>x</sup>, C. Troncon<sup>k</sup>, A. Tsirou<sup>i</sup>, E.N. Tsyganov<sup>e</sup>, M. Turala<sup>ar</sup>, M.-L. Turluer ae, T. Tuuva an, I.A. Tyapkin e, M. Tyndel c, S. Tzamarias i, S. Ueberschaer v, O. Ullaland i, V. Uvarov y, G. Valenti al, E. Vallazza ac, J.A. Valls Ferrer f, C. Vander Velde ab, G.W. Van Apeldoorn d, P. Van Dam d, W.K. Van Doninck ab, J. Varela a, P. Vaz i, G. Vegni k, L. Ventura ai, W. Venus c, F. Verbeure ab, L.S. Vertogradov e, D. Vilanova ae, L. Vitale an, E. Vlasov<sup>y</sup>, S. Vlassopoulos <sup>aq</sup>, A.S. Vodopyanov<sup>e</sup>, M. Vollmer<sup>v</sup>, S. Volponi <sup>al</sup>, G. Voulgaris<sup>j</sup>, M. Voutilainen an, V. Vrba , H. Wahlen , C. Walck , F. Waldner , M. Wayne , A. Wehr , M. Weierstall v, P. Weilhammer i, J. Werner v, A.M. Wetherell i, J.H. Wickens ab, J. Wikne aj, G.R. Wilkinson<sup>t</sup>, W.S.C. Williams<sup>t</sup>, M. Winter aa, D. Wormald aj, G. Wormser<sup>o</sup>, K. Woschnagg ag, N. Yamdagni P. Yepes , A. Zaitsev A. Zalewska , P. Zalewski

# D. Zavrtanik<sup>i</sup>, E. Zevgolatakos<sup>z</sup>, G. Zhang<sup>v</sup>, N.I. Zimin<sup>e</sup>, M. Zito<sup>ae</sup>, R. Zitoun<sup>u</sup>, R. Zuberi<sup>t</sup>, R. Zukanovich Funchal<sup>x</sup>, G. Zumerle<sup>ai</sup> and J. Zuniga<sup>f</sup>

- a LIP, Av. Elias Garcia 14 1e, P-1000 Lisbon Codex, Portugal
- <sup>b</sup> Institut für Hochenergiephysik, Österreichische Akademie der Wissenschaften, Nikolsdorfergasse 18, A-1050 Vienna, Austria
- <sup>c</sup> Rutherford Appleton Laboratory, Chilton, Didcot OX11 0QX, UK
- d NIKHEF-H, Postbus 41882, NL-1009 DB Amsterdam, The Netherlands
- <sup>e</sup> Joint Institute for Nuclear Research, Dubna, Head Post Office, P.O. Box 79, 101 000 Moscow, Russia
- f Instituto de Fisica Corpuscular (IFIC), Centro Mixto Universidad de Valencia-CSIC, and Departamento de Fisica Atomica Molecular y Nuclear, Universitat de Valencia, Avda. Dr. Moliner 50, E-46100 Burjassot (Valencia), Spain
- <sup>g</sup> Department of Physics, University of Lund, Sölvegatan 14, S-22363 Lund, Sweden
- h Department of Physics, University of Bergen, Allégaten 55, N-5007 Bergen, Norway
- i CERN, CH-1211 Geneva 23, Switzerland
- <sup>1</sup> Physics Laboratory, University of Athens, Solonos Street 104, GR-10680 Athens, Greece
- <sup>k</sup> Dipartimento di Fisica, Università di Milano and INFN, Via Celoria 16, I-20133 Milan, Italy
- Université Claude Bernard de Lyon, 43 Boulevard du 11 Novembre 1918, F-69622 Villeurbanne Cedex, France
- m Institut für Experimentelle Kernphysik, Universität Karlsruhe, Pf. 6980, W-7500 Karlsruhe 1, FRG
- <sup>n</sup> Institute of Physics, University of Stockholm, Vanadisvägen 9, S-113 46 Stockholm, Sweden
- º Laboratoire de l'Accélérateur Linéaire, Université de Paris-Sud, Bâtiment 200, F-91405 Orsay, France
- p Institut des Sciences Nucléaires, Université de Grenoble 1, F-38026 Grenoble, France
- <sup>q</sup> Dipartimento di Fisica, Università di Trieste and INFN, Via A. Valerio 2, I-34127 Trieste, Italy and Istituto di Fisica, Università di Udine, I-33100 Udine, Italy
- <sup>t</sup> Istituto Superiore di Sanità, Istituto Nazionale di Fisica Nucleare (INFN), Viale Regina Elena 299, I-00161 Rome, Italy
- <sup>5</sup> Universidad Complutense, Avda. Complutense s/n, E-28040 Madrid, Spain
- <sup>1</sup> Nuclear Physics Laboratory, University of Oxford, Keble Road, Oxford OX1 3RH, UK
- <sup>u</sup> LPNHE, Universités Paris VI et VII, Tour 33 (RdC), 4 place Jussieu, F-75230 Paris Cedex 05, France
- \* Fachbereich Physik, University of Wuppertal, Pf. 100 127, W-5600 Wuppertal 1, FRG
- \*\* Departamento de Fisica, Pontificia Universidade Católica, CP 38071 RJ-22453 Rio de Janeiro, Brazil
- x Laboratoire de Physique Corpusculaire, Collège de France, 11 place M. Berthelot, F-75231 Paris Cedex 5, France
- <sup>y</sup> Institute for High Energy Physics, Serpukhov, P.O. Box 35, 142 284 Protvino (Moscow Region), Russia
- <sup>2</sup> Institute of Nuclear Physics, N.C.S.R. Demokritos, P.O. Box 60228, GR-15310 Athens, Greece
- aa Centre de Rercherche Nucléaire, IN2P3 CNRS/ULP BP 20, F-67037 Strasbourg Cedex, France
- ab Physics Department, Universitaire Instelling Antwerpen, Universiteitsplein 1, B-2610 Wilrijk, Belgium and IIHE, ULB-VUB, Pleinlaan 2, B-1050 Brussels, Belgium and Service de Physique des Particules Elémentaires, Faculté des Sciences, Université de l'Etat Mons, Av. Maistriau 19, B-7000 Mons, Belgium
- ac Dipartimento di Fisica Sperimentale, Università di Torino and INFN, Via P. Giuria 1, I-10125 Turin, Italy
- ad Dipartimento di Fisica, Università di Roma II and INFN, Tor Vergata, I-00173 Rome, Italy
- ae DPhPE, CEN-Saclay, F-91191 Gif-Sur-Yvette Cedex, France
- af Department of Physics, University of Liverpool, P.O. Box 147, Liverpool L69 3BX, UK
- ag Department of Radiation Sciences, University of Uppsala, P.O. Box 535, S-751 21 Uppsala, Sweden
- <sup>ah</sup> Dipartimento di Fisica, Università di Genova and INFN, Via Dodecaneso 33, I-16146 Genoa, Italy
- ai Dipartimento di Fisica, Università di Padova and INFN, Via Marzolo 8, I-35131 Padua, Italy
- <sup>aj</sup> Physics Department, University of Oslo, Blindern, N-1000 Oslo 3, Norway
- ak Facultad de Ciencias, Universidad de Santander, av. de los Castros, E-39005 Santander, Spain
- al Dipartimento di Fisica, Università di Bologna and INFN, Via Irnerio 46, I-40126 Bologna, Italy
- am Ames Laboratory and Department of Physics, Iowa State University, Ames IA 50011, USA
- an Research Institute for High Energy Physics, University of Helsinki, Siltavuorenpenger 20 C, SF-00170 Helsinki 17, Finland
- <sup>ao</sup> Niels Bohr Institute, Blegdamsvej 17, DK-2100 Copenhagen Ø, Denmark
- ap Institute for Nuclear Studies, and University of Warsaw, Ul. Hoża 69, PL-00681 Warsaw, Poland
- aq Physics Department, National Technical University, Zografou Campus, GR-15773 Athens, Greece
- ar High Energy Physics Laboratory, Institute of Nuclear Physics, Ul. Kawiory 26 a, PL-30055 Cracow 30, Poland

- as School of Physics and Materials, University of Lancaster, Lancaster LA1 4YB, UK
- at Centro Brasileiro de Pesquisas, rua Xavier Sigaud 150, RJ-22290 Rio de Janeiro, Brazil
- au Université d'Aix, Marseille II, Case 907, 70, route Léon Lachamp, F-13288 Marseille Cedex 09, France

Received 15 May 1992

Bose-Einstein correlations between pairs of like-sign charged particles produced in  $e^+e^-$  annihilations near the  $Z^0$  peak have been studied using data taken with the DELPHI detector at LEP. An enhancement is found in the production of pairs of identical pions of similar momenta, with respect to a reference sample. Under the hypothesis that the pions are emitted by a spherically symmetrical source with gaussian density, the data indicate a radius of the source of  $r = 0.62 \pm 0.04 (\text{stat.}) \pm 0.20 (\text{syst.})$  fm. The large systematic uncertainty reflects the sensitivity of r to the choice of the reference sample.

#### 1. Introduction

An enhancement in the production of pairs of pions of the same charge and similar momenta produced in high energy collisions was first observed in antiproton annihilations and attributed to Bose-Einstein statistics appropriate to identical pion pairs [1].

Bose-Einstein correlations between pion pairs can be used to study the space-time structure of the hadronization source [2]. This has been done for hadronhadron, heavy ion, muon-hadron and  $e^+e^-$  collisions (see ref. [3] for reviews, and ref. [4] for results of  $e^+e^-$  experiments below the  $Z^0$  energy). Measurements at the LEP  $e^+e^-$  collider have been presented recently [5,6], and disagree in the estimate of the strength of the correlation.

This letter describes an investigation of Bose-Einstein correlations in hadronic decays of the  $Z^0$  at a centre of mass energy of about 91 GeV, using data collected with the DELPHI detector [7] at LEP in 1991.

# 2. Analysis

To study the enhanced probability for emission of two identical bosons it is useful to define a correlation function R:

$$R(p_1, p_2) = \frac{P(p_1, p_2)}{P(p_1)P(p_2)},$$

where  $P(p_1, p_2)$  is the two-particle probability density, subject to Bose-Einstein symmetrization, and  $P(p_i)$ 

is the corresponding single particle quantity for a particle with four-momentum  $p_i$ . In practice,  $P(p_1)P(p_2)$  is often replaced by a reference two-particle distribution  $P_0(p_1, p_2)$ , which, ideally, resembles  $P(p_1, p_2)$  in all respects, apart from the lack of Bose-Einstein symmetrization.

If f(x) is the space-time distribution of the source,  $R(p_1, p_2)$  takes the form

$$R(p_1, p_2) = 1 + |G[f(x)]|^2,$$

where  $G[f(x)] = \int f(x) \exp[-i(p_1 - p_2) \cdot x] dx$  is the Fourier transform of f(x). Thus by studying the correlations between the momenta of pion pairs one can determine the distribution of the points of origin of the pions. The effect can be described in the variable Q, defined by  $Q^2 = M^2(\pi\pi) - 4m_\pi^2$ , where M is the invariant mass of the two pions.

The correlation function is often parametrized by the function

$$R(Q) = 1 + \lambda \exp(-r^2 Q^2), \qquad (1)$$

where the parameter r gives the source size and  $\lambda$  measures the strength of the correlation between the pions, being 0 for a completely coherent source and 1 for a completely incoherent one.

An expression slightly different from (1) is often used in the literature to analyze the experimental data:

$$R(Q) = N(1 + \delta \cdot Q)[1 + \lambda \exp(-r^2 Q^2)], \qquad (2)$$

where the factor  $(1 + \delta \cdot Q)$  is introduced to take into account possible long-range momentum correlations in the form of a slow rise, and N is a normalization factor.

The definition of an appropriate reference sample from which  $P_0(p_1, p_2)$  can be obtained is the major problem of this kind of studies. In order to estimate systematic errors in the evaluation of the correlation function, two different reference samples have been used in the present study:

- (i) Pairs of oppositely charged particles have been taken.
- (ii) An artificial sample of "mixed" particles has been obtained by dividing the event into two halves by a plane perpendicular to the thrust axis. The charged particles from one half were then combined with those from the other, reflecting through the origin the momentum of one particle in the pair.

This method requires a clear two-jet topology, and thus it was applied only to events with a thrust value T > 0.95.

# 3. Experimental procedure and event selection

The sample of events used in the analysis was collected by the DELPHI detector at the LEP e<sup>+</sup>e<sup>-</sup> collider during 1991.

A description of the apparatus can be found in ref. [7]. Features of the apparatus relevant for the analysis of multihadronic final states (with emphasis on the detection of charged particles) are outlined in ref. [8]. The present analysis relies on the information provided by the central tracking detectors: the Micro Vertex Detector (VD), the Inner Detector (ID), the Time Projection Chamber (TPC), and the Outer Detector (OD).

The central tracking system of DELPHI covers the region between 25° and 155° in polar angle  $\theta$ , with reconstruction efficiency near to 1. The average momentum resolution for the charged particles in hadronic final states is in the range  $\Delta p/p \simeq (0.001-0.01)p$  (p in GeV/c), depending on which detectors are included in the track fit.

Only charged particles fulfilling the following criteria were used in this analysis: (a) impact parameter at the primary vertex below 1 cm in radius from the beam axis and below 5 cm along the beam axis; (b) momentum, p, larger than 0.1 GeV/c; (c) measured track length in the TPC above 50 cm; (d) polar angle,  $\theta$ , between 25° and 155°. All these particles were assumed to be pions.

Hadronic events were then selected by requiring that  $(\alpha)$  each of the two hemispheres  $\cos \theta < 0$  and  $\cos \theta > 0$  contained a total energy of the charged particles larger than 3 GeV;  $(\beta)$  the total energy of the charged particles seen in both hemispheres together exceeded 15 GeV;  $(\gamma)$  there were at least five charged particles with momenta above 0.2 GeV/c;  $(\delta)$  the polar angle  $\theta$  of the sphericity axis was in the range  $40^{\circ} < \theta < 140^{\circ}$  (this selection ensures that the retained events are well contained inside the TPC).

A total of 75 576 events satisfying these selections were used in the present analysis. Events due to beamgas scattering and to  $\gamma\gamma$  interactions have been estimated to be less than 0.1% of the sample; background from  $\tau^+\tau^-$  events was calculated to be less than 0.2%.

Only events in which the thrust value was larger than 0.95 were used in the part of this analysis based on a "mixed" reference sample. The 34 984 events which passed this selection have a clear back-to-back two-jet topology, which ensures the correct functioning of the mixing technique.

Particles were paired only if each had a momentum below 5 GeV/c, to avoid the limits of phase space where dynamical correlations are strong. Each particle was required to have a transverse momentum with respect to the beam axis above 250 MeV/c, in order to exclude tracks curling inside the magnetic field, that was parallel to the beam axis. In addition, tracks were required to give a signal in the VD.

To exclude partially overlapping track pairs with potential problems in reconstruction, pairs were rejected if their opening angle was smaller than 2°. The cut Q > 60 MeV/c was imposed in addition, to reduce possible residual contaminations from photon conversions not correctly reproduced in the simulation, and the influence of correlated pions from  $\eta'$  decays.

The influence of detector effects and selections were studied by means of the detailed detector simulation Monte Carlo program DELSIM [9]. A sample of 75 000 events was generated using the JETSET 7.2 Parton Shower (PS) [10] Monte Carlo with parameters tuned as in ref. [11] (without including any Bose-Einstein symmetrization), followed through the simulation of the detector, and processed through the same reconstruction and analysis chain as the real data.

### 4. Results

Fig. 1 shows the distribution as a function of Q of the numbers of like and unlike pion pairs found. In the unlike pairs, the presence of the pions coming from the decays of  $K_0^0$  and  $\rho^0$  is evident.

The ratio  $R_{+-}(Q) = N_{\pm\pm}(Q)/N_{+-}(Q)$ , where  $N_{\pm\pm}$  and  $N_{+-}$  are the number of like- and unlike-charged pairs, is shown in fig. 2, together with the Monte Carlo distribution in which the Bose-Einstein effect was not simulated. The enhancement due to Bose-Einstein correlations is clearly visible in the region Q < 0.3 GeV/c. The dips near Q = 0.4 GeV/c and Q = 0.7 GeV/c in both data and simulation are caused by contributions to the denominator by  $K_S^0$  and  $\rho^0$  decays.

In principle the bias due to residual correlations in the reference sample can be removed by dividing the ratio obtained from the data by the equivalent ratio from the simulation. This normalized ratio for the unlike-charged reference sample is plotted in fig. 3a, with the fit of form (2) superimposed. The results of the fit are  $r = 0.83 \pm 0.03$  fm,  $\lambda = 0.31 \pm 0.02$  [ $\chi^2 = 65/73$  degrees of freedom #1, correlation coefficient  $C(r\lambda) = 0.19$ ]. Quantitative results from this correction procedure require a satisfactory model of non-Bose-Einstein correlations in the simulation. In order to get an idea of the possible systematic error induced by bad modelling, the same analysis was done with the "mixed" reference sample described above.

First it was verified that:

- (a) The procedure using unlike-sign pairs as a reference gives completely compatible results in the full event sample as in the subsample of two-jet events with thrust, T, above 0.95.
  - (b) The results using unlike-sign pairs as reference,
- #1 The region from Q = 0.4 GeV/c to Q = 0.8 GeV/c (corresponding to  $K^0$  and  $\rho^0$ ), where the discrepancies between data and simulation are mainly concentrated, was removed from the fit.

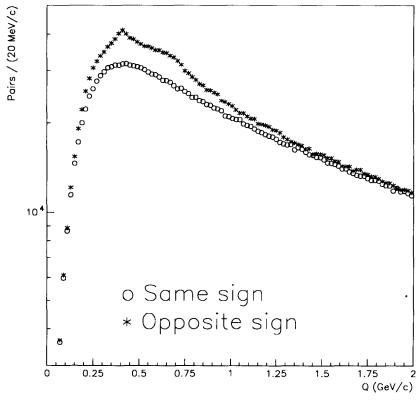


Fig. 1. Pairs of like-sign (circles) and unlike-sign (asterisks) tracks, as a function of the four-momentum difference Q.

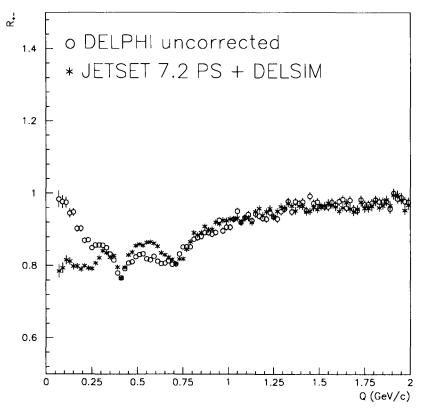


Fig. 2. Ratio  $R_{+-}$  between like- and unlike-sign pairs, for data (circles) and Monte Carlo (asterisks), as a function of the four-momentum difference Q.

in the subsample of two-jet events defined as in (a) were not affected by the requirement that both particles in like and unlike pairs were in the same hemisphere relative to the thrust axis.

Then the "mixing" procedure was used in the subsample of two-jet events, with the result shown in fig. 3b. The fit to form (2) gives  $r = 0.47 \pm 0.03$  fm,  $\lambda = 0.24 \pm 0.02$  [ $\chi^2 = 98/93$  DF,  $C(r\lambda) = 0.59$ ]. The results of the same technique using a stronger two-jet selection cut (thrust T > 0.97), or by requiring the acollinearity between the axes of the two jets \*2 to be smaller than 3°, were consistent.

Two cuts described in section 3 could in principle bias the effect measured, and the stability of the results was checked against dependence on these cuts:

(1) the cut on the opening angle of the pairs (2°)

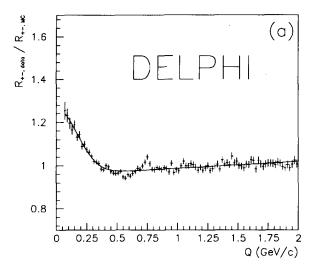
was varied between 1° and 5°;

(2) the cut on the maximum impact parameter to the primary vertex in the plane perpendicular to the beam (1 cm) was varied between 0.5 cm and 2 cm; without significant changes in r or  $\lambda$ .

Corrections are often made for two causes that could attenuate the effect of Bose-Einstein correlations seen in fig. 3:

(a) Particle identification was not used in this analysis, where all particles were assumed to be pions. The Bose-Einstein effect is thus attenuated by the presence of pairs of particles in which one is not a pion. Particle misidentification can be taken into account by subtracting from both the real density and the reference density distributions the fraction of pairs in which at least one particle is not a pion, as obtained from simulation. This fraction is found to be about 27% in average, smoothly growing from 15% at Q = 0.06 GeV/c to 30% at Q = 1 GeV/c, and then reaching a

<sup>#2</sup> The jet axis was defined by the sum of the momenta of the charged tracks.



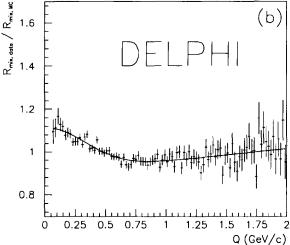


Fig. 3. Ratios (a)  $R_{+-,data}/R_{+-,MC}$  and (b)  $R_{mix,data}/R_{mix,MC}$  (see text) as a function of Q. The best fit to (2) is superimposed as a solid line.

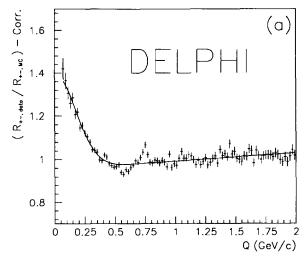
#### plateau.

(b) The final state Coulomb interaction modifies the two-pion relative momentum distribution in a different way for like  $(\ell)$  and unlike (u) pairs. The Coulomb effect is usually parametrized in the literature by the Gamow factors [12]

$$W_{\ell}(\eta) = \frac{\exp(2\pi\eta) - 1}{2\pi\eta},$$

$$W_{\rm u}(\eta) = \frac{1 - \exp(-2\pi\eta)}{2\pi\eta},\,$$

where  $\eta = \alpha m_{\pi}/Q$ . Data have been corrected for this



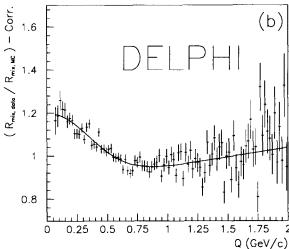


Fig. 4. Same as fig. 3, after corrections for Coulomb effects and non- $\pi\pi$  pairs.

final state interaction by weighting each like (unlike) pair with  $W_{\ell}$  ( $W_{\rm u}$ ). Recent calculations [13] suggest that the Gamow factor overestimates the size of the final state Coulomb interaction; however, it was decided not to change this correction in order to retain comparability with other results.

Figs. 4a and 4b show the same distributions as fig. 3, after corrections for Coulomb effects and non- $\pi\pi$  pairs. The results of the fits in figs. 4a and 4b, in which form (2) is used #3, are  $r = 0.82 \pm 0.03$  fm,

<sup>\*3</sup> The region from  $Q=0.4~{\rm GeV}/c$  to  $Q=0.8~{\rm GeV}/c$  was removed from the fit to fig. 4a.

Table 1 Results of the fit to the data without (a) and with (b) Coulomb and non- $\pi\pi$  corrections.

	r (fm)	λ	Reference sample
(a)		$0.31 \pm 0.02$ $0.24 \pm 0.02$	+- mixed
(b)		$0.45 \pm 0.02$ $0.35 \pm 0.04$	+- mixed

 $\lambda = 0.45 \pm 0.02 \, [\chi^2 = 89/73 \, \text{DF}, \, C(r\lambda) = 0.38] \text{ and } r = 0.42 \pm 0.04 \, \text{fm}, \, \lambda = 0.35 \pm 0.04 \, [\chi^2 = 155/93 \, \text{DF}, \, C(r\lambda) = 0.55], \, \text{respectively.}$ 

The effect of the Coulomb correction is to increase  $\lambda$  by about 20% when the unlike-sign reference sample is used and by about 10% when the mixed reference sample is used. The radius r is only slightly affected by the correction.

The superimposed curves show the results of the fit to these distributions of the expression (2). The results of the fit are presented in table 1 for the two reference samples, both before (a) and after (b) corrections. The uncertainty resulting from including or removing from the fit the  $K_S^0$  and  $\rho^0$  regions for  $R_{+-}$  is within the statistical error.

The results from the two different reference samples are inconsistent, as already observed in ref. [6]. This is interpreted as a consequence of the presence of correlations that the simulation fails to model precisely. Many different causes can contribute to this:

- The presence of resonances not correctly parametrized in the simulation \*\*4.
- A particle from a secondary source, such as a long lived hadron decay, may not contribute to the observed Bose-Einstein correlation. The data have not been corrected for this effect.
- Final state strong interactions are not taken into account. Calculations based on a simplified model [15] suggest anyway that the strong final state interactions in multipion production largely cancel.

The results obtained from the corrected distributions (including Coulomb corrections) using the two reference samples have been averaged and the systematic uncertainty from the choice of the reference sample has been taken to be one half of the difference between the two separate results. This gives

$$r = 0.62 \pm 0.04$$
(stat.)  $\pm 0.20$ (syst.) fm, (3)

$$\lambda = 0.40 \pm 0.03 \text{(stat.)} \pm 0.05 \text{(syst.)}.$$
 (4)

# 5. Conclusions

Bose–Einstein correlations between like-sign pions produced in the decay of the  $Z^0$  have been studied with the DELPHI detector at LEP, using a sample of about 76 000 selected hadronic events. The results show a Bose–Einstein enhancement which can be parametrized by the expression  $R(Q) = 1 + \lambda \exp(-r^2Q^2)$ , where  $\lambda = 0.40 \pm 0.03 (\text{stat.}) \pm 0.05 (\text{syst.})$  and  $r = 0.62 \pm 0.04 (\text{stat.}) \pm 0.20 (\text{syst.})$  fm. The large systematic errors come mainly from an inconsistency between the results obtained with two different reference samples.

The full event sample and a subsample of two-jet events display the same effect when using pairs of opposite-sign particles as a reference. This supports the conclusion [16] that the enhancement does not depend on the event topology.

The DELPHI results are comparable with those obtained at lower energy e<sup>+</sup>e<sup>-</sup> experiments [4]. The measurement of the radius of the interaction region agrees with the recent measurements from the OPAL [5] and ALEPH [6] experiments at LEP. The strength of the effect measured is somehow lower than that published by ALEPH, and considerably lower than that published by OPAL.

#### Acknowledgement

We are greatly indebted to our technical staffs and collaborators and funding agencies for their support in building the DELPHI detector and to the many members of the CERN-SL division for the excellent performance of the LEP machine. We thank A. Giovannini, E. Menichetti and T. Sjöstrand for useful discussions.

<sup>#4</sup> In particular, the η' decay chain η' → ηπ+π-, η → π+π-π<sup>0</sup> affects the same region of small relative momenta as the Bose-Einstein effect [14], and was a priori indicated as a possible source of major systematics. By using kinematic methods in order to reject these contaminating pairs, it was concluded that the η' in the data sample does not influence the correlation function significantly.

#### References

- [1] G. Goldhaber et al., Phys. Rev. 120 (1960) 300.
- [2] G.I. Kopylov and M.I. Podgoretskii, Sov. J. Nucl. Phys. 19 (1974) 215;
  - G.I. Kopylov, Phys. Lett. B 50 (1974) 472;
  - G. Cocconi, Phys. Lett. B 49 (1974) 459;
  - M. Deutschmann et al., Nucl. Phys. B 204 (1982) 333; A. Giovannini and G. Veneziano, Nucl. Phys. B 130 (1977) 61;
  - M.G. Bowler, Z. Phys. C 29 (1985) 617.
- [3] B. Lörstad, Intern. J. Mod. Phys. A 4 (1989) 2861;
  W.A. Zajc, in: Hadronic multiparticle production, ed.
  P. Carruthers (World Scientific, Singapore, 1988) p. 235.
- [4] TPC-PEP4 Collab., H. Aihara et al., Phys. Rev. D 31 (1985) 996;
  - CLEO Collab., P. Avery et al., Phys. Rev. D 32 (1985) 2294;
  - Mark II Collab., I. Juricic et al., Phys. Rev. D 39 (1989) 1;
  - TASSO Collab., M. Althoff et al., Z. Phys. C 30 (1986) 355;
  - R.C. Walker (AMY Collab.), preprint UR-1176 (1990).
- [5] OPAL Collab., P.D. Acton et al., Phys. Lett. B 267 (1991) 143.

- [6] ALEPH Collab., D. Decamp et al., preprint CERN-PPE 91/183.
- [7] DELPHI Collab., P. Aarnio et al., Nucl. Instrum. Methods A 303 (1991) 233.
- [8] DELPHI Collab., P. Aarnio et al., Phys. Lett. B 240 (1990) 271.
- [9] DELSIM User Manual, DELPHI 87-96 PROG-99 (Geneva, July 1989);
   DELSIM Reference Manual, DELPHI 87-98 PROG-100 (Geneva, July 1989).
- [10] T. Sjöstrand, Comput. Phys. Commun. 27 (1982) 243;28 (1983) 229;
  - T. Sjöstrand and M. Bengtsson, Comput. Phys. Commun. 43 (1987) 367.
- [11] DELPHI Collab., Comparison of data with QCD models, contributed paper to the LP-EPS Conf. (Geneva, August 1991).
- [12] M. Gyulassy, S.K. Kaufmann and L.W. Wilson, Phys. Rev. C 20 (1979) 2267.
- [13] M.G. Bowler, preprint OUNP-91-23 (1991).
- [14] K. Kulka and B. Lörstad, Nucl. Instrum. Methods A 295 (1990) 443.
- [15] M.G. Bowler, Z. Phys. C 39 (1988) 81.
- [16] AFS Collab., T. Åkesson et al., Z. Phys. C 36 (1987) 517;
  - TASSO Collab., M. Althoff et al., Z. Phys. C 30 (1986) 355.